FACILITY AND CAMPUS MAP

Carolinas Medical Center



Building Entrances	_
Shuttle Service Stop	
Emergency	+
Children's Emergency	\\\\\\\\\\\\\\\\\\\\\\\\\\\\\\\\\\\\\\
Helipad	
Highway	277
Parking	PPPPP
Traffic Light	8

1 CAROLINAS MEDICAL CENTER Children's Emergency Emergency

- 2) MATERNITY CENTER
- Chick-Fil-A Chick-
- 4) MOREHEAD MEDICAL PLAZA

CMC Specialty Surgery Center
Starbucks

5) LEVINE CANCER INSTITUTE I

Caribou Coffee 🏂

Just Salad 🕡

- 6) LEVINE CANCER INSTITUTE II
- 7) LEVINE CANCER INSTITUTE III
- 8 MEDICAL EDUCATION BUILDING/ WAKE FOREST SCHOOL OF MEDICINE
- 9) URGENT CARE CENTER CITY
- 10) CAROLINAS REHABILITATION

Adaptive Sports & Adventures Program

Aquatic Therapy

Assistive Technology Center

Center for Independent Living

Rehab Gym

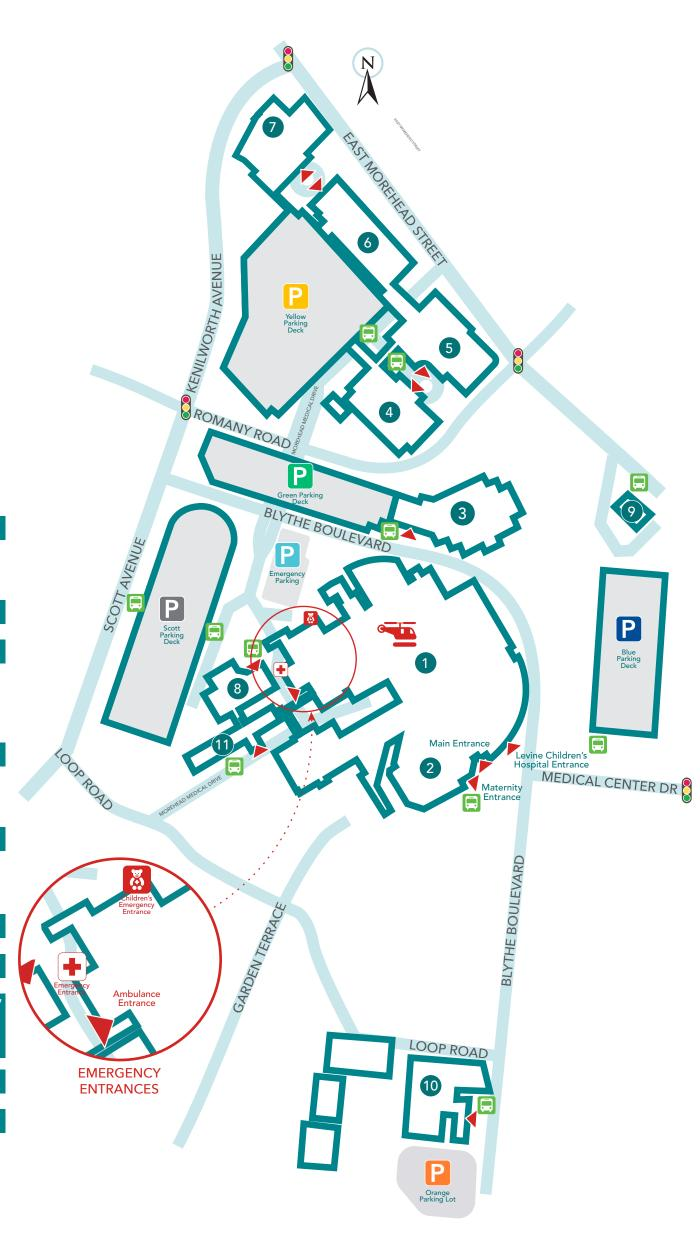
Wheelchair Seating Clinic

11) ANNEX BUILDING

LiveWell Care

Teammate Health

Teammate ID Badges



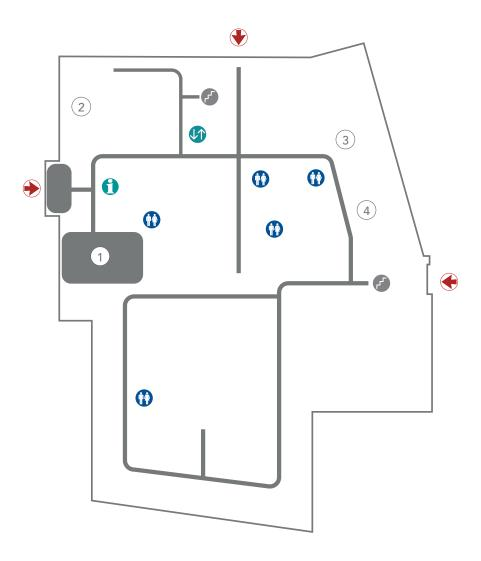


Levine Cancer III

PROTON & ADVANCED RADIATION CENTER

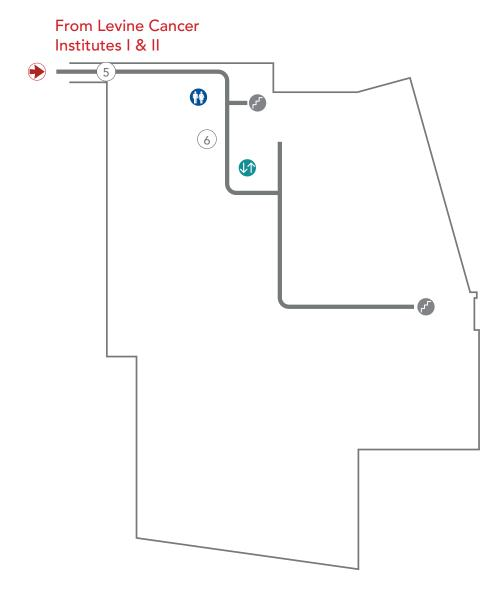
LeVEL 1 Lobby 1 Conference Room 2 Gamma Knife 3 CT Scan 4

LEVEL 1



Skybridge to Levine Cancer Institutes I & II 5 Staff Lounge 6

LEVEL 2



MAP KEY	
Building Entrances	
Elevators	(
Information	0
Restrooms	①
Stairs	