

"Our Comprehensive Cancer Center continues to make tremendous strides in cancer research that will benefit our patients through precision medicine, collaborative research, clinical trials, and new discoveries."





COMPREHENSIVE CANCER CENTER

AT WAKE FOREST BAPTIST MEDICAL CENTER

The Wake Forest Baptist Comprehensive Cancer Center is among a distinguished group of cancer centers acknowledged as the nation's leaders in the fight against cancer. Established in the early 1960s, our Center became a National Cancer Institute (NCI)-designated cancer center in 1974. Demonstrating its continued commitment to excellence, the Center received the additional NCI designation as a "Comprehensive" Cancer Center in 1990. It is currently recognized as one of only 49 comprehensive cancer centers in the nation.

Our mission is to reduce cancer incidence, morbidity, and mortality in the catchment area, nationally, and internationally through cutting-edge research and treatments, education and outreach, and multi-disciplinary training. Our catchment area, which is predominantly rural, includes the Piedmont and southern Appalachian region, an area of 58 contiguous counties in North Carolina, Virginia, West Virginia and Tennessee.

The region we serve has significant health disparity issues as compared to national averages for cancer incidence and mortality. To target these issues, we conduct cutting-edge basic, clinical, and population research on the prevention, detection and treatment of cancer, translating this knowledge into strategies to improve patient outcomes and reduce the incidence of cancer. Our Cancer Center established an Office of Cancer Health Equity in 2014 that is focused on conducting culturally relevant navigation and ongoing community outreach and engagement opportunities, as well as providing education and resources to patients throughout our catchment area.

Recognized in the region for both our advanced technology and our nationally and internationally renowned experts, the Comprehensive Cancer Center is comprised of 141 faculty members from 35 departments who conduct diverse and translational research across the Center's four programs: Cancer Prevention and Control, Tumor Progression and Recurrence, Cancer Biology and Biochemistry, and Clinical Research. We also provides specialized treatment through 13 disease-oriented and thematic teams: brain (neuro-oncology), breast, cancer survivorship and control, gastrointestinal, gynecological, head and neck, hematologic malignancies, lung, melanoma, pediatric oncology, phase I and precision oncology and sarcoma.

We are committed to building interdepartmental and transdisciplinary research teams, continuing to excel in research excellence while serving as the main tertiary referral Center for the catchment area. Strong collaborations have been established with other Wake Forest entities, such as the Clinical and Translational Science Institute, the Center for Precision Medicine, the Sticht Center for Healthy Aging and Alzheimer's Prevention, the Institute for Regenerative Medicine, the Maya Angelou Center for Health Equity, and the Virginia Tech-Wake Forest University School of Biomedical Engineering and Science. Collaborations among research faculty conducting laboratory science and clinical researchers ensure that our patients are offered novel therapies and fast access to advanced cancer care.

With more than 200 clinical trials offered to patients each year, the Center provides more cancer-related clinical trials than any other hospital in western North Carolina. These trials are of vital importance to our catchment area, providing the opportunity for patients to have access to some of the newest therapies, prevention techniques, and survivorship strategies. Patients receive treatment in our state-of-the-art facility, an 11-story cancer hospital that houses all inpatient and outpatient clinical services, an oncology intensive care unit, an outpatient pharmacy, imaging, cancer patient support services and more. Having all services related to a patient's cancer journey in one building provides an exceptional environment for patients, family members and caregivers.

CANCER REGISTRY

The Cancer Registry works with physicians, administration, researchers and health care planners to provide support for cancer program development, ensure compliance with reporting standards and serve as a valuable resource for cancer information with the ultimate goal of preventing and controlling cancer.

The Cancer Registry functions in accordance with guidelines set by the American College of Surgeons (ACoS). It plays an important role in ensuring that the cancer program is accredited by the Commission on Cancer and that the Breast Care Center is accredited by the National Accreditation Program for Breast Centers.

The Cancer Registry manages and analyzes clinical cancer information for the purpose of education, research, and outcome measurement. The primary functions of the Cancer Registry are to collect relevant data, conduct lifetime follow-up, and disseminate cancer information. The Registry also participates in hospital-based, state, and national studies, and research.

The Cancer Registry collects all malignant neoplasms and benign brain and central nervous system neoplasms. The Registry also collects selected benign neoplasms and metastatic squamous cell and basal cell carcinoma of the skin approved by the Cancer Committee. The cancer data set includes patient demographics, cancer identification, extent of disease (stage), prognostic indicators, treatment, recurrence, and outcome information. The Cancer Registry collects the cancer data if patients are seen at the following locations:

- » Wake Forest Baptist Medical Center (main campus)
- » Provider-based clinics (Lexington, Elkin, and Mount Airy)
- » Lexington Medical Center
- » Statesville practice
- » Medical Plaza-Clemmons
- » Davie Medical Center
- » Wilkes Medical Center

In 2016, the Cancer Registry began participation in the American College of Surgeons' Rapid Quality Reporting System (RQRS). RQRS is a reporting and quality improvement tool which provides real clinical time assessment of hospital level adherence to quality of cancer care measures. The American College of Surgeons requires only the submission of breast, colon and rectal cancer cases. Submission of all sites will be required by 2020.

The Cancer Registry manages and analyzes clinical cancer information for the purpose of education, research, and outcome measurement.

Lifelong follow-up is performed annually on patients in the Registry. Follow-up directly benefits patients and physicians by reminding them of the need for medical checkups. Continued surveillance ensures early detection of possible recurrence or a new cancer primary site. Outcome data provides survival information reflecting the effectiveness of treatment modalities. The Cancer Registry fulfills requests for cancer data from staff physicians, allied health professionals, outside institutions, and requests for follow-up information from other cancer registries. All data requests are handled with the utmost care for the patient's confidentiality.

The Cancer Registry maintains data management and regulatory reporting on cancer statistics for various health care agencies. As required by law, cancer cases are reported to the North Carolina Central Cancer Registry (NC-CCR). The data submitted is shared with the North American Association of Central Cancer Registries (NAACCR) and the U.S. Centers for Disease Control and Prevention's National Program of Cancer Registries (CDC-NPCR). In addition, newly diagnosed cancer cases are submitted to the Commission on Cancer's National Cancer Data Base (NCDB). The NCDB is a comparative database for ongoing assessment of cancer patient care and is a joint project of the American College of Surgeons and the American Cancer Society.

The Association of North Carolina Cancer Registrars helps cancer registrars in the state maintain their continuing education hours by providing up-to-date educational workshops. The National Cancer Registrars Association serves as the premier education, credentialing and advocacy resource for cancer data professionals.



CANCER COMMITTEE

The Cancer Committee is one of the major components of being an approved cancer program of the American College of Surgeons (ACoS). The Committee is responsible for planning, initiating, stimulating and assessing all cancer-related activities. The Committee must be a multidisciplinary, standing committee that meets at least quarterly.

ACTIVITIES

- » Clinical and programmatic goals are established, implemented and monitored each year.
- » The Cancer Program Annual Report is compiled and published as an educational activity of the committee. Published journal articles and abstracts are included.
- » Quality management activities and improvements are planned, reviewed and implemented each year.
- » Studies that measure quality and outcomes are completed so that patients receive care that is comparable to national standards.
- » A patient navigation process, driven by a community needs assessment, is established to address health care disparities and barriers to care for patients.
- » A process to disseminate a treatment summary and follow-up plan to patients who have completed cancer treatment is developed, implemented and monitored.
- » Benchmark reports from the ACoS' National Cancer Data Base are evaluated to improve the quality of care.
- » A process to integrate psychosocial distress screening is monitored each year.
- » The effectiveness of community outreach activities is monitored each year.

- » The percentage of patients accrued to cancer-related clinical trials is monitored each year.
- » The AJCC TNM staging by the managing physician is monitored.
- » Cancer conferences are reviewed and monitored for frequency, multidisciplinary attendance, total case presentation and prospective case presentation.
- » The College of American Pathology's scientifically validated data elements outlined on the surgical case summary checklist of the CAP publication, Reporting on Cancer Specimens, are reviewed and monitored.
- » Nursing competency is evaluated annually as well as the rate of OCNs to RNs.
- » The Cancer Registry data and activities are evaluated and monitored for casefinding, accuracy of data collection, abstracting timeliness, quality, follow-up and data reporting.
- » A subcommittee monitors the activities of the Breast Care Center.
- » ACoS' standards are established, implemented, monitored, evaluated, achieved and documented to ensure CoC and NAPBC accreditation.

CANCER COMMITTEE MEMBERS

Edward Levine, MD, Chair \ Surgical Oncology

Wendy Cox \ Operational Coordinator, Cancer Center, Nursing Administration

Karen Craver, MT, MHA \ Associate Director, Clinical Operations and Nursing

Kathy Flowers, MBA, BSN, RN, NE-BC \ Clinic Manager, Radiation Oncology

Kathryn Greven, MD \ Radiation Oncology

Zachary Hartsell, MHA, PA-C \ Administrative Director of Anesthesiology and Pain Service Line

Sally Hauser, MSN, ANP-BC \ Breast Care Center

Adrienne Hill, DO \ Physical Medicine Rehabilitation

Marissa Howard-McNatt, MD \ Surgical Oncology/ Breast Care Center/Cancer Liaison Physician

Inez Inman, BS, RHIT, CTR \ Cancer Registry

Carrie Klamut \ American Cancer Society

Nadja Lesko, MD \ Diagnostic Radiology

Richard McQuellon, PhD \ Cancer Patient Support Program

Judith Messura, DMD \ Dentistry

Reggie Munden, MD, DMD, MBA \ Interim VPCancer Services

Stacey S. O'Neill, MD, PhD \ Pathology

Amy Pace, MSW \ Care Coordination

William Jeff Petty, MD \ Hematology and Oncology

Susan Poindexter, BSN, RN \ Nursing Education Coordinator, Hematology and Oncology

Brandy Strickland Synder, PharmD \ Pharmacy, Oncology Service Line

Rebecca Rankin\Director of Administration, Comprehensive Cancer Center

Carolyn Scott, DNP, MBA, RN, NEA-BC \ Chief Nursing Officer, Comprehensive Cancer Center

Anna Villa, MS, CGC \ Genetic Counselor

Wendy Watson, RD, CSO, LDN \ Nutritionist

CANCER REGISTRY STAFF

Inez Inman, BS, RHIT, CTR \ Manager

Janice Boggs, RHIT, CTR \ Oncology Data Analyst

Jenean Burris, RHIT, CTR \ Oncology Data Analyst

Cindy McAlpin, BA, CTR \ Oncology Data Analyst

Tammie Miller, RRT, CTR \ Oncology Data Analyst

**Pamela Childress-Obenauf, BA, CTR ** Oncology Data Analyst

Kimberly Ortiz, BS, CTR \ Oncology Data Analyst

Shawnetta Peebles, RHIT, CTR \ Oncology Data Analyst

Michael Serwint, MD, CTR \ Oncology Data Analyst

Querube Storti, RRT, CTR \ Oncology Data Analyst

Terri Swan, CTR \ Oncology Data Analyst





The BMT Program is a multidisciplinary team that includes physicians, advanced practice providers, pharmacists, nurse coordinators, financial coordinators, a psychologist, social workers, nurses, a dietitian, physical therapists, the stem cell processing team, the apheresis team and HLA tissue-typing specialists.

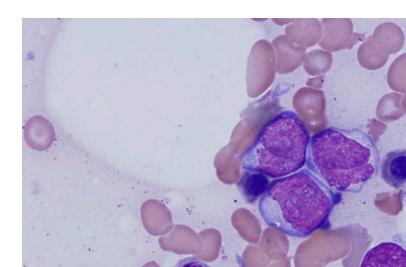
BLOOD AND MARROW TRANSPLANT PROGRAM

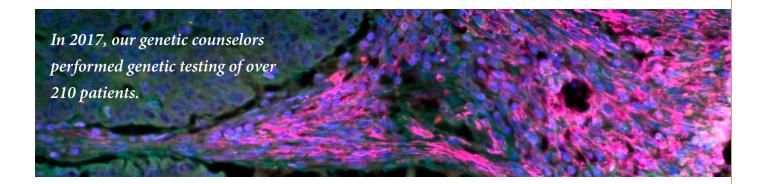
The Blood and Marrow Transplant Program has transplanted more than 2,200 patients since the first transplant was performed in May 1990 and serves patients from the Piedmont region and surrounding states. In 2017, 105 patients with a spectrum of hematologic malignancies and diseases of the bone marrow received transplants including autologous or allogeneic transplants. Patients also received cellular therapy interventions including donor lymphocyte infusions to counter relapsed disease and stem cell re-infusions to treat graft rejection. There has been tremendous growth in the BMT Program by offering transplants to patients who in the past would not be able to proceed to transplant due to age or lack of a matched HLA donor. The oldest patient transplanted in 2017 was 78 years old, and this transplant was accomplished through a partnership between the BMT Program and Physical Medicine and Rehabilitation Services before the actual surgery to identify the post-transplant needs for patients older than 65 years old. Patients who do not have a matched HLA donor now may be able to proceed with transplant if a haplo-identical related donor is available. Autologous transplants provided in the Outpatient Transplant Program expanded beyond myeloma to include patients with lymphoma. This would not have been possible without the partnership from nursing, pharmacy and BMT nurse coordinators. Data shows that providing transplants in the outpatient setting improves quality of the experience and decreases the overall financial burden of care.

The BMT Program is a multidisciplinary team that includes physicians, advanced practice providers, pharmacists, nurse coordinators, financial coordinators, a psychologist, social workers, nurses, a dietitian, physical therapists, the stem cell processing team, the apheresis team, and HLA tissue-typing specialists. The BMT physicians work with collaborators throughout the institution to provide

clinical trials to optimize transplant outcomes through post-transplant therapies to suppress disease recurrence, develop novel therapeutics fore relapsed and refractory hematologic malignancies, expand protocols to treat graft versus host disease (GVHD), create protocols to measure treatment toxicities, and develop interventions to mitigate the toxic effects of chemotherapy. The BMT pharmacists were recognized by American Society Hospital Pharmacists with a Best Practice Award for excellence and innovation for their work in the Outpatient Transplant Program.

The BMT Program is accredited by the Foundation of Accreditation of Cellular Therapy and maintains a quality management plan that monitors and measures all aspects of bone and marrow transplant. The BMT Program performance and quality metrics have allowed the BMT Program to be included in excellence networks with many of the larger insurer groups. The quality initiatives include building and maintaining community partnerships throughout the institution and state, following BMT survivor health concerns, identifying outcome predictors to assess fitness for transplant in patients older than 65 years old, and increasing patient satisfaction and medication adherence through enhanced education before transplant, during transplant and before discharge.





BREAST CARE CENTER

The multimodality Breast Care Center celebrated its 17th anniversary in January 2017. In 2017, 370 patients were seen with breast cancer in the Breast Care Center. This represents a continued increase in our Center's volumes. The Center's goal is to provide state-of-the-art care for the full spectrum of breast diseases in a patient-focused environment. All new cases are reviewed by our multimodality team along with mammographers, genetic counselors, a radiation oncologist and another oncologist prior to being seen in clinic. Typically, patients are seen by a multidisciplinary group consisting of surgeons, a radiation oncologist, a plastic surgeon, nurse practitioners, a genetic counselor and a medical oncologist, if necessary. For example, our genetic counselors, Anna Villa and Thuy Vu, performed genetic testing in over 210 patients in the Breast Care Center.

Our Breast Care Center surgery team includes two breast surgery trained specialists: Dr. Marissa Howard-McNatt, director of the Center, and Dr. Akiko Chiba, who completed her breast surgery fellowship at the Mayo Clinic. Dr. Edward Levine, the division head and a surgical oncologist, also sees breast cancer patients. Our Medical Oncology team is represented by Dr. Alexandra Thomas, who is the leader of Breast Hematology Oncology. She and Dr. Howard-McNatt are co-leaders of the Breast Disease-Oriented Team. Other breast medical oncologists within Breast Hematology and Oncology include Dr. Susan Melin, Dr. Tiffany Avery, Dr. Katherine Ansley, Dr. Steven Sorscher, and Dr. Heidi Klepin. Dr. Doris Brown heads Breast Radiation Oncology.

The Breast Care Center's 3-D tomosynthesis mammography unit, the latest breakthrough in mammography, continues to thrive, with locations at the Comprehensive Cancer Center, Medical Plaza - Clemmons, and Wake Forest Baptist Health Outpatient Imaging. Screening and diagnostic imaging are offered on the unit. The number of mammograms increased in 2016 due to the use of tomosynthesis. Breast tomosynthesis minimizes the effect of overlapping breast tissue during imaging because the camera moves over the breast,

taking images from multiple angles. Tomosynthesis provides a more accurate view of the breast and allows doctors to more effectively pinpoint the size, shape and location of any abnormalities. Our mammographers are led by Dr. Nadja Lesko and include Dr. Margaret Yacobozzi, Dr. Megan Lee and Dr. Kelly Cronin.

The Breast Cancer Survivor's Clinic in Clemmons is thriving. More than 450 patients were seen in the clinic, making it the busiest year to date. Run by nurse practitioners, the clinic sees patients who are more than two years out from their initial breast cancer diagnosis. The survivor's clinic not only monitors these patients, but it also provides in-depth psychosocial and health maintenance to these high-risk women. In combination with the Benign Breast Clinic, a total of 778 patients were seen at the Clemmons location in 2016.

The Breast Care Center hosted the 12th Annual Breast Cancer Symposium in September 2017. Lectures covered a wide range of topics from genetics to imaging to treatment and survivorship issues for breast cancer patients. The annual event is intended to provide continuing education to community providers with the goal of improving health care for those with breast disease. Research is a key component of the Breast Care Center, which actively supports cooperative group breast trials from NRG Oncology, the Alliance and SWOG. Wake Forest Baptist and Yale University also opened the Shave 2 Study, a multi-institutional randomized control trial of routine shave margins versus standard-of-care in breast cancer patients undergoing a lumpectomy. The Breast Care Center also has a variety of institutional research initiatives that have led to several publications during the past year in prestigious journals including Annuals of Surgical Oncology and JAMA Oncology. Several presentations were presented at national meetings including the Society of Surgical Oncology Cancer Symposium and the San Antonio Breast Cancer Symposium.

CARE COORDINATION

Nurse case managers and social workers are integral members of the health care team, providing services to patients and families. Staff members work collaboratively with other team members to assure that patients' and family members' needs are addressed. Arrangements for post-discharge care are handled by the case manager or social worker. Services may include crisis intervention and counseling, and referrals for home health or DME (durable medical equipment), hospice, or other local resources.

Patients being followed in the outpatient oncology clinics also have the services of a social worker available to them. The social worker follows patients who may need counseling or crisis intervention, assistance with transportation to and from medical appointments, referrals to local resources and information regarding medication assistance programs.



COMMUNITY OUTREACH / PUBLIC EDUCATION

One of the Comprehensive Cancer Center's goals is promoting public awareness of cancer. Our educational programs and activities stress prevention and early detection. The following were highlights of our public awareness program:

- » Seasons of Survival Discussion of medical management, exercise, nutrition, relaxation and stress management techniques.
- » Health Fair / Health Screenings / Physician Consults Prostate information and blood test, lung function, skin cancer screening and BMI
- » Breast Health Talk / Hispanic Support Group
- » Health Fair at Churches Distribution of cancer information pamphlets
- » Wake Forest Pink Games WF women's basketball team game plus pre-game activities such as a silent auction of WF sports memorabilia, trivia games, corn-hole tournament, Brenner Children's Hospital jeopardy and an inflatable bounce house. Booths provided health information. Proceeds benefited the Breast Care Center.
- » WSSU H.E.R. Health Day Provided mammogram screening sign up, smoking information and general cancer information to connect women on a path to personal health and wellness.
- » Kick Butts Day Organized by the Campaign for Tobacco-Free Kids. A national day of activism that empowered youth to standout, speak up and seize control against Big Tobacco. Presentations included lung cancer prevention, symptoms and treatment.
- » Health & Wellness Series for Colorectal Cancer Prevention and Treatment

- Students Making a Right Turn Dangers of smoking and secondhand smoke
- » BestHealth at Davie Medical Center Open House Breast and colorectal screening information
- » NC Cancer Prevention & Control 10th Annual Cancer Survivorship Summit – Provided survivorship resources and other cancer information.
- » Susan G. Komen Northwest NC Race for the Cure Run/ Walk – Raised awareness for breast cancer education, research and screening.
- » Lung Cancer Initiative of NC: A Network of Hope and Action – presentations included gamma knife, lung cancer with brain metastases, robotic surgery, lung cancer immunotherapy and low dose CT lung cancer screening.
- » Seventh Annual Employee Health & Fitness Day
- » Relay for Life of Forsyth County of American Cancer Society
- » Colon Cancer Coalition Race: Get Your Rear in Gear
- » Athena's Run Educational information and statistics on gynecologic cancer.
- » 16th Annual Pink Ribbon Talks: Breast Cancer Survivor Conference
- » Breast Cancer Awareness Importance of screening and testing options
- » 4 U Day Games, make-up, food and information
- » LUNGe Forward 5K & 1K Run, Walk & Rally Proceeds benefited the Lung Cancer Initiative of NC
- » Cancer Center Philanthropy Luncheon Discussed lung cancer and lung cancer screening

The Cancer Prevention and Control (CPC) Program is focused on scientific discovery across the cancer continuum — from primary prevention to survivorship — that translates into clinical, community and policy strategies to improve cancer outcomes.



CANCER PREVENTION AND CONTROL RESEARCH PROGRAM

The Cancer Prevention and Control (CPC) Program is focused on scientific discovery across the cancer continuum — from primary prevention to survivorship — that translates into clinical, community and policy strategies to improve cancer outcomes. The CPC Program has 35 members in 13 departments led by Dr. Kristie Foley, Ph.D, Program Leader and Associate Director for Population Sciences. The CPC Program conducts rigorous, hypothesis-driven, and translatable research that is responsive to two areas of inquiry:

- 1) Improve modifiable risk factors that will reduce cancer incidence, morbidity and mortality, with a strategic focus on tobacco control and obesity; and
- 2) Enhance survivorship outcomes, with a focus on cancer care delivery and symptom management.

Our Program is also dedicated to reducing cancer disparities across programmatic aims. Program members have been granted more than \$9.5M dollars in extramural cancer-related research funding to achieve these aims. Some of the major ongoing projects include:

PRIMARY PREVENTION AND EARLY DETECTION OF CANCER

- » Implementation of Smoking Cessation Services within NCI NCORP Community Sites with Lung Cancer Screening Programs
- » Effective Communication on Tobacco Product Risk and FDA authority
- » Tobacco Use During the Transition to Adulthood
- » Comparing Graphic to Text-Only Warning Labels to Discourage Cigarillo Smoking by Young Adults

- » The National Coalition Network for Tobacco and Cancer-free Living Centers for Disease Control and Prevention
- » Building Capacity for Tobacco Research in Romania Building Social Networks to Improve Physical Activity and Weight Loss in Latino Parents

SURVIVORSHIP

- » Preventing Anthracycline Cardiovascular Toxicity with Statins
- » Understanding and Predicting Fatigue, Cardiovascular Decline and Events after Breast Cancer Treatment
- » Work Ability in Young Adult Survivors: A Quantitative Investigation
- » Prepare to Care: A Supported, Self-management Intervention for Head and Neck Survivors
- » Post-doctoral Training in Cancer Survivorship Optimizing Health-Related Quality of Life Measurement in Adolescent and Young Adult Cancer Survivors eHealth Mindful Movement and Breathing to Improve Gynecologic Cancer Surgery Outcomes

REDUCING CANCER DISPARITIES

- » A Primary Care Multilevel Health Colorectal Cancer Screening Intervention
- » Evaluation of the Geographic Health Equity Alliance
- » A Stepped-care Approach to Treat Distress in Rural Cancer Survivors Role of PUFA-Gene Interactions in Health Disparities Influence of Prostate Cancer Treatment on Work Experience with a Focus on Race and Income

There are strong collaborative relationships with surgical oncology, medical oncology and interventional radiology.

GYNECOLOGIC ONCOLOGY

As an integral part of the Comprehensive Cancer Center, Gynecologic Oncology provides comprehensive care for patients with pre-malignant and malignant gynecologic disease. This includes surgical management and chemotherapy as well as radiation treatment in conjunction with colleagues in radiation oncology. There is a strong collaborative relationship with surgical oncology, medical oncology and interventional radiology. In 2016, Gynecologic Oncology treated over 200 newly diagnosed gynecologic malignancies predominantly diseases of the uterine corpus and ovary. Gynecologic Oncology has a significant role in the management of the gynecologic malignancies in the 19 county service area. This includes outreach clinics in Greensboro, Hickory and Lexington. The gynecologic oncology nurse navigator plays an important role in patient care coordination.

Surgical management of gynecologic malignancies is a mainstay of treatment including radical resection, use of intraoperative hyperthermic chemotherapy and an increasing volume of minimally invasive procedures, which includes robotic assisted laparoscopic approaches for uterine malignancies under the leadership of Dr. Michael Kelly.

Gynecologic Oncology has a significant involvement in collaborative clinical trials through the NRG and Gynecologic Oncology Group as well as industry. There is a major emphasis in the management of newly diagnosed and recurrent ovarian cancer using novel chemotherapy and biological agents.

A multidisciplinary gynecologic oncology tumor board comprised of gynecologic oncologists, radiation oncologists, gynecologic pathologists and diagnostic radiologists meet regularly to discuss challenging cases.

In September 2017, David Shalowitz, MD, MSHP joined the faculty in Gynecologic Oncology. In addition to clinical gynecologic oncology including minimally invasive surgery, Dr. Shalowitz has major research interests in cancer care delivery and health policy.

The section of Gynecologic Oncology in the department of Obstetrics and Gynecology includes:

- » Michael G. Kelly, MD, Associate Professor
- » David I Shalowitz, MD, MSHP, Assistant Professor
- » Samuel S. Lentz, MD, Professor and Section Head



HEAD AND NECK ONCOLOGY

Head and neck cancer continues to constitute a significant proportion of cancers seen at Wake Forest Baptist Medical Center. In 2015, 479 patients were seen with tumors of the oral cavity, oropharynx, larynx, salivary gland, sinonasal cavity, thyroid and other head and neck sites.


The number of patients treated includes a large incidence of oral cavity and laryngeal cancers, most of which are tobac-co-related. In addition, the head and neck cancer team cares for a large number of HPV-associated oropharyngeal tumors and advanced stage cutaneous cancers. These figures confirm the recognition of excellence and confidence in care delivery of the head and neck cancer team at Wake Forest Baptist.

discussion of new cases, related clinical research projects and didactic topics of interest are presented.

The coordination of multiple disciplines in the care of head and neck cancer patients is essential. These conferences facilitate more effective physician consultative planning and management decisions. Involvement of a dedicated Head & Neck Cancer Nurse navigator allows for efficiency in scheduling appointments and improving patient convenience.

Current surgical, radiation and chemotherapeutic strategies emphasize state-of-the-art techniques that are designed to maximize cure rates while preserving function. Surgeons have expertise in free tissue transfer with microvascular

Current surgical, radiation and chemotherapeutic strategies emphasize state-of-the-art techniques designed to maximize cure rates while preserving function.



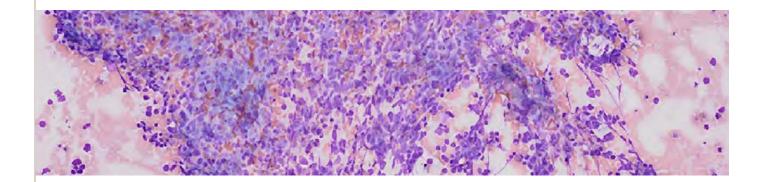
A multidisciplinary Head and Neck Oncology Tumor Board meets weekly, and is staffed by representatives of the following departments:

- » Otolaryngology Department J. Dale Browne, MD, Christopher Sullivan, MD, and Joshua Waltonen, MD (General Head and Neck Oncology / Skull Base Surgery / Thyroid Tumors / Head and Neck Cancer Reconstruction)
- » Radiation Oncology Kathryn Greven, MD and Bart Frizzell, MD
- » Medical Oncology Mercedes Porosnicu, MD
- » Dentistry Department
- » Pathology Department
- » Diagnostic Radiology
- » Speech and Language Pathology
- » Nutrition

Consultations with adjunctive services are coordinated. Each new patient is evaluated by appropriate team members, and a treatment plan is recommended to the patient and referring physician. Resident attendance at the clinics is encouraged for educational benefits. In addition to

reconstruction, allowing restoration of form and function that may be disrupted during large head and neck ablative surgeries. Minimally invasive surgical techniques include endoscopic resection techniques such as transoral robotic surgery (TORS), and have proven invaluable in treatment of tumors of the pharynx and larynx for many patients. Endoscopic resection of selected skull base tumors through a nasal approach is also offered. Advanced protocols utilizing the most up-to-date strategies for radiotherapy and chemotherapy are offered to appropriate patients in either definitive or adjunct treatment settings. The Gamma Knife stereotactic radiation unit is nationally known and available as well for select patients.

Multiple research trials are under way, an important component of the treatment and surveillance of head and neck cancer patients. Several publications in prestigious journals and presentations at national meetings result each year from these trials.



HEMATOLOGY AND ONCOLOGY

The Section on Hematology and Oncology is comprised of clinical and research faculty who emphasize access to the most effective treatments and clinical trials. With recent advances in targeted agents and immunotherapy, the value of subspecialty care and access to novel agents through clinical trials has continued to increase. Our physicians emphasize clinical and translational research and the multidisciplinary care of patients with all types of cancer

Participation of hematology and oncology physicians is critical to the success of tumor board conferences which emphasize communication and consensus recommendations for patients. These conferences exist for the cancers most commonly diagnosed at our institution including breast, lung, colon, prostate, head and neck, lymphoma, and leukemia. The full spectrum of Hematologic and Oncologic disorders are expertly treated by the Section's faculty while areas of research focus include the Prostate, Breast and Brain Tumor Centers of Excellence within the Comprehensive Cancer

Other areas of subspecialty expertise include leukemia and lymphoma, myelodysplasia, myeloma, lung cancer, head and neck cancers, gastrointestinal cancers, genitourinary cancers, sarcoma, melanoma, bonemarrow and stem cell transplants and specialized geriatric oncologic care. Hematology faculty in the Section lead the institution's apheresis program and Special Hematology lab in addition to managing a busy protocol support laboratory and maintaining multidisciplinary clinics for patients with a variety of benign hematologic conditions.

A nationally recognized Psychosocial Oncology program, established more than two decades ago, continues to be led and staffed by Section faculty as well. A multidisciplinary Precision Oncology program has leverage state of the art tumor genome sequencing technology to identify and match specific cancer genetic signatures with treatments targeting genes that drive the cancers growth.


The goals of these and other team efforts are:

- » To optimize and personalize the care of patients with cancer and blood disorders.
- » To meet the medical, emotional and informational needs of patients and their families.
- » To enhance opportunities for focused clinical and translational research.

Forty-two MD and PhD members compose the full-time faculty of the Section of Hematology and Oncology. In addition, the Section maintains a longstanding commitment to training the Hematology and Oncology practitioners of the future; 12 clinical fellows are continuously enrolled in our three-year, ACGME-accredited Hematology and Oncology Fellowship training program. The training program also participates in and is compliant with the Quality Oncology Practice Initiative (QOPI) — a program instituted by the American Society of Clinical Oncology to ensure patient-centered quality care and provide a mechanism for continuous quality assessment and quality improvement in our patient care programs.

Hematology and Oncology faculty members remain committed to the educational mission of the Medical Center at large and play major teaching roles in the medical student curriculum and the Internal Medicine resident and physician assistant student training programs. They also serve as clinical and research mentors for a large number of medical students, residents, graduate students and post-doctoral fellows involved in cancer-related bench or clinical research activities.

In 2017, Hematology and Oncology Section members enrolled approximately 507 patients on a full spectrum of treatment, non-treatment and ancillary clinical trials including phase I, II and III cooperative group, investigator-initiated and industry sponsored studies.



Section of Hematology and Oncology faculty are committed to providing state-of-the-art novel therapies to our patients. The clinical mission of the Section is also supported by 25 Physician Assistants and Nurse Practitioners. Multiple faculty members serve in leadership positions in a variety of national oncology cooperative trial groups including:

- » The Alliance for Clinical Trials in Oncology (a merging of the cooperative groups CALGB [Cancer and Leukemia Group B], NCCTG [North Central Clinical Trials Group] and ACOSOG [American College of Surgeons Oncology Group])
- » ABTC (Adult Brain Tumor Consortium)
- » The Wake Forest NCORP Research Base (A National Cancer Institute-funded cooperative group headquartered at Wake Forest which develops and leads cancer prevention and control clinical trials and cancer care delivery research protocols within a network of community oncology practices across the country)

In 2017, Section members enrolled approximately 507 patients on a full spectrum of treatment, non-treatment and ancillary clinical trials including phase I, II and III cooperative group, investigator-initiated and industry sponsored studies. As part of our educational mission, Section faculty continue to lead the Charles L. Spurr Piedmont Oncology Symposium, which was established over 30 years ago as the Piedmont Oncology Association by Dr. Spurr, the founding director of our Cancer Center. The symposium occurs semiannually and brings together regional and national experts to provide CME updates for Hematology and Oncology physicians, fellows, nurses and research staff throughout the Southeast.

A number of faculty members also maintain active funded basic and translational science laboratories in addition to their clinical duties. The focus of these lab efforts include:

- » The development of new treatment strategies for patients with melanoma.
- » Finding novel therapeutics for patients with acute leukemias and understanding the mechanisms of resistance of current leukemia therapies.
- » Evaluating novel therapeutics to prevent and treat graft-versus-host disease.

Hospital-based activity for the Section continues to be centered around five inpatient services: two general Hematology and Oncology services, a leukemia service, a blood and marrow transplant (BMT) service and a hospitalist-run service that pairs hospitalists and hematologist /oncologist consultants to care for patients with medical complications of their malignant and hematologic disorders. Hematology and Oncology faculty continuously staff a busy inpatient consult service. A smooth transition between inpatient and outpatient care is a major goal of our efforts to provide outstanding patient care.

In addition to the inpatient and outpatient activities at Wake Forest Baptist Medical Center, Hematology and Oncology faculty also maintain full-time, full-service practices in Clemmons, Elkin, Lexington, Mount Airy, High Point and Statesville. A strong relationship exists with the Veterans Administration facilities in Salisbury and Kernersville. The oncology services for these facilities are primarily provided by cross-appointed faculty members and members of the Hematology and Oncology Section. These locations allow military service members and their dependents to receive cancer and blood disorder care much closer to home than was previously possible.

OPHTHALMOLOGY

The Wake Forest Baptist Health Eye Center and the Department of Ophthalmology offer comprehensive ophthalmic tumor diagnosis and treatment to people in western North Carolina, South Carolina, eastern Tennessee, southwestern Virginia and West Virginia. Primary and secondary neoplasms of the eye, ocular adnexa and orbit are evaluated and treated using state-of-the-art technology.

The most common primary malignant intraocular neoplasm in adults is choroidal melanoma. The incidence of choroidal melanoma is about six people per 1 million population, and 30 to 40 new patients with this diagnosis are evaluated and treated annually at the Eye Center. Large intraocular melanomas are often treated by enucleation or removal of the eye. Currently, most eyes can now be salvaged and treated by Iodine 125 radioactive plaque application. This treatment is a combined surgical-radiation modality in which a radioactive implant is sutured to the eye wall overlying the tumor, delivering a dose of radiation to the melanoma in order to cause regression. This procedure has been performed at our institution for over 25 years, and is performed by Dr. Craig Greven, in conjunction with the Department of Radiation Oncology. Another technique, transpupillary thermotherapy, is a laser procedure that can be used to treat small melanomas of the choroid as well.

Tumors of the eyelids and orbit are managed by Patrick Yeatts, MD, and Molly Fuller, MD, of the Orbital and Oculoplastic surgery service. Lymphoma, a malignancy with frequent orbit involvement in adults, and rhabdomyosarcoma, the most common primary malignant orbital tumor in childhood, often present to the orbital service for evaluation. Our surgeons work closely with physicians in the Department of Neurosurgery, Otolaryngology and Hematology / Oncology providing a multidisciplinary approach to tumors occurring in the sinuses and anterior cranial fossa that may encroach upon the eye and orbit. For tumors that occur on the eyelids and face, Drs. Yeatts and Fuller work closely with colleagues in the Department of Dermatology, who use techniques to minimize eyelid and facial tissue loss with tumor removal, that, in turn, minimizes the complexity of oculofacial repairs enhancing functional and cosmetic outcomes.

Malignant tumors of the ocular surface are treated by Dr. Yeatts and by Matthew Giegengack, MD, a corneal and external disease specialist. Malignancies of ocular surface may be treated surgically, with cryotherapy or with topical chemotherapy. Many of these management strategies have been developed at our Eye Center. Treatment regimens are tailored to the individual patient and may include one or all three modalities in an effort to preserve vision and limit complications of treatment. A focus of Dr. Yeatts' current

investigation is the use of topical chemotherapy agents in treating ocular surface neoplasms. In addition to treatment of neoplasms, Dr. Giegengack is expert in ocular surface reconstruction.

Eye Center physicians use a multidisciplinary approach in the management of ocular and orbital neoplasms. The collaborative efforts of the Eye Center and other specialists at Wake Forest Baptist allow state-of-the-art oncologic treatment for patients.


Patients with these tumors are now routinely treated with limb salvage techniques. In a recent study, our 10-year survival rate for non-metastatic primary extremity osteosarcoma was 71 percent, an accomplishment for which the team is very proud. In addition, more than 90 percent of patients with metastatic lesions of bone with actual or impending pathologic fractures are treated so as to preserve a functional limb; some of these procedures utilize bone-replacing endoprostheses. These techniques also have been applied to the treatment of bone defects from causes other than cancer, such as massive osteolysis after failure of total joint replacements, thus adding additional capabilities to the general orthopaedic treatment options at the Wake Forest Baptist.

Benign lesions of bone and soft tissues are encountered more frequently than primary malignant tumors of these tissues and account for many of the surgeries performed. However, many benign bone and soft tissue lesions can be treated without surgery, with the diagnosis being confirmed by a variety of studies, including radiographs, nuclear bone scans, CT scans, MR imaging, and needle or open biopsy. This reliance on sophisticated radiographic imaging has led to a close working relationship with faculty members from the musculoskeletal radiology section of the Department of Radiology.

Because of the complexity of tumors, interdepartmental communication is critical. This has led not only to improved patient care but also to innovative research currently under way with colleagues in several other departments. Regular orthopaedic oncology teaching conferences are part of the core curriculum within the residency program in addition to an annual full-day orthopaedic oncology review course. Regularly scheduled multidisciplinary conferences enable the Orthopaedic Oncology team to review the clinical findings in conjunction with the radiology and pathology of tumors with colleagues from other disciplines so that the team can make optimal treatment recommendations for patients.

A special effort is made to see all new tumor patients within one week and most can be seen in 24 to 48 hours for urgent referrals.

There are three primary categories of tumors treated by Orthopaedic Oncology: Benign and malignant soft tissue tumors, benign and malignant bone tumors, and metastatic bone lesions.



ORTHOPAEDIC ONCOLOGY

Orthopaedic Oncology, part of the Cancer and Musculoskeletal Service Lines, addresses the comprehensive and specialized care of patients with tumors. Within these service lines there are two fellowship-trained orthopaedic oncologists, Scott Wilson, MD, and Cynthia Emory, MD, MBA, who see adult and pediatric patients in the Comprehensive Cancer Center three days a week and can see new patients within 24-72 hours of referral. Colleagues in Medical Oncology, Radiation Oncology, Musculoskeletal Radiology and Pathology are immediately available for consultation and collaboration, contributing greatly to the team approach. Drs. Wilson and Emory facilitate the needs of patients, often collaborating with other surgical specialists at the medical center — including surgical oncologists, spine surgeons, pediatric surgeons and plastic surgeons — to maximize patient outcomes and the treatment of complex conditions.

There are three primary categories of tumors treated by Orthopaedic Oncology: Benign and malignant soft tissue tumors, benign and malignant bone tumors, and metastatic bone lesions.

Every year, more than 500 operations are performed for orthopaedic tumors or tumor-related conditions. Initiation of treatment starts with a biopsy to determine the type of tumor. Most biopsies are now performed as small needle biopsies in the office, avoiding the cost, risk, pain and inconvenience of an open biopsy in the operating room. Patients will often know their diagnosis on the same day as their office biopsy, facilitating rapid implementation of treatment.

New technologies are routinely embraced. The orthopaedic oncology surgeons use intraoperative CT and computer navigation for complex pelvic tumor surgery, improving the accuracy of identifying exactly where the tumor is in multiple dimensions. Limb-sparing operations, where resection of malignant bone tumors is followed by innovative reconstruction techniques — including modular endoprostheses, allograft utilization, and vascularized bone and tissue transfers — are often performed, allowing limbs to be

saved that previously would have required amputation. Patients with these tumors are routinely treated with limb salvage techniques due to advances in earlier detection and adjuvant treatment with chemotherapy and or radio—therapy. An extremely close working relationship with faculty from both medical oncology and radiation oncology has further developed our team approach for the treatment of bone and soft tissue sarcomas.

Benign lesions of bone and soft tissues are encountered more frequently than primary malignant tumors and account for many of the surgeries performed. However, many benign bone and soft tissue lesions can be treated without surgery, with the diagnosis obtained by a variety of studies including radiographs, nuclear bone scans, CT scans, MR imaging, and needle or open biopsy. This reliance on sophisticated radiographic imaging has led to a close working relationship with faculty members from the musculoskeletal radiology section of the Department of Radiology.

Because of the complexity of tumors, interdepartmental communication is critical. This has led not only to improved patient care but also to innovative research with colleagues in several other departments and other academic centers. The Orthopaedic Oncology team recently completed a multicenter clinical trial which investigated a novel surgical treatment for metastatic tumors of the arm with an innovative and minimally invasive implant to improve patients' pain and function. This device was recently FDA approved, and steps are in place to redefine care for patients with these types of tumors using this new technology.

Regular orthopaedic oncology teaching conferences are part of the core curriculum to train the next generation of orthopaedic surgeons in addition to an annual orthopaedic oncology review course. Multidisciplinary conferences enable the Orthopaedic Oncology team to review the clinical findings in conjunction with the radiology and pathology of tumors with colleagues from other disciplines so that the team can make optimal treatment recommendations for patients.

PEDIATRIC ONCOLOGY

The Pediatric Oncology program sees approximately 70 new oncology patients per year. It accepts newly diagnosed patients through age 18. A dedicated hematology/oncology unit in Brenner Children's Hospital contains 16 private inpatient beds, five outpatient clinic rooms and a day hospital/observation area. Both the inpatient unit and outpatient clinic are scheduled to undergo a renovation in early 2018. Patients come from the Piedmont and central/western North Carolina, as well as southwest Virginia and southern West Virginia. Most referrals come from pediatricians and family practitioners.

Pediatric Oncology is staffed by six pediatric hematologists/ oncol¬ogists: Marcia Wofford, MD, Tom McLean, MD, Natalia Dixon, MD, Kevin Buckley, MD, Thomas Russell, MD, and David Kram, MD. It has four pediatric nurse practitioners, two physician assistants, three doctors of pharmacy, and two clinical research associates. There are numerous dedicated pediatric hematology/oncology nurses for clinic and hospital work, as well as a home and school visitation program for children with cancer. The Pediatric Oncology Psychosocial Team is composed of a social worker, counselor, psychologist, child life specialist, art therapist and chaplain. Pediatric Oncology receives professional support from therapists, nutritionists and pediatric pharmacists. There is a weekly Pediatric Oncology team meeting as well as a pediatric tumor conference every other week, which includes pediatric surgeons, radiation oncologists, pathologists, radiologists, residents and medical students.

The Children's Cancer Support Program (CCSP) is staffed with a full-time counselor/director, with the focus being patient education as well as many levels of individual and group, social and psychological support for on-therapy and off-therapy patients and families. The CCSP has a Pediatric "Pal" program that pairs interested medical students with specific patients for emotional and psychosocial support. Pediatric Oncology is an active member of the Children's Oncology Group (COG).

Dr. Marcia Wofford is Associate Dean for Student Affairs for Wake Forest School of Medicine, and she continues to practice pediatric hematology/oncology. Dr. Tom McLean serves as the section chief of Pediatric Hematology/Oncology, is the medical director of the inpatient and outpatient pediatric hematology/ oncology services, and is also a mentor for the medical school's learning communities ("houses"). Dr. Natalia Dixon is the director of the pediatric hemoglobinopathy and hemophilia programs. Her primary interests are in pediatric hematology; specifically anemia, general non-malignant hematology, hemoglobinopathies, and thrombotic and hemorrhagic disorders in children. Dr. Kevin Buckley's interests include general pediatric hematology/oncology, infections in immunocompromised populations and immune reconstitution after chemotherapy. In addition to pediatric hematology/ oncology, Dr. Buckley is also board certified in pediatric infectious diseases. Dr. Thomas Russell practices general pediatric hematology/oncology. He has a wide range of clinical interests and is also a dedicated and enthusiastic educator. He is an Associate Director of the Pediatrics Residency Program. Dr. David Kram practices general pediatric hematology/oncology and has developed expertise in pediatric neuro-oncology, working in collaboration with members of the WFBMC Brain Tumor Center of Excellence.

In addition to the pediatric hematologists/oncologists, Pediatric Oncology has active COG members from the disciplines of surgery, pathology, radiation oncology, radiology, nursing, pharmacy, cytogenetics and data management. The primary research conducted by Pediatric Hematology/Oncology is enrollment of patients onto clinical trials, although section members are also involved in several investigator-initiated research projects.

Over 41,076 prescriptions were dispensed in the Cancer Center community pharmacy in 2017 with over 4309 prescriptions for oral chemotherapy.



PHARMACY

Cancer treatments are becoming more complex involving immunotherapy and pharmacogenomics and the number of new drugs approved for oncologic malignancies is at its peak. Oncology pharmacists serve an important role on the multidisciplinary team for cancer patients and provide medication management services across the care continuum. Pharmacist work closely with other healthcare professionals to develop institutional guidelines and assist with evidence-based decisions for treating patients. Pharmacy staff also assist patients through transitions of care, oral chemo management, infusion therapy, and self-care at home. In the acute care setting the pharmacy team completes admission medication reconciliation, patient education and discharge medication review and delivery of medications. The pharmacy team is actively involved with the patient care team and ensuring medications are appropriate—patient safety is a top priority.

In the ambulatory setting the pharmacy team supports safe and effective processing of intravenous chemotherapy orders in seven infusion clinics. Utilizing several important safety checks in verifying and compounding chemotherapy, the pharmacy team prepared over 45,000 patient-specific infusions in 2017 fiscal year. The Pharmacy Department is a global leader in adoption of automated intravenous medication preparation for hazardous drugs. Using high-precision robotics helps ensure safety in preparation for patients, family members and employees. Over the last year more than 80% of all chemotherapy was made on the chemotherapy robot at the main campus.

In addition to compounding services, clinical pharmacists are embedded in the ambulatory multispecialty medical

oncology clinic to provide direct patient and provider education, adherence monitoring, improve access to medications, and serve as authoritative resource on the optimal use of medications to treat cancer patients.

In the home setting, the Wake Forest Community and Specialty Pharmacies provide home infusion therapies, drug-specific pharmaceutical care plans, and routine patient follow-up. Pharmacists secure access to limited distribution oral oncology agents through Wake Forest operated pharmacies. Over 41,076 prescriptions were dispensed in the Cancer Center community pharmacy in 2017 with over 4309 prescriptions for oral chemotherapy. The pharmacy team works proactively with insurance companies to minimize the time from physician prescribing to delivery to the patient. The pharmacy also has a dedicated team of pharmacy technicians that assist with prior authorizations and other medication related needs and provide on-call services 24/7.

The Department of Pharmacy fulfills an educational and research mission and offers a postgraduate specialty pharmacy residency program to train pharmacists to care for cancer patients. It also trains medical students and residents through participation on the patient care team. Students from regional schools of pharmacy also are incorporated into the pharmacy care model. The Investigational Drug Service provides oversight of more than 200 investigational studies through protocol review and research committee participation. Pharmacy staff are responsible for preparation, order verification, dispensing, and inventory management of investigational medications to ensure compliance with research standards. The team works closely with research coordinators to provide patient education.

PHILANTHROPY

REMARKABLE BREAKTHROUGHS BEGIN WITH PRESCIENT, CARING DONORS

The Comprehensive Cancer Center thrives with the generosity of individual donors whose foresight recognizes possibilities for life-saving innovations. In addition to federal grants, foundation and industry support, philanthropists offering gifts large and small demonstrate a remarkable commitment to our mission.

In 2017, patients, families—and others in this community—contributed \$3.91 million. Their support touches every area of the Cancer Center from research to clinical care and patient support in the Cancer Patient Support Program. Many of the contributions made in 2017 fueled high-risk/high-reward oncology research.

The Cancer Center's annual signature philanthropic event, Winterlark, raises more than half of the necessary annual budget for the Cancer Patient Support Program. With the help of corporate sponsors and guests, some whose commitment spans more than 30 years, the 2017 Winterlark raised \$270,000.

One example of an inspiring partnership for giving is the one formed with undergraduate students of Wake Forest University 30 years ago. The students host a series of campus fundraising events honoring the memory and spirit of alumnus Brian Piccolo, and their proceeds go to the Piccolo Fund at the Cancer Center. In 2017, the amount raised for the year was more than \$400,000.

The group effort that sustains the Piccolo Fund has served as pilot funding for research, inspired countless Wake Forest students to consider a future in medicine or research and



John G. Williard and his family invest in the Hematologic Malignancy Program in honor of Patricia Grant Williard.

instilled in the student culture an appreciation for giving.

Individual contributors to specific initiatives also make a tremendous impact for the Cancer Center. In 2017, John G. Williard and his family, including son Grant and daughter Beth, renewed their commitment to the Hematology and Oncology Program by investing in the Patricia Grant Williard Fund.

The fund, named after John's late wife, has provided resources for the Hematologic Malignancy Program to pursue novel therapeutics and bring new investigators and clinicians onto the team.

Bayard Powell, MD, chief of the section on hematology and oncology, said, "With the philanthropic support by this family that has been so touched by cancer, we are able to expand our ability to care for patients and ultimately be a part of finding cures for blood cancers."

Sometimes philanthropy is a legacy gift endowing groundbreaking research. Sometimes it can be a modest contribution toward a family's expenses while their loved one is in the hospital. At any level, the

philanthropic spirit that lives in many generous individuals makes the Comprehensive Cancer Center the leading institution it is today.



Wake Forest University students present check to the Piccolo Fund at the Cancer Center.

With in-department CT / PET and MRI scanners as radiation therapy simulation devices, the department is one of the most technologically sophisticated in the world.



RADIATION ONCOLOGY

Radiation Oncology continues to grow as it moves toward being a "Top 10" radiation oncology department nationally. There are currently 10 radiation oncologists, 10 radiation physicists and two radiation biologists. The department's location in the Outpatient Comprehensive Cancer Center building allows for multidisciplinary cancer care in medical and surgical oncology as well as diagnostic radiology. With in-department CT / PET and MRI scanners as radiation therapy simulation devices, the department is one of the most technologically sophisticated in the world.

The Radiation Oncology Residency Training Program attracts high-quality residents and currently has seven serving. The ratio of applicants to positions is about 100 to one. Radiation physics and both classical / molecular radiation biology are taught to the residents, who also spend six to 12 months performing basic laboratory research. The department received an NIH / NCI T32 Training Grant in 2005, which ended in 2015. Focused on translational radiation oncology for post-doctoral fellows in clinical radiation oncology, biology and physics, four trainees have completed the program.

Clinical and basic research activities are with NIH / NCI grants, foundation / society grants and industry grants totaling \$1,300,000. Novel radiation dose modifying agents and the study of radiation injury to the normal tissues are two areas under active investigation in the Radiation Biology laboratories. Researchers have partnered with NASA to investigate countermeasures for knee and hip joint degradation during spaceflight. Bio-anatomic radiation therapy treatment planning and delivery, integrating functional and bio-physiological imaging with MRI, MR spectroscopy and positron emission tomography are all areas of active investigation by the Radiation Physics section. Our physics department has ongoing studies to provide efficacy testing of products designed to improve irradiation-induced cutaneous damage.

The Gamma Knife Stereotactic Radiosurgery (GKSRS) program was initiated in 1999 and continues to be one of the seven busiest in the United States, treating approximately 45 patients per month. The Stereotactic Body Radiotherapy (SBRT) program is one of the select few in the nation, with nearly a decade of experience treating more than 5,500 patients in that time. Other programs and technologies now in clinical use include high-dose rate brachytherapy, brachytherapy simulation and treatment planning utilizing the Integrated Brachytherapy Unit, fractionated stereotactic radiotherapy, intensity modulated radiation therapy, image-guided radiation therapy and Volumetric Arc Therapy (VMAT).

Radiation Oncology has three affiliated practices in west central North Carolina that are staffed with physicians and physicists from Wake Forest Baptist: Hugh Chatham Memorial Hospital in Elkin, Lexington Medical Center Radiation Oncology and Iredell Memorial Hospital in Statesville. Iredell Memorial Hospital physicians joined our professional staff in February 2014, adding to the physics services previously provided. In total, Radiation Oncology and its affiliated practices treat more than 180 patients per day with radiation therapy, making this largest provider of radiation therapy services in the Piedmont Triad and north central North Carolina.

In the past year, the main campus and regional practices provided consultation for more than 3,500 patients, saw 5,500 in follow-up and treated approximately 2,500 with external beam radiation therapy and approximately 1,500 with special procedures including Gamma Knife / Stereotactic radiosurgery, prostate and gynecologic brachytherapy, total body irradiation and image-guided radiation. In summary, the Department of Radiation Oncology is well positioned locally, regionally, nationally and internationally as a leader in the treatment and research of radiation therapy for malignant and certain benign diseases.

CANCER SECOND OPINION PROGRAM

In the first part of 2017, the Cancer Center launched a Second Opinion program for patients diagnosed with cancer. The mission of the program is to create an exceptional patient experience by providing a complete and expedited second opinion to patients diagnosed outside our facility; empower patients with knowledge of their condition and treatment options, and elicit comprehensive clinical recommendations that lead to highest quality and timely treatment options.

A special Second Opinion care team including a clinical navigator, care navigator and medical records specialist has been created under the Oncology Service Line. This team provides initial intake, ensures that medical records are gathered and reviewed and provides a "concierge" service for the patient. In conjunction with the multidisciplinary cancer specialists and their clinic staff, the patient is provided exceptional service and a personalized care management plan.

In the 10 months since the program was launched, there have been 116 patients enrolled, of whom 108 completed full evaluations. Of these patients, 61 percent have chosen to stay for all or a portion of their care at our Cancer Center. While only 2 percent of second opinions from Cancer Center providers differed from the opinions of the outside providers, 20 percent of the treatment recommendations differed from the outside recommendations. The second opinion program garnered participation from more than 35 providers from multiple disciplines across the Cancer Center.

It is evident the Cancer Second Opinion program has been successful and has provided the patient with an exceptional service while combining the outstanding resources of the Cancer Center.

Programs and services are integrated into the ongoing care of patients in order to make professional assistance available easily and in concert with medical care.



SUPPORTIVE CARE AND SURVIVORSHIP SERVICES

The Comprehensive Cancer Center at Wake Forest Baptist Medical Center provides programs and services that are integrated into the ongoing care of patients in order to make professional assistance available easily and in concert with medical care. For example, all patients are screened periodically for distress when they are seen by their cancer health care provider. The integration of personalized, patient-centered care at the point of delivery of medical services is a unique aspect of care at our Comprehensive Cancer Center.

The Psychosocial Oncology and Cancer Patient Support Programs were designed to address the emotional distress of patients and family members. The mission of these programs is to reduce suffering and enhance quality of life of patients as well as caregivers during the diagnosis, treatment and survivorship process, from the beginning of care throughout the life span. These programs are woven into a broader network of professional services that are part of the supportive care and survivorship services network for our medical center and community. Research has shown that patients who access three or more supportive care services are likely to have increased satisfaction and better overall outcomes.

Access to such services is readily available to all of our patients treated in medical oncology, surgical oncology, and radiation oncology. Many studies have reported the efficacy of psychosocial interventions and the importance of quality of life to patients.

The Psychosocial Oncology and Cancer Patient Support Programs are staffed by approximately 30 volunteers and seven professionals trained in counseling, administrative support, and therapeutic music. Most of our volunteers are either cancer patients themselves or have been caregivers for patients over the years. They bring deep listening and empathy that have been finely tuned through their own experience. Volunteers provide hospitality, empathic listening, and a welcome presence for all patients attending our cancer center. One of our volunteers, paraphrasing Mother Teresa, commented, "I may not be able to do great things as a volunteer, but I can do small things with great love." Both professional staff and volunteers perform a very important navigation function by helping to connect patients and families to needed services.

A hallmark of our program is the integration of our services into the ongoing medical care of patients. For example, we can see patients for counseling or other services such as massage while they are being seen for medical treatment. It is not uncommon for our staff to counsel patient during their chemotherapy treatment. This reduces the necessity for travel and overall cost to the patient for their care. This dimension of integrated psychosocial care is rare in cancer care facilities, given the logistical challenge to doing so. Fortunately, we are well supported by philanthropy and institutional funds to provide these services to patients with cancer and caregivers without charge.

The Psychosocial Oncology and Cancer Patient Support Programs provide counseling services, patient education, patient advocacy, educational / support groups, teaching, financial aid, and research activities nested within the section of Hematology and Oncology in the Comprehensive Cancer Center at Wake Forest Baptist Medical Center. We also are able to provide specialized cancer recovery and survivorship-skills training for patients.

The psychosocial care of distressed patients is linked to important outcomes. For example, successful treatment of depression can enhance recovery as well as reduce the cost of treating patients.

The supportive care and survivorship network in Wake Forest Baptist provides many other services in the medical center. Such services include massage therapy, healing touch, Reiki (a form of alternative medicine in which the practitioner transfers "universal energy" to the patient to encourage healing), therapeutic music, recreation therapy, supportive chaplain services, palliative care, social work services, nutritional guidance and patient financial assistance. We also have identified additional services in the community (e.g., acupuncture) that can be helpful to patients. Supportive care and survivorship services are made available by a host of professionals in our institution (see below for details).

The Psychosocial Oncology and Cancer Patient Support Programs facilitate many of these professional services during the course of patient care. While a significant proportion of cancer patients may need professional psychosocial care, all our patients can benefit from kindness, deep listening, and compassion.

The Psychosocial Oncology and Cancer Patient Support Programs promote these qualities in all of our healthcare providers and support staff. We provide the type of care that facilitates physical, emotional, and spiritual healing in patients. We know that the quality of life of our patients can be enhanced by timely and early interventions to help patients maintain their lifestyle even while undergoing life-changing therapies in a cancer center. As one patient suggested, "...I'm not going to give up my life just because I'm in treatment ...I intend to live... I intend not only to survive but to thrive through my treatment with all the help I can get..."

SUPPORTIVE CARE AND SURVIVORSHIP SERVICES

- » Gentle Yoga: These classes are open to cancer patients and survivors and their close family members or friends. Mats and equipment are available. Classes are held in the Meditation Room, second floor, Outpatient Comprehensive Cancer Center. Individual sessions may be set up free of charge.
- » Guided Imagery and Hypnosis: Suggestive guidance in a trance state helps patients manage pain and nausea and improve coping.
- » Massage Therapy: Eight types of massage are offered in the Cancer Center, at the Sticht Center and at Medical Plaza – Miller.
- » Meditation Room: Located on the second floor of the outpatient Cancer Center, this room is set aside for quiet meditation or prayer.
- » Mindful Stress Reduction: Learn practices to cultivate calmness and relaxation.
- » Therapeutic Music is offered through a trained harpist and a group of volunteer musicians.

SUPPORTIVE SERVICES

Genetic Counseling: Conducts risk assessment for hereditary cancer syndromes.

» Nutrition Counseling and Education: Available at the outpatient Cancer Center to help manage treatment-related nutrition side effects such as weight loss, nausea, sore or dry mouth, constipation or diarrhea, taste changes and difficulty swallowing. Symptoms can often be minimized with some dietary changes.

- » Palliative Care: Enhances quality of life, prevents and relieves suffering of patients with serious and / or terminal illness.
- » Pastoral Care: Chaplains are available for individual consultation, prayer and planning of advance directives. A chaplain leads a brief meditation on the first Wednesday of every month at 1:30 pm in the Meditation Room on the second floor of the Cancer Center. Additionally, services are held in Davis Chapel on Sunday at 10 am and Monday, Wednesday and Friday at noon.
- » Conversations of Love (Advance Directive Education): In an informal setting, one of Wake Forest Baptist's chaplains lead discussions about how individual values shape goals for medical care during times of illness, and how advance care planning can assist in ensuring that these goals be honored during moments of serious illness. Through proactive conversations with loved ones, family members and friends can provide a gift of love through understanding the goals of care.
- » Patient Financial Resources Services (PFRS): Resource recovery specialists provide financial relief to patients and

- families who do not have the resources to pay for health care services. These specialists will assist patients and families in establishing payment plans, pursuing financial assistance from Medicaid and Agency programs, and applying for charity care and other discounts.
- » Patient Advocate: Cancer Services, Inc. assists patients and families in addressing the financial and social challenges that people with cancer often encounter.
- » Physical Therapy (PT) and Occupational Therapy (OT): PT rehabilitates gross motor skills. OT improves specific movements and tasks. Lymphedema management helps reduce enlargement, fullness and achiness after a lumpectomy.
- » Social Work Services (SWS): Located on the third floor of the Outpatient Comprehensive Cancer Center, Social Work Services can assist with finding financial resources, coping with illness, caregiver stress, working with the medical team to set up and coordinate home care, ordering medical equipment, and general information and referral.

SUPPORTIVE CARE AND SURVIVORSHIP SERVICES - 2017 CLINICAL TRACKING

CLINICAL CONTACTS	ANNUAL TOTA
Support Room Hem / Onc (#pts)	767 contacts
Support Room Radiation (#pts)	453 contacts
Patient / Family Contact: (Unscheduled: Clinic / Hospital) Outpatient Counseling Session (#pts) HOA, HOB, HOC (#pts) Solid Tumor: Inpt Interview/Ind Counseling (#pts)	180 contacts 783 contacts 267 contacts 3 contacts
Leukemia: Inpt Interview / Ind Counseling (#pts)	438 contacts
BMT Assessment (#pts)	153 contacts
BMT: Inpt Interview / Ind Counseling (#pts)	85 contacts
Surgical Onc: Inpt Interview / Ind Counseling (#pts) GynOnc: Inpt Interview / Ind Counseling (#pts) RadOnc: Inpt Interview / Ind Counseling (#pts) Crisis Intervention (#pts) Student Intern Patient Contacts (#pts) Student Intern Hours Phone Contact (Pt-Related) Financial Aid to Patients SECU Place Referrals	200 contacts 10 contacts 0 contacts 48 contacts 1143 contacts 828 hours 964 contacts 560 contacts 21 contacts
SUPPORT GROUPS Coffee & Conversation for Caregivers CPSP Welcome Hour Pathways to Survivorship Seasons of Survival	114 attended 840 attended 31 contacts 89 contacts
TOTAL OUTPATIENT CONTACTS TOTAL INPATIENT CONSULTS	7666 contacts 1261 contacts

SUPPORTIVE CARE SERVICES	
Harn Therany (#nts)	

Harp Therapy (#pts)	410 contacts
Mind-Body Classes (i.e., Tai Chi & Yoga)	209 contacts
Massage (#pts)	1053 contacts
Drum Circle (#pts)	207 contacts
Total Hours of Live Music	217 hours
TOTAL SUPPORTIVE CARE CONTACTS	1879 contacts

VOLUNTEER SERVICES

TOTAL CONTACTS	39,319 contacts
Total Hours	3280 hours
Resource Room	272 contacts
Support Room Radiation	11,971 contacts
Support Room Hem/Onc	23,796 contacts

MEETINGS / EVENTS

Volunteer Education / Meetings	12 volunteers
Community Liaison / Meetings	17 liaisons
Community Presentation (inc support groups)	48 presentations
Teaching Students / Residents / Fellows on-campus	22 presentations
Health Team Meetings / Rounds	26 meetings
Committee Meetings (medical center)	78 meetings
Med Center Staff Support / Consult with Interdisciplinary Staff	200 events
Staff Development (Edu. conferences / staff mtgs)	68 events

Surgical Oncology is extensively involved in multimodality consultations for the care of patients with melanoma, sarcoma, endocrine tumors and diseases of the breast, as well as the full spectrum of gastrointestinal malignancy from esophagus to anus.



SURGICAL ONCOLOGY

Surgical Oncology is a key component of the Comprehensive Cancer Center. It is extensively involved in multimodality consultations for the care of patients with melanoma, sarcoma, endocrine tumors and diseases of the breast, as well as the full spectrum of gastrointestinal malignancy from esophagus to anus. The service had 1,563 major operative cases and more than 8,720 outpatient visits this year.

The clinical service includes eight fellowship-trained surgical oncologists, two surgical oncology fellows, four surgical house officers, two to three medical students, five advanced practitioners and four nurses. Edward Levine, MD (Chief of the Service), Russell Howerton, MD, Perry Shen, MD, Marissa Howard-McNatt, MD, Kostas Votanopoulos, MD,PhD, Jennifer Cannon, MD, Clancy Clark, MD and Akiko Chiba, MD, serve as the clinical faculty. Specialized advanced practitioners support the breast care clinic (Sally Hauser, NP and Shanna Steelman, NP), as well as inpatient (Nathan Ogilvie, PA, and Samantha Jones, NP) and outpatient (Stephanie Staley, NP) surgical oncology care.

CLINICAL INITIATIVES

The multimodality Breast Care Clinic (BCC) was founded in January 2000 and is an integral part of Surgical Oncology. The BCC evaluates about 125 breast patients every week, with 365 new breast cancer cases evaluated in 2016. The BCC is staffed by surgical oncology, medical oncology, radiation oncology, advanced nursing practitioners, plastic surgeons, research nurses, clinic navigators and genetic counselors. The BCC was among the first to be recognized by and continues to be certified by the NAPBC, and accreditation was renewed for 3 years in 2015. The BCC facilitates complex multimodality care in a setting that fosters participation in state-of-the-art research trials. Dr. Howard-McNatt is the lead breast surgeon for this clinic, and supervised an expansion of the clinic to the Clemmons office. Last year we expanded our faculty with the addition of Dr. Akiko Chiba to the breast service with Dr. Howard-McNatt and Dr. Levine. The clinical work in breast cancer works hand in hand with the research team in the BCC.

In 2017, the BCC cared for 379 cases which compares to 365 new breast cancer in 2016; 350 in 2015; 347 in 2014; 277 in 2013; 235 in 2012; 252 in 2011; 184 in 2010; and 211 in 2009. This represents a nearly two-fold increase in new breast cancer cases over the past seven years. The BCC is led by Dr. Howard-McNatt with Dr. Akiko Chiba in her 2nd year (from the Mayo clinic breast surgery fellowship program) and Dr. Levine. Dr. Chiba has started seeing patients at the Greensboro clinic in January, 2017 as well as writing competitive grants this year. Dr. Howard-McNatt was the editor of "Changing Paradigms in the Management of Breast Cancer," published by Springer, October, 2017.

The BCC utilizes one of the best payor mixes in the institution, and competes well within Forsyth county for patients. The clinic in Clemmons is doing well, led by Dr. Howard-McNatt, with Sally Hauser, NP and Shanna Steelman, NP. At the Clemmons office they have busy clinics predominantly for benign breast disease and survivorship, which are nearly full in their 6th year of operation. The breast care clinic has NAPBC certification with full continuing accreditation of the center. The breast surgery effort strongly supports the DOT in the Cancer Center, which Dr. Howard-McNatt co-chairs.

Esophageal cancer is evaluated by a multimodality team led by Dr. Levine. The team was previously awarded grants from the National Cancer Institute, to evaluate new imaging technology, which could help define the patients who achieve a complete response to chemotherapy and radiation. The results of these research efforts have been published and are widely cited, and our multimodality team serves as a regional reference clinic for care of patients with cancer of the esophagus. Newer approaches to therapy, including minimally invasive esophagectomy, are now part of the standard care for these patients. The team includes not only surgical oncology, but radiation and medical oncology, as well as gastroenterologists with specific experience and expertise in esophageal cancer. These efforts are supported by an advanced nurse coordinator.

HepatoPancreaticoBiliary (HPB) surgery relates to complex liver and pancreas surgery, led by Dr. Shen with Drs. Clark and Howerton. Dr. Shen heads a clinical team supported by a weekly CME-accredited HPB multimodality conference. The group is now working on minimally invasive approaches to hepatic re-section, and has performed several successful "robotic" resections. This year Dr. Shen introduced a new therapy for pancreatic (and other) cancers; irreversible electroporation or IRE. IRE allows for treatment of locally advanced tumors which were not previously operable and we are among the first centers to offer this treatment. Newer approaches to liver surgery have afforded improved outcomes not only to patients with primary hepatic tumors, but those with cancers metastatic to the liver as well. Extensive experience with newer approaches to pancreatic tumors and disease has led to streamlined care plans for patients as well as research initiatives for pancreatic patients. Dr. Shen was awarded a prestigious visiting Professorship as the American College of Surgeons representative to Germany last year.

The HPB service has continued to expand and lead the region for complex consultations. Last year clinic time was added in Greensboro for Drs. Shen and Clark to further expand the HPB efforts. The HBP service also hosted the 6th Biannual HPB/GI Oncology Symposium on October 20, 2017, which featured guest speaker Dr. William Traverso, a renowned pancreatic surgeon. Dr. Shen published a book on "optimizing outcomes for Liver and Pancreas Surgery" in 2017.

Dr. Votanopoulos continues his efforts to bring surgical oncology expertise beyond the main campus. He leads the General Surgery effort at the VA – Salisbury, while maintaining an increasingly active practice at the Cancer Center on the main campus. He has a broad-based surgical oncology practice and has been increasingly active in research recently completed his PhD, as well. Dr. Votanopoulos has also initiated research into using organoids grown from fresh harvested tumor tissue in collaboration with the regenerative medicine team. This has led to grant applications with major presentations/publications anticipated in early 2018.

Endocrine surgery: Dr. Jennifer Cannon brings additional expertise in the care of endocrine tumors to the Surgical Oncology team. She has already expanded the capabilities for treatment of the full spectrum of endocrine tumors of the thyroid and parathyroid. She has also initiated minimally invasive adrenal gland (adrenalectomy) procedures. Dr. Cannon works with Dr. Henderson (endocrinology) as a multimodality team in the surgical oncology clinics.

Peritoneal malignancy program: Our innovative treatment of malignant disease that has spread throughout the peritoneal cavity with cytoreductive surgery and Hyperthermic Intraperitoneal Chemotherapy (HIPEC) is nationally and internationally recognized. This program is led by Dr. Levine with the support of Drs. Shen and Votanopoulos. We currently performed 76 HIPEC cases in 2017, with more than 1,400 cases followed in our prospective data registry. Ours is one of the largest experiences with this complex modality, worldwide. Dr. Levine, and the HIPEC team, published the largest single institutional experience with HIPEC, with over 1,000 patients treated, in the Journal of the American College of Surgeons 2014; 518: 573-587. This manuscript on 1,000 HIPEC cases was the most cited manuscript in the Journal of the American College of Surgeons over the past 3 years.

Our HIPEC program, led by Dr. Levine, celebrated its 26th anniversary on December 30th, and continues to flourish, despite substantial increases in competition for these cases (see figure below). This represents a >50% increase in our volume in the last decade. Further, we have maintained this national practice despite several new centers in the region and many more nationally now competing with us. Our total experience (now 1,461 cases in 1,333 patients) is truly world class.

We presented the results of the first prospective randomized trial for cancer of the appendix ever completed worldwide at the Southern Surgical Association, December 4, 2017. Dr. Levine has led a team which included MD Anderson and the University of Pittsburgh and has completed accrual in the first randomized trial for cancer of the appendix ever for any stage of disease. The manuscript was accepted for publication in the Journal of the American College of Surgeons within a day of submission.

This HIPEC program continues to draw patients from around the country and is linked to a variety of research initiatives, such as the largest quality-of-life study for HIPEC patients worldwide (presented at the Society of Surgical Oncology meeting this year. Dr. Levine was recently awarded a research grant Smith family foundation to continue the lead the field groundbreaking research into the genetics of cancer of the appendix, which commonly benefits from therapy with HIPEC.



EDUCATION

Faculty members of Surgical Oncology are dedicated to teaching the next generation of physicians to care for those with oncologic diseases. Trainees on service are part of a team bringing considerable clinical expertise to serve patients who require cancer staging, treatment and follow-up due to primary, recurrent or metastatic malignancy. A substantial portion of clinical effort is also devoted to the resection of metastatic disease, including that of the liver, lung, peritoneum and lymph nodes. Extensive clinical experience in a tertiary referral setting provides the surgical know-how for dealing with rare and unusual neoplasms. With this rich background, fellows, house staff, medical and physician assistant students on the service are extensively involved in multimodality consultations for the care of cancer patients with melanoma, sarcoma, endocrine tumors and diseases of the breast, as well as the full spectrum of gastrointestinal malignancies, from esophagus to anus. This includes preoperative and postoperative care, in addition to operative management. The BCC also hosts house officers from Gynecology, Internal Medicine and Family Medicine.

A weekly multidisciplinary/multi-modality surgical oncology conference (led by Dr. Levine), which serves as the CME-accredited tumor board for the institution, meets Fridays at noon in the Cancer Center. This is supplemented by a CME-accredited HPB tumor conference meeting (led by Dr. Shen) weekly on Tuesdays at noon. On September 23rd, 2017, Surgical Oncology sponsored its 12th annual breast cancer symposium.

A surgical oncology fellowship was initiated in 2010. The two-year fellowship is for general surgeons seeking additional qualifications and training in advanced techniques in surgery and oncology training. All of the fellows to complete the program have obtained faculty positions at Georgetown University, Johns Hopkins (2), Louisiana State University, Eastern Virginia University and the Medical College of Wisconsin. The American Board of Surgery created the certification program in Surgical Oncology in 2013. Our application to the Board of Surgery for accreditation was approved in 2014 and our fellowship is now fully accredited (one of only 25 programs in North America so honored). In 2017 we graduated/placed of our 6th Surgical Oncology fellow (Dr. Rebecca Dodson) and recruited of our eighth & ninth Surgical Oncology fellows (Drs. Enomoto and Moave).

RESEARCH

Surgical Oncology actively supports research in basic science, translational science and clinical arenas. Surgical Oncology also collaborates with investigators in the Alliance group, as well as other members of the Comprehensive

Cancer Center, including Public Health Sciences, Exercise Physiology, Gastroenterology, Cancer Biology, Radiology, Nuclear Medicine, Medical and Radiation Oncology. Clinical trials in association with the NRG are coordinated by Dr. Levine, who serves as their principal investigator. In 2017, Surgical Oncology enrolled nearly 200 patients on treatment protocols and more than 1,000 on tissue-procurement studies. The surgical oncology faculty had a total of 14 research protocols open during 2017. Currently, the clinical and research faculty of Surgical Oncology holds more than \$500,000 in active extramural funding, as well as receiving significant philanthropic assets for cancer research.

Translational research projects evaluating genetic and proteomic changes associated with cancer of the breast, GI and hepatobiliary malignancy, as well as peritoneal carcinomatosis, are ongoing. Dr. Levine continued studies of the genetics of cancer of the appendix, and published new data on genomic signatures predictive of outcomes for this disease. Dr. Votanopoulos continues to be prolific in publication of manuscripts related to gastric and appendiceal cancer as well as HIPEC procedures. He has also published a manuscript on organoids grown from tumors removed by our team. Drs. Shen and Clark have a focused clinical effort in pancreatic and hepatobiliary malignancy evaluating innovative ways to treat primary and metastatic liver tumors. Dr. Clark has also initiated innovative research evaluating "fit bit" data for predicting outcomes for older patients undergoing major cancer surgery. Dr. Howard-McNatt published research this year evaluating breast cancer care in elderly women.

These efforts led to the publication of a 42 manuscripts and book chapters in 2017, as well as 2 books and 45 major presentations at leading surgical and oncology societies. These publications span the gamut from basic science to translational and clinical issues relevant to several tumors.

This year the surgical oncology research team merged with the Comprehensive Cancer Center research program entirely. Drs. Shen, Howard-McNatt and Votanopoulos are co-leaders of the GI, Breast and Melanoma DOT's respectively. Dr. Levine was appointed senior advisor to the Cancer Center Director and remains the institutional principal investigator for the NRG cooperative oncology group. Our clinical research was highlighted by a publication in the New England Journal of Medicine (co-authored by Dr. Levine) on the practice changing MSLT-2 trial, which showed that complete lymphadenectomy is not routinely required for melanoma metastatic to sentinel lymph nodes. Dr. Shen led the surgical oncology team to completion of a prospective randomized trial using negative pressure dressings on laparotomy incisions for oncologic surgery, which was published in the Journal of the American College of Surgeons.

CANCER SURVIVORSHIP PROGRAM

The Cancer Center is dedicated to the continued growth and development of the Cancer Survivorship Program. In 2014 the program became a department of the Cancer and Blood Disorders Service Line, providing focused cancer survivorship follow-up care to breast cancer patients in two clinics at Wake Forest Baptist Health Medical Plaza – Clemmons. These clinics typically see 15 to 20 patients per week for long term survivorship follow-up care. The lung cancer survivorship clinic began seeing lung cancer survivors in January 2015. The clinic providers are nurse practitioners with special interest and expertise in the care of breast and lung cancer patients. The Blood and Marrow Transplant Program also began a survivorship program in January 2016, serving an average of four patients per week. The Wake Forest Baptist Medical Center is currently involved

in a strategic expansion of the overall Cancer Survivorship Program based on the recommendations from nine institutional working groups with the purpose of augmenting the current state to the "ideal" state cancer center survivorship program. The intent is to complement the already robust survivorship program, including those listed, the Cancer Patient Support Program and FaithHealth Program. This will include an already identified primary site for the survivorship program. In addition to housing the "medical care" survivorship clinic at the Medical Center, it will be the resource for and / or referral center point for Nutrition, Rehabilitation, Pain Management, Financial / Legal / Work Counseling, Complementary / Integrative and Education / Advocacy support activities. Survivorship Care Plans are progressing with IT activated breast and lung sites in Epic.

The Urologic Oncology program brings together clinicians from multiple departments in the Medical Center to provide multidisciplinary cancer care and carry out innovative clinical trials to improve care of patients with genitourinary malignancies.



UROLOGIC ONCOLOGY

The Urologic Oncology program in the Comprehensive Cancer Center brings together clinicians from multiple departments in the Medical Center to provide multidisciplinary cancer care and carry out innovative clinical trials to improve care of patients with genitourinary malignancies. Through the activities of the genitourinary oncology group, special expertise is directed toward the diagnosis, staging, treatment and follow-up of patients with tumors of the prostate, bladder, kidney / ureter, testis and other genitourinary sites. The latest techniques including laparoscopic and robotic approaches are offered to patients. The genitourinary clinical trial group established about five years ago consists of basic scientists, urological, medical and radiation oncologists. They oversee the success of numerous in-house, industry and cooperative oncology group trials through Alliance, National Institute of Health and Radiation Therapy Oncology Group (RTOG). Through

these mechanisms, patients have access to clinical trials for most genitourinary malignancies that incorporate multiple modalities of treatment to produce the best possible treatment outcome. Between 2010 and 2017, accrual to genitourinary oncology clinical trials has more than tripled. In addition to the clinical activities noted above, the urologic group also supports, through additional collaborations, significant translational and basic research efforts in Urologic Oncology.

The Section of Urologic Oncology, part of the Department of Urology, includes K.C. Balaji, MD; Ronald Davis, MD, MBA; Ashok Hemal, MD; and Dan Rukstalis, MD. The group works closely with rest of the genitourinary oncology team, including Christopher Thomas, MD, Rhonda Biting, MD and Michael Goodman, MD, from medical oncology, and Bart Frizzell, MD, from radiation oncology.



2016 CANCER REGISTRY DATABASE

TOTAL CASES*	NUMBER	PERCENT
_ung	591	12.4
Breast	527	11.1
Melanoma of skin	336	7.1
Colorectal	309	6.5
Prostate	275	5.8
Oral cavity, pharynx	266	5.6
Brain, CNS	231	4.9
Leukemia	218	4.6
Kidney, renal pelvis	207	4.3
NH Lymphoma	198	4.2
Pancreas	163	3.4
Bladder	146	3.1
Uterus	128	2.7
Thyroid	122	2.6
Multiple myeloma	89	1.9
Liver, intrahepatic bile duct	74	1.6
Larynx	70	1.5
Esophagus	69	1.5
Stomach	65	1.4
-	59	1.2
Ovary Connective tissue	58	1.2
Other endocrine	48	1.2
	48	
Other female		1
Unknown primary	44	0.9
Eye	37	0.8
CMPD, MDS	36	0.8
Other skin	36	0.8
Gallbladder, biliary	35	0.7
Mets SCCa/BCCa	33	0.7
Small intestine	33	0.7
Cervix	32	0.7
Hodgkins disease	24	0.5
Bone	21	0.4
Anus, anal canal	21	0.4
Retroperitoneum	19	0.4
Other urinary	18	0.4
Testis	17	0.4
Nasal, sinus	16	0.3
Other male	13	0.3
III-defined	8	0.2
Pleura, mediastinum, heart	6	0.1
Thymus	6	0.1
Other Hematopoietic	6	0.1
Other digestive	4	0.08
Trachea	2	0.04
Peripheral nerves	1	0.02

GENDER	NUMBER	PERCENT
Male	2440	51.2
Female	2325	48.8
RACE		
White	3972	83.4
Black	578	12.1
Other	91	1.9
ETHNICITY-HISPANIC		
Male	51	1.1
Female	73	1.5
CLASS OF CASE		
Analytic/new dx	4094	85.9
Non-analytic/recurr	468	9.8
Dx workup	203	4.3
RESIDENCE		
North Carolina	4053	85.1
Other States in USA	711	14.9
Outside of USA	1	0.02
PATIENT HISTORY		
Family History	3094	64.9
Tobacco History	2822	59.2
cigarette	785	
cigar/pipe	19	
snuff/chew/smokeless	102	
combination use	18	
previous use	1898	
Alcohol History (2 or more drinks/	day) 598	12.5
current use	431	
past history	167	
PRIMARY NEOPLASMS		
One primary only	3384	71
First of two primaries	216	4.5
Second primary	757	15.9
Third primary	161	3.4
Fourth primary	36	0.8
Fifth primary	10	0.2
Sixth primary	6	0.1
Seventh primary	1	0.02
Eighth primary	1	0.02
Benign neoplasms	200	4.2

^{*}Includes malignant, in-situ, selected benign cases, newly diagnosed, recurrent and diagnostic workup cases
Note: In 2016, the cancer registry stopped collecting consults/second opinions and benign salivary gland tumors.

COMPARISON OF 2016 WFBMC, STATE AND NATIONAL DATA

	WF	ВМС	NORTH	CAROLINA	USA		
PRIMARY SITE	CASES	PERCENT	CASES	PERCENT	CASES	PERCENT	
Lung	537	14.5	8,768	15.5	224,390	13.3	
Breast	391	10.5	8,263	14.6	249,260	14.8	
Oral cavity, pharynx	228	6.2	1,506	2.7	48,330	2.9	
Melanoma of skin	226	6.1	2,684	4.8	76,380	4.5	
Colorectal	225	6.1	4,586	8.1	134,490	8	
Prostate	222	6	7,704	13.6	180,890	10.7	
Leukemia	189	5.1	1,408	2.5	60,140	3.6	
Kidney, renal pelvis	188	5.1	2,039	3.6	62,700	3.7	
NH Lymphoma	168	4.5	2,088	3.7	72,580	4.3	
Pancreas	147	4	1,467	2.6	53,070	3.2	
Uterus	119	3.2	1,614	2.9	60,050	3.6	
Thyroid	114	3.1	1,393	2.5	64,300	3.8	
Bladder	114	3.1	2,489	4.4	76,960	4.6	
Brain, CNS	80	2.2	747	1.3	23,770	1.4	
Multiple myeloma	76	2.1	865	1.5	30,330	1.8	
Liver, intrahepatic bile duct	65	1.8	905	1.6	39,230	2.3	
Larynx	53	1.4	528	0.9	13,430	0.8	
Stomach	52	1.4	777	1.4	26,370	1.6	
Esophagus	50	1.4	547	1	16,910	1	
Connective Tissue	49	1.3	376	0.7	12,310	0.7	
Ovary	41	1.1	727	1.3	22,280	1.3	
Small intestine	28	0.8	343	0.6	10,090	0.6	
Cervix	27	0.7	385	0.7	12,990	0.8	
All other sites	321	8.7	4,276	7.6	113,960	6.8	
Total Cases	3710	100	56,485	100	1,685,210	100	

NOTE: Includes newly diagnosed invasive cancer cases (includes bladder in-situ cases). Excludes basal and squamous cell skin cancers, in-situ (except for bladder), benign neoplasms, non-analytic cases and diagnostic workups.

WFBMC—exact figures

NC—estimated numbers from NC Central Cancer Registry Facts and Figures 2016

USA—estimated numbers from American Cancer Society Cancer Facts and Figures 2016

PRIMARY SITE DISTRIBUTION 2016

Site	Total	Cla	ass of Ca	ase*			Ge	ender, Rad	e, and E	thnicity			
		А	NA	С	w	hite	b	lack	ot	other hispar			
					male	female	male	female	male	female		female	
Total Cases	4765	4094	468	203	2055	1917	284	294	50	41	51	73	
Oral cavity, pharynx	266	236	21	9	156	79	17	4	5	2	2	1	
lip	10	10	0	0	6	4	0	0	0	0	0	0	
tongue	87	75	9	3	57	20	4	2	2	1	0	1	
gum	13	13	0	0	8	4	1	0	0	0	0	0	
floor of mouth	19	19	0	0	10	5	2	0	1	1	0	0	
palate	12	10	1	1	4	8	0	0	0	0	0	0	
other mouth	24	22	2	0	13	11	0	0	0	0	0	0	
salivary, malignant	21	17	4	0	12	8	1	0	0	0	0	0	
tonsil	46	40	2	4	25	12	5	1	1	0	2	0	
oropharynx	15	13	2	0	8	5	1	1	0	0	0	0	
nasopharynx	6	5	1	0	3	1	1	0	1	0	0	0	
pyriform sinus	4	3	0	1	3	1	0	0	0	0	0	0	
hypopharynx	8	8	0	0	6	0	2	0	0	0	0	0	
other oral cavity	1	1	0	0	1	0	0	0	0	0	0	0	
Digestive system	773	622	92	59	354	265	53	56	12	2	13	18	
esophagus	69	51	2	16	54	10	2	0	1	0	0	0	
stomach	65	54	3	8	29	23	4	7	0	1	1	2	
small intestine	33	28	3	2	13	12	4	0	2	0	1	1	
colon	225	159	59	7	86	88	15	27	1	1	4	3	
rectosigmoid	21	18	2	1	11	10	0	0	0	0	0	0	
rectum	63	50	9	4	32	21	6	4	0	0	0	0	
anus/anal canal	21	14	1	6	8	7	1	3	0	0	0	2	
liver	74	65	5	4	36	17	6	3	5	0	6	1	
gallbladder	9	7	2	0	4	3	0	0	0	0	0	2	
biliary	26	25	0	1	13	7	2	2	1	0	0	1	
pancreas	163	147	6	10	66	65	13	10	2	0	1	6	
other digestive	4	4	0	0	2	2	0	0	0	0	0	0	
-		615	46	24	337	244	49	40	3	4	4	4	
Respiratory system nasal cavity	685	9	0	0	6	244	49	0	0	0	0	0	
sinuses	7	6	1	0	3	3	1	0	0	0	0	0	
larynx	70	55	12	3	44	15	4	4	1	0	1	1	
lung-non small cell	509	465	27	17	240	188	39	31	2	3	3	3	
lung-small cell	82	73	6	3	38	34	4	5	0	1	0	0	
thymus	6	6	0	0	4	2	0	0	0	0	0	0	
trachea	2	1	0	1	2	0	0	0	0	0	0	0	
Pleura / Med / Heart	6	6	0	0	4	1	0	1	0	0	0	0	
Bone	21	17	2	2	11	7	1	0	1	0	0	1	
Hematopoietic system		295	43	11	152	122	33	21	6	1	6	8	
multiple myeloma	89	76	10	3	35	28	13	8	0	1	2	2	
lymphoid leukemia	69	59	9	1	27	28	7	4	3	0	0	0	
myeloid leukemia	139	120	14	5	63	42	13	9	3	0	3	6	
other/leukemia	10	10	0	0	5	5	0	0	0	0	0	0	
CMPD,MDS	36	24	10	2	18	17	0	0	0	0	1	0	
other	6	6	0	0	4	2	0	0	0	0	0	0	

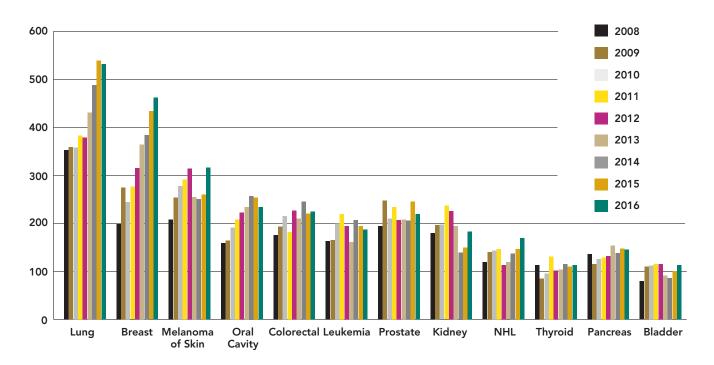
Site	Total	Cla	ss of Cas	e*			Gen	der, Race	and Eth	nnicity		
		А	NA	С	wł	nite	bla	ck	oth	ner	hispa	nic
					male	female	male	female	male	female	male f	
Skin	405	348	22	35	264	129	1	5	1	0	3	2
melanoma	336	319	17	0	215	114	0	2	1	0	2	2
other skin	36	29	5	2	21	10	1	3	0	0	1	0
mets SCCa/BCCa	33	0	0	33	28	5	0	0	0	0	0	0
Peripheral Nerves	1	0	0	1	0	1	0	0	0	0	0	0
Retroperitoneum	19	17	2	0	5	11	1	1	0	0	0	1
Connective tissue	58	49	7	2	36	15	1	4	0	0	0	2
Breast	527	467	49	11	2	420	0	74	0	16	0	15
Female genital system	267	230	14	23	0	227	0	30	0	4	0	6
vulva	35	29	2	4	0	26	0	8	0	1	0	0
vagina	5	2	0	3	0	4	0	1	0	0	0	0
cervix	32	27	2	3	0	24	0	5	0	2	0	1
uterus	128	124	4	0	0	112	0	13	0	0	0	3
ovary, malignant	46	41	5	0	0	42	0	2	0	0	0	2
ovary, borderline	13	0	0	13	0	12	0	1	0	0	0	0
other female	8	7	1	0	0	7	0	0	0	1	0	0
Male genital system	305	249	52	4	225	0	63	0	7	0	10	0
penis	7	7	0	0	5	0	1	0	0	0	1	0
prostate	275	222	49	4	201	0	61	0	6	0	7	0
testis	17	15	2	0	13	0	1	0	1	0	2	0
other male	6	5	1	0	6	0	0	0	0	0	0	0
Urinary system	371	322	42	7	219	86	25	22	6	6	4	3
kidney	197	185	9	3	112	44	15	15	4	3	1	3
renal pelvis	10	7	3	0	3	5	1	0	0	1	0	0
ureter	10	9	1	0	7	1	0	1	0	1	0	0
bladder	146	114	28	4	93	33	9	6	2	0	3	0
other urinary	8	7	1	0	4	3	0	0	0	1	0	0
Еуе	37	35	0	2	18	15	0	2	1	0	1	0
Brain, CNS	231	206	24	1	94	111	10	7	4	0	3	2
brain, malignant	89	80	8	1	40	40	2	3	3	0	0	1
brain, benign	142	126	16	0	54	71	8	4	1	0	3	1
Thyroid/Endocrine	170	150	17	3	54	84	5	17	1	2	1	6
thyroid	122	114	6	2	32	69	2	12	0	1	0	6
adrenal	4	4	0	0	0	0	1	2	0	0	1	0
other, malignant	1	1	0	0	1	0	0	0	0	0	0	0
other, benign	43	31	11	1	21	15	2	3	1	1	0	0
Lymphoma	222	188	31	3	99	82	21	10	2	1	4	3
NH Lymphoma	198	171	25	2	90	73	19	8	2	1	4	1
Hodgkins disease	24	17	6	1	9	9	2	2	0	0	0	2
Unknown Primary	44	36	3	5	19	17	3	0	1	3	0	1
III-defined	8	6	1	1	6	1	1	0	0	0	0	0

^{*}Class of Case: A=analytic, newly diagnosed; NA=non-analytic, first seen with recurrent disease; C=diagnostic workup, Reportable by Agreement per Cancer Committee, squamous intraepithelial neoplasia grade III

Note: Numbers include Wake Forest Baptist Medical Center main campus, provider-based clinics (Elkin, Lexington, Mt. Airy), Statesville practice, Davie Medical Center, Medical Plaza-Clemmons

Note: In 2016, the cancer registry stopped collecting consults/second opinions and benign salivary gland tumors.

COMPARISON OF WFBMC MOST PREVALENT SITES BY YEAR newly diagnosed cases





Published Abstracts:

CBB = *Cancer Biology and Biochemistry Program*

CPC = *Cancer Prevention and Control Program*

CRP = Clinical Research Program

TPR = Tumor Progression and Recurrence Program

- Abla O, Ribeiro RC, Testi AM, Montesinos P, Creutzig U, Sung L, Di Giuseppe G, Stephens D, Feusner JH, Powell BL(CRP), Hasle H, et al. Predictors of thrombohemorrhagic early death in children and adolescents with t(15;17)-positive acute promyelocytic leukemia treated with ATRA and chemotherapy. Ann Hematol. 2017.
- Ahmed T, Koch AL, Isom S, Klepin HD(CRP), Bishop JM, Ellis LR, Berenzon D, Howard D(CRP), Lyerly S, Powell BL(CRP), Pardee TS(CRP). Outcomes and changes in code status of patients with acute myeloid leukemia undergoing induction chemotherapy who were transferred to the intensive care unit. Leuk Res. 2017;62: 51-55.
- Alexander PM, Caudell DL(CRP), Kucera GL(CBB), Pladna KM, Pardee TS(CRP). The novel phospholipid mimetic KPC34 is highly active against preclinical models of Philadelphia chromosome positive acute lymphoblastic leukemia. PLoS One. 2017;12(6): e0179798. PMC5482463.
- 4. Alistar A(CRP), Zhang W(TPR), Desnoyer R, Klepin HD(CRP), Hawkins G(TPR), Clark C(CRP), Miller L(TPR), Pardee TS(CRP), D'Agostino R, Jr.(CPC), Topaloglu U, Pasche B(CRP), et al. Safety and tolerability of the first-in-class agent CPI-613 in combination with modified FOLFIRINOX in patients with metastatic pancreatic cancer: a single-centre, open-label, doseescalation, phase 1 trial. Lancet Oncol. 2017. PMC5635818.
- Allen S, DeRoche A, Adams L, Slocum KV, Clark CJ(CRP), Fino NF, Shen P(CRP). Effect of epidural compared to patientcontrolled intravenous analgesia on outcomes for patients undergoing liver resection for neoplastic disease. J Surg Oncol. 2017. PMC5400729.
- Andrews RN, Metheny-Barlow LJ(TPR), Peiffer AM(CRP), Hanbury DB, Tooze JA(CPC), Bourland JD(CRP), Hampson RE, Deadwyler SA(CBB), Cline JM(TPR). Cerebrovascular Remodeling and Neuroinflammation is a Late Effect of Radiation-Induced Brain Injury in Non-Human Primates. Radiat Res. 2017. PMC5508216.
- Apple AC, Ryals AJ, Alpert KI, Wagner LI(CPC), Shih PA, Dokucu M, Cella D, Penedo FJ, Voss JL, Wang L. Subtle hippocampal deformities in breast cancer survivors with reduced episodic memory and self-reported cognitive concerns. Neuroimage Clin. 2017;14: 685-691. PMC5369871.
- Arcury TA(CPC), Chen H, Laurienti PJ, Howard TD, Barr DB, Mora DC, Quandt SA. Farmworker and Non-Farmworker Latino Immigrant Men in North Carolina Have High Levels of Specific Pesticide Urinary Metabolites. Arch Environ Occup Health. 2017: 0.
- Arcury TA(CPC), Jensen A, Mann M, Sandberg JC(CPC), Wiggins MF, Talton JW, Hall MA, Quandt SA. Providing Health

- Information to Latino Farmworkers: The Case of the Affordable Care Act. J Agromedicine. 2017.
- Arcury TA(CPC), Laurienti PJ, Talton JW, Chen H, Howard TD, Barr DB, Mora DC, Quandt SA. Pesticide Urinary Metabolites Among Latina Farmworkers and Non-Farmworkers in North Carolina. J Occup Environ Med. 2017.
- Armstrong AJ, Halabi S, Healy P, Alumkal JJ, Winters C, Kephart J, Bitting RL(CRP), Hobbs C, Soleau CF, Beer TM, Slottke R, et al. Phase II trial of the PI3 kinase inhibitor buparlisib (BKM-120) with or without enzalutamide in men with metastatic castration resistant prostate cancer. Eur J Cancer. 2017.
- Atala A(CRP). Advancing the Translation of Stem Cells to Medicine. Stem Cells Transl Med. 2017;6(1): 1-2. PMC5442745.
- Atala A(CRP). Urological Tissue Cultures. J Urol. 2017;197(2s): S15-s16.
- Atala A(CRP). Re: AKT-Mediated Stabilization of Histone Methyltransferase WHSC1 Promotes Prostate Cancer Metastasis. J Urol. 2017;198(3): 485-487.
- Atala A(CRP), McAllister TN. Transforming the Approach to Cell-Based Therapies. Stem Cells Transl Med. 2017;6(5): 1305-1306. PMC5442717.
- Atkins HM, Caudell DL(CRP), Hutchison AR, LeGrande AC, Kock ND. Abdominal Wall Endometriosis in a Rhesus Macaque (Macaca mulatta). Comp Med. 2017;67(3): 277-280. PMC5482520.
- Ayala-Peacock DN, Attia A, Braunstein SE, Tatter SB(CRP), Isom S, Watabe K(TPR), Ruiz J(CRP), McTyre E, Peiffer AM(CRP), Lucas JT, Jr., Chan MD(CRP), et al. Prediction of new brain metastases after radiosurgery: validation and analysis of performance of a multi-institutional nomogram. J Neurooncol. 2017.
- Azagba S, Baskerville NB, Foley K(CPC). Susceptibility to cigarette smoking among middle and high school e-cigarette users in Canada. Prev Med. 2017;103: 14-19.
- Bahrami M, Laurienti PJ, Quandt SA, Talton J, Pope CN, Summers P, Burdette JH, Chen H, Liu J, Arcury TA(CPC), Simpson SL, et al. The Impacts of Pesticide and Nicotine Exposures on Functional Brain Networks in Latino Immigrant workers. Neurotoxicology. 2017.
- Balaji S, Zhou Y, Opara EC, Soker S(TPR). Combinations of Activin A or Nicotinamide with the Pancreatic Transcription Factor PDX1 Support Differentiation of Human Amnion Epithelial Cells Toward a Pancreatic Lineage. Cell Reprogram. 2017. PMC5563920.

- Balhouse BN, Patterson L, Schmelz EM, Slade DJ, Verbridge SS(TPR). N-(3-oxododecanoyl)-L-homoserine lactone interactions in the breast tumor microenvironment: Implications for breast cancer viability and proliferation in vitro. PLoS One. 2017;12(7): e0180372. PMC5503244.
- Basuli D, Tesfay L, Deng Z, Paul B, Yamamoto Y, Ning G, Xian W, McKeon F, Lynch M, Miller LD(TPR), Hegde P, et al. Iron addiction: a novel therapeutic target in ovarian cancer. Oncogene. 2017. PMC5540148.
- Beal EW, Lyon E, Kearney J, Wei L, Ethun CG, Black SM, Dillhoff M, Salem A, Weber SM, Shen P(CRP), Poultsides G, et al. Evaluating the American College of Surgeons National Surgical Quality Improvement project risk calculator: results from the U.S. Extrahepatic Biliary Malignancy Consortium. HPB (Oxford). 2017.
- 24. Beets MW, Glenn Weaver R, Turner-McGrievy G, Saunders RP, Webster CA, Moore JB(CPC), Brazendale K, Chandler J. Evaluation of a statewide dissemination and implementation of physical activity intervention in afterschool programs: a nonrandomized trial. Transl Behav Med. 2017.
- Beets MW, Weaver RG, Turner-McGrievy G, Huberty J, Moore JB(CPC), Ward DS, Freedman DA, Beighle A. Two-Year Healthy Eating Outcomes: An RCT in Afterschool Programs. Am J Prev Med. 2017. PMC556251.
- 26. Berlin JD, Feng Y, Catalano P, Abbruzzese JL, Philip PA, McWilliams RR, Lowy AM, Benson Iii AB, Blackstock AW(CRP). An Intergroup Randomized Phase II Study of Bevacizumab or Cetuximab in Combination with Gemcitabine and in Combination with Chemoradiation in Patients with Resected Pancreatic Carcinoma: A Trial of the ECOG-ACRIN Cancer Research Gr. Oncology. 2017.
- Bhatt NB, Pandya DN, Xu J, Tatum D, Magda D, Wadas TJ(CBB). Evaluation of macrocyclic hydroxyisophthalamide ligands as chelators for zirconium-89. PLoS One. 2017;12(6): e0178767. PMC5456358.
- Bhutiani N, Grizzle WE, Galandiuk S, Otali D, Dryden GW, Egilmez NK, McNally LR(CRP). Noninvasive Imaging of Colitis Using Multispectral Optoacoustic Tomography. J Nucl Med. 2017;58(6): 1009-1012. PMC5450363.
- Birbrair A, Borges IDT, Gilson Sena IF, Almeida GG, da Silva Meirelles L, Goncalves R, Mintz A(CBB), Delbono O(TPR). How Plastic Are Pericytes?. Stem Cells Dev. 2017. PMC5512298.
- Birbrair A, Sattiraju A, Zhu D, Zulato G, Batista I, Nguyen VT, Messi ML, Solingapuram Sa, Marini FC(TPR), Delbono O(TPR), Mintz A(CBB). Novel Peripherally Derived Neural-Like Stem Cells as Therapeutic Carriers for Treating Glioblastomas. Stem Cells Transl Med. 2017;6(2): 471-481. PMC5442817.
- Blume LC, Patten T, Eldeeb K, Leone-Kabler S, Ilyasov AA, Keegan BM, O'Neal JE, Bass CE, Hantgan RR, Lowther WT(CBB), Selley DE, et al. Cannabinoid Receptor Interacting Protein 1a Competition with beta-Arrestin for CB1 Receptor Binding Sites. Mol Pharmacol. 2017;91(2): 75-86. PMC5267523.
- Borges I, Sena I, Azevedo P, Andreotti J, Almeida V, Paiva A, Santos G, Guerra D, Prazeres P, Mintz A(CBB), Silva LSB, et al. Lung as a Niche for Hematopoietic Progenitors. Stem Cell Rev. 2017.

- Brinkley TE, Leng X, Nicklas BJ, Kritchevsky SB, Ding J, Kitzman DW, Hundley WG(CPC). Racial differences in circulating levels of the soluble receptor for advanced glycation endproducts in middle-aged and older adults. Metabolism. 2017;70: 98-106. PMC5396843.
- Brown CL, Skelton JA(CPC). Opportunities and Cautions in the Use of Commercially Delivered Weight-Management Programs for Children and Adolescents. J Pediatr. 2017.
- Buettner S, Ethun CG, Poultsides G, Tran T, Idrees K, Isom CA, Weiss M, Fields RC, Krasnick B, Shen P(CRP), Salem A, et al. Surgical Site Infection Is Associated with Tumor Recurrence in Patients with Extrahepatic Biliary Malignancies. J Gastrointest Surg. 2017.
- Buettner S, van Vugt JLA, Gaspersz MP, Coelen RJS, Roos E, Labeur TA, Margonis GA, Ethun CG, Shen P(CRP), Poultsides G, Tran T, et al. Survival after resection of perihilar cholangiocarcinoma in patients with lymph node metastases. HPB (Oxford). 2017.
- Burstein HJ, Krilov L, Aragon-Ching JB, Baxter NN, Chiorean EG, Chow WA, De Groot JF, Devine SM, Winkfield KM(CPC), El-Deiry WS, Epstein AS, et al. Clinical Cancer Advances 2017: Annual Report on Progress Against Cancer From the American Society of Clinical Oncology. J Clin Oncol. 2017: Jco2016715.
- ackowski FC, Eber MR, Rhee J, Decker AM, Yumoto K, Berry JE, Lee E, Shiozawa Y(TPR), Jung Y, Aguirre-Ghiso J, Taichman RS. Mer Tyrosine Kinase Regulates Disseminated Prostate Cancer Cellular Dormancy. J Cell Biochem. 2017;118(4): 891-902. PMC5296338.
- Carlos RC, Sicks JD, Chang GJ, Lyss AP, Stewart TL, Sung L, Weaver KE(CPC). Capacity for Cancer Care Delivery Research in National Cancer Institute Community Oncology Research Program Community Practices: Availability of Radiology and Primary Care Research Partners. J Am Coll Radiol. 2017.
- Carlsen AT, Briggs K, Hall AR(CBB), Tabard-Cossa V. Solid-state nanopore localization by controlled breakdown of selectively thinned membranes. Nanotechnology. 2017;28(8): 085304. PMC5408306.
- Carpenter RL, Metheny-Barlow L(TPR), Zhu D, Pasche B(CRP), Debinski W(TPR), Watabe K(TPR), Chan M(CRP), Qasem S(CRP), Xing F, Liu Y, Lo HW(TPR), et al. Combined inhibition of AKT and HSF1 suppresses breast cancer stem cells and tumor growth. Oncotarget. 2017.
- Chen X, Shi X, Hilakivi-Clarke L, Shajahan-Haq AN, Clarke R, Xuan J(TPR). PSSV: a novel pattern-based probabilistic approach for somatic structural variation identification. Bioinformatics. 2017;33(2): 177-183. PMC5254081.
- 43. Chen X, Wu H, Park CM, Poole TH, Keceli G, Devarie-Baez NO, Tsang AW(TPR), Lowther WT(CBB), Poole LB(CBB), King SB(CBB), Furdui CM(CBB), et al. Discovery of Heteroaromatic Sulfones As a New Class of Biologically Compatible Thiol-Selective Reagents. ACS Chem Biol. 2017.
- 44. Chlebowski RT, Aragaki AK, Anderson GL, Thomson CA, Manson JE, Simon MS, Howard BV, Rohan TE, Vitolins MZ(CPC), Lane D, Barrington W, et al. Low-Fat Dietary Pattern and Breast Cancer Mortality in the Women's Health Initiative Randomized Controlled Trial. J Clin Oncol. 2017: Jco2016720. PMC5578391.

- Cook KL(CBB), Givan EC, Mayton HM, Parekh RR, Taylor R, Walker SL. Using the agricultural environment to select better surrogates for foodborne pathogens associated with fresh produce. Int J Food Microbiol. 2017;262: 80-88.
- Cook KL(CBB), Soto-Pantoja DR(CBB). UPRegulation of CD47 by the endoplasmic reticulum stress pathway controls anti-tumor immune responses. Biomark Res. 2017;5: 26. PMC5557514.
- Cooper WO, Guillamondegui O, Hines OJ, Hultman CS, Kelz RR, Shen P(CRP), Spain DA, Sweeney JF, Moore IN, Hopkins J, Horowitz IR, et al. Use of Unsolicited Patient Observations to Identify Surgeons With Increased Risk for Postoperative Complications. JAMA Surg. 2017.
- Coutermarsh-Ott SL, Broadway KM, Scharf BE, Allen IC(TPR). Effect of Salmonella enterica serovar Typhimurium VNP20009 and VNP20009 with restored chemotaxis on 4T1 mouse mammary carcinoma progression. Oncotarget. 2017. PMC5464893.
- Crandall CJ, Manson JE, Hohensee C, Horvath S, Wactawski-Wende J, LeBlanc ES, Vitolins MZ(CPC), Nassir R, Sinsheimer JS. Association of genetic variation in the tachykinin receptor 3 locus with hot flashes and night sweats in the Women's Health Initiative Study. Menopause. 2017;24(3): 252-261. PMC5327841.
- Danhauer SC(CPC), Addington EL, Sohl SJ(CPC), Chaoul A, Cohen L. Review of yoga therapy during cancer treatment. Support Care Cancer. 2017;25(4): 1357-1372.
- Datta M, Shaw EG(CPC), Lesser GJ(CRP), Case LD(CRP), Vitolins MZ(CPC), Schneider C, Frizzell B, Sullivan C(CRP), Lively M(TPR), Franzmann E, Hu JJ. A Randomized Double-Blind Placebo-Controlled Trial of Fruit and Vegetable Concentrates on Intermediate Biomarkers in Head and Neck Cancer. Integr Cancer Ther. 2017: 1534735416. PMC5501769.
- Davies BM, Smith J, Rikabi S, Wartolowska K, Morrey M, French A, MacLaren R, Williams D, Bure K, Atala A(CRP), Mathur A, et al. A quantitative, multi-national and multi-stakeholder assessment of barriers to the adoption of cell therapies. J Tissue Eng. 2017;8: 2041731417. PMC5557158.
- Dean TC, Yang M, Liu M, Grayson JM(TPR), DeMartino AW, Day CS, Lee J, Furdui CM(CBB), Bierbach U(CBB). Human Serum Albumin-Delivered [Au(PEt3)]+ Is a Potent Inhibitor of T Cell Proliferation. ACS Med Chem Lett. 2017;8(5): 572-576. PMC5430400.
- Deep G(CBB), Kumar R, Nambiar DK, Jain AK, Ramteke AM, Serkova NJ, Agarwal C, Agarwal R. Silibinin inhibits hypoxiainduced HIF-1alpha-mediated signaling, angiogenesis and lipogenesis in prostate cancer cells: In vitro evidence and in vivo functional imaging and metabolomics. Mol Carcinog. 2017;56(3): 833-848. PMC5637733.
- Devarasetty M, Skardal A, Cowdrick K, Marini F(TPR), Soker S(TPR). Bioengineered Submucosal Organoids for In Vitro Modeling of Colorectal Cancer. Tissue Eng Part A. 2017.
- Devarasetty M, Wang E, Soker S(TPR), Skardal A. Mesenchymal stem cells support growth and organization of host-liver colorectal-tumor organoids and possibly resistance to chemotherapy. Biofabrication. 2017;9(2): 021002.
- Dheeraj A, Rigby CM, O'Bryant CL, Agarwal C, Singh RP, Deep G(CBB), Agarwal R. Silibinin Treatment Inhibits the Growth of Hedgehog Inhibitor-Resistant Basal Cell Carcinoma Cells

- via Targeting EGFR-MAPK-Akt and Hedgehog Signaling. Photochem Photobiol. 2017. PMC5500419.
- DiMemmo LM, Cameron Varano A, Haulenbeek J, Liang Y, Patel K, Dukes MJ, Zheng S, Hubert M, Piccoli SP, Kelly DF(CBB).
 Real-time observation of protein aggregates in pharmaceutical formulations using liquid cell electron microscopy. Lab Chip. 2017;17(2): 315-322. PMC5507349.
- 59. Dias Moura Prazeres PH, Sena IFG, Borges IDT, de Azevedo PO, Andreotti JP, de Paiva AE, de Almeida VM, de Paula Guerra, Delbono O(TPR), Mintz A(CBB), Birbair A, et al. Pericytes are heterogeneous in their origin within the same tissue. Dev Biol. 2017;427(1): 6-11.
- Dohm A, McTyre ER, Chan MD(CRP), Fan C, Isom S, Bourland JD(CRP), Mott RT, Cramer CK, Tatter SB(CRP), Laxton AW. Early or late radiotherapy following gross or subtotal resection for atypical meningiomas: Clinical outcomes and local control. J Clin Neurosci. 2017.
- 61. Dohm A, McTyre ER, Okoukoni C, Watabe K(TPR), Tatter SB(CRP), Xing F, Ruiz J(CRP), Munley MT(CRP), Qasem S(CRP), Lo HW(TPR), Chan MD(CRP), et al. Staged Stereotactic Radiosurgery for Large Brain Metastases: Local Control and Clinical Outcomes of a One-Two Punch Technique. Neurosurgery. 2017.
- Donzelli S, Goetz M, Schmidt K, Wolters M, Stathopoulou K, Diering S, Prysyazhna O, Polat V, Scotcher J, King SB(CBB), Subramanian H,. Oxidant sensor in the cGMP-binding pocket of PKGlalpha regulates nitroxyl-mediated kinase activity. Sci Rep. 2017;7(1): 9938. PMC5577323.
- Dorrell RD, Vermillion SA, Clark CJ(CRP). Feasibility of real-time location systems in monitoring recovery after major abdominal surgery. Surg Endosc. 2017.
- Douglas TA, Cemazar J, Balani N, Sweeney DC, Schmelz EM, Davalos RV(CRP). A feasibility study for enrichment of highly-aggressive cancer subpopulations by their biophysical properties via dielectrophoresis enhanced with synergistic fluid flow. Electrophoresis. 2017. PMC5572319.
- 65. Eisfeld AK, Kohlschmidt J, Schwind S, Nicolet D, Blachly JS, Orwick S, Shah C, Bainazar M, Kroll KW, Powell BL(CRP), Carroll AJ, et al. Mutations in the CCND1 and CCND2 genes are frequent events in adult patients with t(8;21)(q22;q22) acute myeloid leukemia. Leukemia. 2017. PMC5462855.
- 66. Eisfeld AK, Mrozek K, Kohlschmidt J, Nicolet D, Orwick S, Walker CJ, Kroll KW, Blachly JS, Carroll AJ, Powell BL(CRP), Bloomfield CD, The mutational oncoprint of recurrent cytogenetic abnormalities in adult patients with de novo acute myeloid leukemia. Leukemia. 2017. PMC5628133.
- Eldridge BN, Xing F, Fahrenholtz CD, Singh RN(CBB). Evaluation of multiwalled carbon nanotube cytotoxicity in cultures of human brain microvascular endothelial cells grown on plastic or basement membrane. Toxicol In Vitro. 2017;41: 223-231. PMC5479712.
- 68. Espeland MA, Carmichael O, Hayden K, Neiberg RH, Newman AB, Keller JN, Wadden TA, Rapp SR(CRP), Hill JO, Horton ES, Johnson KC, et al. Long-term Impact of Weight Loss Intervention on Changes in Cognitive Function: Exploratory Analyses from the Action for Health in Diabetes Randomized Controlled Clinical Trial. J Gerontol A Biol Sci Med Sci. 2017.

- Espeland MA, Luchsinger JA, Baker LD, Neiberg R, Kahn SE, Arnold SE, Wing RR, Blackburn GL, Bray G, Evans M, Rapp SR(CRP), et al. Effect of a long-term intensive lifestyle intervention on prevalence of cognitive impairment. Neurology. 2017. PMC5440245.
- Ethun CG, Le N, Lopez-Aguiar AG, Pawlik TM, Poultsides G, Tran T, Idrees K, Isom CA, Fields RC, Shen P(CRP), Weber SM, et al. Pathologic and Prognostic Implications of Incidental versus Nonincidental Gallbladder Cancer: A 10-Institution Study from the United States Extrahepatic Biliary Malignancy Consortium. Am Surg. 2017;83(7): 679-686.
- Ethun CG, Lopez-Aguiar AG, Pawlik TM, Poultsides G, Idrees K, Fields RC, Weber SM, Cho C, Martin RC, Shen P(CRP), Maithel SK, et al. Distal Cholangiocarcinoma and Pancreas Adenocarcinoma: Are They Really the Same Disease? A 13-Institution Study from the US Extrahepatic Biliary Malignancy Consortium and the Central Pancreas Consortium. J Am Coll Surg. 2017;224(4): 406-413.
- 72. Ethun CG, Postlewait LM, Le N, Pawlik TM, Buettner S, Poultsides G, Tran T, Idrees K, Isom CA, Shen P(CRP), Jin LX, et al. Association of Optimal Time Interval to Re-resection for Incidental Gallbladder Cancer With Overall Survival: A Multi-Institution Analysis From the US Extrahepatic Biliary Malignancy Consortium. JAMA Surg. 2017;152(2): 143-149.
- Ethun CG, Postlewait LM, Le N, Pawlik TM, Buettner S, Poultsides G, Tran T, Idrees K, Isom CA, Shen P(CRP), Jin LX, et al. A Novel Pathology-Based Preoperative Risk Score to Predict Locoregional Residual and Distant Disease and Survival for Incidental Gallbladder Cancer: A 10-Institution Study from the U.S. Extrahepatic Biliary Malignancy Consortium. Ann Surg Oncol. 2017;24(5): 1343-1350.
- 74. Ethun CG, Postlewait LM, Le N, Pawlik TM, Poultsides G, Tran T, Idrees K, Isom CA, Fields RC, Shen P(CRP), Weber SM, et al. Routine port-site excision in incidentally discovered gallbladder cancer is not associated with improved survival: A multi-institution analysis from the US Extrahepatic Biliary Malignancy Consortium. J Surg Oncol. 2017.
- 75. Fang Y, Wang J, Wang G, Zhou C, Wang P, Zhao S, Zhao S, Huang S, Su W, Jiang P, Sun P(TPR), et al. Inactivation of p38 MAPK contributes to stem cell-like properties of non-small cell lung cancer. Oncotarget. 2017;8(16): 26702-2671. PMC5432291.
- Fanning KM, Pfisterer B, Davis AT, Presley TD, Williams IM, Wasserman DH, Cline JM(TPR), Kavanagh K. Changes in microvascular density differentiate metabolic health outcomes in monkeys with prior radiation exposure and subsequent skeletal muscle ECM remodeling. Am J Physiol Regul Integr Comp Physiol. 2017: ajpregu.00. PMC5625275.
- Faries MB, Thompson JF, Cochran AJ, Andtbacka RH, Mozzillo N, Zager JS, Jahkola T, Bowles TL, Testori A, Levine EA(CRP), Hoekstra HJ, et al. Completion Dissection or Observation for Sentinel-Node Metastasis in Melanoma. N Engl J Med. 2017;376(23): 2211-2222. PMC5548388.
- 78. Farris M, McTyre ER, Cramer CK, Hughes R, Randolph DM, 2nd, Tatter SB(CRP), Bourland JD(CRP), Ruiz J(CRP), Watabe K(TPR), Zhou X(TPR), Chan MD(CRP), et al. Brain Metastasis Velocity: A Novel Prognostic Metric Predictive of Overall Survival and Freedom From Whole-Brain Radiation Therapy After Distant

- Brain Failure Following Upfront Radiosurgery Alone. Int J Radiat Oncol Biol Phys. 2017;98(1): 131-141.
- Fenaux P, Giagounidis A, Selleslag D, Beyne-Rauzy O, Mittelman M, Muus P, Nimer SD, Hellstrom-Lindb, Powell BL(CRP), Guerci-Bresler, Sekeres MA, et al. Clinical characteristics and outcomes according to age in lenalidomide-treated patients with RBC transfusion-dependent lower-risk MDS and del(5q). J Hematol Oncol. 2017;10(1): 131. PMC5485496.
- Feng X, Matsuo K, Zhang T, Hu Y, Mays AC, Browne JD, Zhou X(TPR), Sullivan CA(CRP). MicroRNA Profiling and Target Genes Related to Metastasis of Salivary Adenoid Cystic Carcinoma. Anticancer Res. 2017;37(7): 3473-3481.
- Ford C, Chang S, Vitolins MZ(CPC), Fenton JI, Howard BV, Rhee JJ, Stefanick M, Chen B, Snetselaar L, Urrutia R, Frazier-Wood AC. Evaluation of diet pattern and weight gain in postmenopausal women enrolled in the Women's Health Initiative Observational Study. Br J Nutr. 2017: 1-10.
- 82. Freedman RA, Seisler DK, Foster JC, Sloan JA, Lafky JM, Kimmick GG, Klepin HD(CRP), Cohen HJ, Winer EP, Hudis CA, Partridge AH, et al. Risk of acute myeloid leukemia and myelodysplastic syndrome among older women receiving anthracycline-based adjuvant chemotherapy for breast cancer on Modern Cooperative Group Trials (Alliance A151511). Breast Cancer Res Treat. 2017;161(2): 363-373. PMC5226883.
- 83. Galanis E, Anderson SK, Miller CR, Sarkaria JN, Jaeckle K, Buckner JC, Ligon KL, Ballman KV, Moore DF, Jr., Lesser GJ(CRP), Loboda A, et al. Phase I/II Trial of Vorinostat Combined with Temozolomide and Radiation Therapy for Newly Diagnosed Glioblastoma: Final Results of Alliance N0874/ABTC 02. Neuro Oncol. 2017.
- Gandotra S, Dotson T, Lamar Z(CRP), Bellinger C(CRP).
 Endobronchial Ultrasound Transbronchial Needle Aspiration for the Diagnosis of Lymphoma. J Bronchology Interv Pulmonol. 2017.
- Garcia PA, Kos B, Rossmeisl JH, Jr.(CRP), Pavliha D, Miklavcic D, Davalos RV(CRP). Predictive therapeutic planning for irreversible electroporation treatment of spontaneous malignant glioma. Med Phys. 2017;44(9): 4968-4980.
- Garg PK, Nazih R, Wu Y, Singh R(CBB), Garg S. 4-11C-Methoxy N-(2-Diethylaminoethyl) Benzamide: A Novel Probe to Selectively Target Melanoma. J Nucl Med. 2017;58(5): 827-832.
- Garland M, Hsu FC, Shen P(CRP), Clark CJ(CRP). Optimal Modified Frailty Index Cutoff in Older Gastrointestinal Cancer Patients. Am Surg. 2017;83(8): 860-865.
- Geng K, Shin DC, Song D, Hampson RE, Deadwyler SA(CBB), Berger TW, Marmarelis VZ. Mechanism-Based and Input-Output Modeling of the Key Neuronal Connections and Signal Transformations in the CA3-CA1 Regions of the Hippocampus. Neural Comput. 2017: 1-35.
- Gilmore BL, Liang Y, Winton CE, Patel K, Karageorge V, Varano AC, Dearnaley W, Sheng Z, Kelly DF(CBB). Molecular Analysis of BRCA1 in Human Breast Cancer Cells Under Oxidative Stress. Sci Rep. 2017;7: 43435. PMC5338271.
- Gnjatic S, Bronte V, Brunet LR, Butler MO, Disis ML, Galon J, Hakansson LG, Hanks BA, Karanikas V, Miller LD(TPR),

- Butterfield LH,. Identifying baseline immune-related biomarkers to predict clinical outcome of immunotherapy. J Immunother Cancer. 2017;5: 44. PMC5432988.
- Godwin RC, Gmeiner WH(CBB), Salsbury FR(CBB). All-Atom Molecular Dynamics Comparison of Disease-Associated Zinc Fingers. J Biomol Struct Dyn. 2017: 1-30.
- Godwin RC, Melvin RL, Gmeiner WH(CBB), Salsbury FR, Jr.(CBB). Binding Site Configurations Probe the Structure and Dynamics of the Zinc Finger of NEMO (NF-kappaB Essential Modulator). Biochemistry. 2017;56(4): 623-633.
- Goere D, Passot G, Gelli M, Levine EA(CRP), Bartlett DL, Sugarbaker PH, Glehen O. Complete cytoreductive surgery plus HIPEC for peritoneal metastases from unusual cancer sites of origin: results from a worldwide analysis issue of the Peritoneal Surface Oncology Group International (PSOGI). Int J Hyperthermia. 2017: 1-35.
- Gottesman RF, Schneider AL, Zhou Y, Coresh J, Green E, Gupta N, Knopman DS, Mintz A(CBB), Rahmim A, Sharrett AR, Wagenknecht LE,. Association Between Midlife Vascular Risk Factors and Estimated Brain Amyloid Deposition. Jama. 2017;317(14): 1443-1450.
- Grayson KM, Blevins LK, Oliver MB, Ornelles D(TPR), Swords WE, Alexander-Miller MA(TPR). Activation-dependent modulation of Streptococcus pneumoniae mediated death in human lymphocytes. Pathog Dis. 2017.
- Gromovsky AD, Schugar RC, Brown AL, Helsley RN, Burrows AC, Ferguson D, Zhang R, Sansbury BE, Parks JS(TPR), Morton RE, Allende DS, et al. Delta-5 Fatty Acid Desaturase FADS1 Impacts Metabolic Disease by Balancing Proinflammatory and Proresolving Lipid Mediators. Arterioscler Thromb Vasc Biol. 2017.
- Guo C, Chen Y, Gao W, Chang A, Ye Y, Shen W, Luo Y, Yang S, Sun P(TPR), Xiang R, Li N. Liposomal Nanoparticles Carrying anti-IL6R Antibody to the Tumour Microenvironment Inhibit Metastasis in Two Molecular Subtypes of Breast Cancer Mouse Models. Theranostics. 2017;7(3): 775-788. PMC5327649.
- Guo G, Gong K, Ali S, Ali N, Shallwani S, Hatanpaa KJ, Pan E, Mickey B, Burma S, Zhao D(CRP), Kesari S, et al. A TNF-JNK-Axl-ERK signaling axis mediates primary resistance to EGFR inhibition in glioblastoma. Nat Neurosci. 2017;20(8): 1074-1084. PMC5529219.
- Guo Y, Jiang S, Grena BJB, Kimbrough IF, Thompson EG, Fink Y, Sontheimer H(CRP), Yoshinobu T, Jia X. Polymer Composite with Carbon Nanofibers Aligned during Thermal Drawing as a Microelectrode for Chronic Neural Interfaces. ACS Nano. 2017.
- 100. Haring AP, Sontheimer H(CRP), Johnson BN. Microphysiological Human Brain and Neural Systems-on-a-Chip: Potential Alternatives to Small Animal Models and Emerging Platforms for Drug Discovery and Personalized Medicine. Stem Cell Rev. 2017. PMC5534264.
- 101. Harper AF, Leuthaeuser JB, Babbitt PC, Morris JH, Ferrin TE, Poole LB(CBB), Fetrow JS. An Atlas of Peroxiredoxins Created Using an Active Site Profile-Based Approach to Functionally Relevant Clustering of Proteins. PLoS Comput Biol. 2017;13(2): e1005284. PMC5302317.

- Harris KS, Kerr BA(TPR). Prostate Cancer Stem Cell Markers Drive Progression, Therapeutic Resistance, and Bone Metastasis. Stem Cells Int. 2017;2017: 8629234. PMC5485361.
- 103. Hendrickx W, Simeone I, Anjum S, Mokrab Y, Bertucci F, Finetti P, Curigliano G, Seliger B, Cerulo L, Miller LD(TPR), Delogu LG, et al. Identification of genetic determinants of breast cancer immune phenotypes by integrative genome-scale analysis. Oncoimmunology. 2017;6(2): e1253654. PMC5353940.
- Hohmann E, Wetzler MJ, D'Agostino RB, Jr. (CPC). Research Pearls: The Significance of Statistics and Perils of Pooling. Part 2: Predictive Modeling. Arthroscopy. 2017.
- 105. Holbrook BC, Aycock ST, Machiele E, Clemens E, Gries D, Jorgensen MJ, Hadimani MB, King SB(CBB), Alexander-Miller MA(TPR). An R848 adjuvanted influenza vaccine promotes early activation of B cells in the draining lymph node of nonhuman primate neonates. Immunology. 2017.
- 106. Holbrook BC, D'Agostino RB, Jr.(CPC), Tyler Aycock S, Jorgensen MJ, Hadimani MB, Bruce King S(CBB), Alexander-Miller MA(TPR). Adjuvanting an inactivated influenza vaccine with conjugated R848 improves the level of antibody present at 6months in a nonhuman primate neonate model. Vaccine. 2017;35(45): 6137-6142. PMC5652071.
- 107. Holdhoff M, Ye X, Supko JG, Nabors LB, Desai AS, Walbert T, Lesser GJ(CRP), Read WL, Lieberman FS, Lodge MA, Leal J, et al. Timed sequential therapy of the selective T-type calcium channel blocker mibefradil and temozolomide in patients with recurrent high-grade gliomas. Neuro Oncol. 2017. PMC5464434.
- 108. Holstein SA, Jung SH, Richardson PG, Hofmeister CC, Hurd DD(CRP), Hassoun H, Giralt S, Stadtmauer EA, Weisdorf DJ, Rodriguez Valde, Moreb JS, et al. Updated analysis of CALGB (Alliance) 100104 assessing lenalidomide versus placebo maintenance after single autologous stem-cell transplantation for multiple myeloma: a randomised, double-blind, phase 3 trial. Lancet Haematol. 2017;4(9): e431-e442.
- 109. Hopkins RJ, Duan F, Chiles C(CRP), Greco EM, Gamble GD, Aberle D, Young RP. Reduced Expiratory Flow Rate among Heavy Smokers Increases Lung Cancer Risk. Results from the National Lung Screening Trial-American College of Radiology Imaging Network Cohort. Ann Am Thorac Soc. 2017;14(3): 392-402.
- 110. Houston DK, Tooze JA(CPC), Garcia K, Visser M, Rubin S, Harris TB, Newman AB, Kritchevsky SB. Protein Intake and Mobility Limitation in Community-Dwelling Older Adults: the Health ABC Study. J Am Geriatr Soc. 2017. PMC5555791.
- Howard SP, Krauze A, Chan MD(CRP), Tsien C, Tome WA. The evolving role for re-irradiation in the management of recurrent grade 4 glioma. J Neurooncol. 2017.
- Huang LL, Sutfin EL(CPC), Kowitt S, Patel T, Ranney L, Goldstein AO. Trends and Correlates of Hookah Use Among High School Students in North Carolina. N C Med J. 2017;78(3): 149-155. PMC5570480.
- 113. Hurria A, High KP, Mody L, McFarland Horne F, Escobedo M, Halter J, Hazzard W, Schmader K, Klepin H(CRP), Lee S, Makris UE, et al. Aging, the Medical Subspecialties, and Career Development: Where We Were, Where We Are Going. J Am Geriatr Soc. 2017. PMC5511374.

- 114. Ip EH(CPC), Marshall SA, Arcury TA(CPC), Suerken CK, Trejo G, Skelton JA(CPC), Quandt SA. Child Feeding Style and Dietary Outcomes in a Cohort of Latino Farmworker Families. J Acad Nutr Diet. 2017.
- Ip EH(CPC), Marshall SA, Saldana S, Skelton JA(CPC), Suerken CK, Arcury TA(CPC), Quandt SA. Determinants of Adiposity Rebound Timing in Children. J Pediatr. 2017. PMC5404387.
- 116. Ivey JW, Latouche EL, Richards ML, Lesser GJ(CRP), Debinski W(TPR), Davalos RV(CRP), Verbridge SS(TPR). Enhancing Irreversible Electroporation by Manipulating Cellular Biophysics with a Molecular Adjuvant. Biophys J. 2017;113(2): 472-480. PMC5529610.
- 117. Javidi-Parsijani P, Niu G, Davis M, Lu P, Atala A(CRP), Lu B. No evidence of genome editing activity from Natronobacterium gregoryi Argonaute (NgAgo) in human cells. PLoS One. 2017;12(5): e0177444. PMC5426773.
- 118. Jayaraman S, Chittiboyina S, Bai Y, Abad PC, Vidi PA(CBB), Stauffacher CV, Lelievre SA. The nuclear mitotic apparatus protein NuMA controls rDNA transcription and mediates the nucleolar stress response in a p53-independent manner. Nucleic Acids Res. 2017.
- 119. Ji Z, Su J, Wu D, Peng H, Zhao W, Nlong Zhao B, Zhou X(TPR). Predicting the impact of combined therapies on myeloma cell growth using a hybrid multi-scale agent-based model. Oncotarget. 2017;8(5): 7647-7665. PMC5352350.
- John BA, Said N(TPR). Insights from animal models of bladder cancer: recent advances, challenges, and opportunities. Oncotarget. 2017.
- 121. Johnson A, Severson E, Gay L, Vergilio JA, Elvin J, Suh J, Daniel S, Covert M, Lesser GJ(CRP), Hsu S, Ramkissoon SH,. Comprehensive Genomic Profiling of 282 Pediatric Lowand High-Grade Gliomas Reveals Genomic Drivers, Tumor Mutational Burden, and Hypermutation Signatures. Oncologist. 2017
- 122. Jolly MP, Jordan JH, Melendez GC, McNeal GR, D'Agostino RB, Jr.(CPC), Hundley WG(CPC). Automated assessments of circumferential strain from cine CMR correlate with LVEF declines in cancer patients early after receipt of cardio-toxic chemotherapy. J Cardiovasc Magn Reson. 2017;19(1): 59. PMC5541737.
- 123. Joseph AM, Rothman AJ, Almirall D, Begnaud A, Chiles C(CRP), Cinciripini PM, Fu SS, Graham AL, Lindgren BR, Melzer AC, Ostroff JS, et al. Lung Cancer Screening and Smoking Cessation Clinical Trials: SCALE Collaboration. Am J Respir Crit Care Med. 2017.
- 124. Ju YM, Ahn H, Arenas-Herrera J, Kim C, Abolbashari M, Atala A(CRP), Yoo JJ, Lee SJ. Electrospun vascular scaffold for cellularized small diameter blood vessels: A preclinical large animal study. Acta Biomater. 2017.
- 125. Karagkounis G, Squires MH, 3rd, Melis M, Poultsides GA, Worhunsky D, Jin LX, Fields RC, Levine EA(CRP), Pawlik TM, Votanopoulos KI, Hatzaras I, et al. Predictors and Prognostic Implications of Perioperative Chemotherapy Completion in Gastric Cancer. J Gastrointest Surg. 2017.
- 126. Kast RE, Skuli N, Cos S, Karpel-Massler G, Shiozawa Y(TPR), Goshen R, Halatsch ME. The ABC7 regimen: a new approach to

- metastatic breast cancer using seven common drugs to inhibit epithelial-to-mesenchymal transition and augment capecitabine efficacy. Breast Cancer (Dove Med Press). 2017;9: 495-514. PMC5513700.
- Keim-Malpass J, Mihalko SL, Russell G, Case D(CRP), Miller B, Avis NE(CPC). Problems Experienced by Ovarian Cancer Survivors During Treatment. J Obstet Gynecol Neonatal Nurs. 2017. PMC5576864.
- 128. Key CC, Liu M, Kurtz CL, Chung S, Boudyguina E, Dinh TA, Bashore A, Phelan PE, Freedman BI, Zhu X, Parks JS(TPR), et al. Hepatocyte ABCA1 Deletion Impairs Liver Insulin Signaling and Lipogenesis. Cell Rep. 2017;19(10): 2116-2129. PMC5512440.
- 129. Keyes JD, Parsonage D, Yammani RD, Rogers LAC, Kesty C, Furdui CM(CBB), Nelson KJ, Poole LB(CBB). Endogenous, Regulatory Cysteine Sulfenylation of ERK Kinases in Response to Proliferative Signals. Free Radic Biol Med. 2017. PMC5623068.
- 130. Kim Y, Margonis GA, Prescott JD, Tran TB, Postlewait LM, Maithel SK, Wang TS, Glenn JA, Levine EA(CRP), Votanopoulos KI, Phay JE, et al. Curative Surgical Resection of Adrenocortical Carcinoma: Determining Long-term Outcome Based on Conditional Disease-free Probability. Ann Surg. 2017;265(1): 197-204. PMC4974140.
- 131. Kim Y, Squires MH, Poultsides GA, Fields RC, Weber SM, Votanopoulos KI, Kooby DA, Worhunsky DJ, Levine EA(CRP), Hawkins WG, Pawlik TM, et al. Impact of lymph node ratio in selecting patients with resected gastric cancer for adjuvant therapy. Surgery. 2017.
- 132. Kimmick GG, Major B, Clapp J, Sloan J, Pitcher B, Ballman K, Barginear M, Freedman RA, Artz A, Klepin HD(CRP), Lafky JM, et al. Using ePrognosis to estimate 2-year all-cause mortality in older women with breast cancer: Cancer and Leukemia Group B (CALGB) 49907 and 369901 (Alliance A151503). Breast Cancer Res Treat. 2017. PMC5508575.
- 133. Kinahan KE, Kircher S, Altman J, Rademaker A, Salsman JM(CPC), Didwania A, O'Brien B, Patel AC, Sanford SD. Promoting the Shared-Care Model for Adolescent and Young Adults With Cancer: Optimizing Referrals and Care Coordination With Primary Care Providers. J Natl Compr Canc Netw. 2017;15(1): 38-44. PMC5537736.
- 134. King JL, Reboussin BA, Spangler J(CPC), Cornacchione Ross J(CPC), Sutfin EL(CPC). Tobacco product use and mental health status among young adults. Addict Behav. 2017;77: 67-72.
- 135. Kistler CE, Crutchfield TM, Sutfin EL(CPC), Ranney LM, Berman ML, Zarkin GA, Goldstein AO. Consumers' Preferences for Electronic Nicotine Delivery System Product Features: A Structured Content Analysis. Int J Environ Res Public Health. 2017;14(6). PMC5486299.
- 136. Konstantinidis IT, Chouliaras K, Levine EA(CRP), Lee B, Votanopoulos KI. Frailty Correlates with Postoperative Mortality and Major Morbidity After Cytoreductive Surgery with Hyperthermic Intraperitoneal Chemotherapy. Ann Surg Oncol. 2017.
- 137. Konstantinidis IT, Levine EA(CRP), Chouliaras K, Russell G, Shen P(CRP), Votanopoulos KI. Interval between cytoreductions as a marker of tumor biology in selecting patients for repeat cytoreductive surgery with hyperthermic intraperitoneal chemotherapy. J Surg Oncol. 2017.

- 138. Korthauer LE, Goveas J, Espeland MA, Shumaker SA(CPC), Garcia KR, Tindle H, Salmoirago-Blotcher, Sink KM, Vaughan L, Rapp SR(CRP), Resnick SM, et al. Negative Affect is Associated with Higher Risk of Incident Cognitive Impairment in Nondepressed Postmenopausal Women. J Gerontol A Biol Sci Med Sci. 2017.
- 139. Kudrimoti M, Curtis A, Azawi S, Worden F, Katz S, Adkins D, Bonomi M(CRP), Scott Z, Elder J, Sonis ST, Straube R, et al. Dusquetide: Reduction in oral mucositis associated with enduring ancillary benefits in tumor resolution and decreased mortality in head and neck cancer patients. Biotechnol Rep (Amst). 2017;15: 24-26. PMC5470438.
- 140. Kumar R, Deep G(CBB), Wempe MF, Surek J, Kumar A, Agarwal R, Agarwal C. Procyanidin B2 3,3"-di-O-gallate induces oxidative stress-mediated cell death in prostate cancer cells via inhibiting MAP kinase phosphatase activity and activating ERK1/2 and AMPK. Mol Carcinog. 2017.
- Kurnit KC, Kim GN, Fellman BM, Urbauer DL, Mills GB, Zhang W(TPR), Broaddus RR. CTNNB1 (beta-catenin) mutation identifies low grade, early stage endometrial cancer patients at increased risk of recurrence. Mod Pathol. 2017;30(7): 1032-1041. PMC5493522.
- 142. Kytola V, Grant SC(CRP), Miller LD(TPR), Bitting RL(CRP), Levine EA(CRP), D. Agostino RB J, Foley K(CPC), Pasche B(CRP), Powell BL(CRP), Blackstock W(CRP), Zhang W(TPR), et al. Mutational Landscapes of Smoking-Related Cancers in Caucasians and African Americans: Precision Oncology Perspectives at Wake Forest Baptist Comprehensive Cancer Center. Theranostics. 2017;7(11): 2914-2923. PMC5562225.
- Latouche EL, Sano MB, Lorenzo MF, Davalos RV(CRP), Martin RC, 2nd. Irreversible electroporation for the ablation of pancreatic malignancies: A patient-specific methodology. J Surg Oncol. 2017.
- 144. Leber A, Hontecillas R, Tubau-Juni N, Zoccoli-Rodriguez V, Hulver M, McMillan R, Eden K, Allen IC(TPR), Bassaganya-Riera J. NLRX1 Regulates Effector and Metabolic Functions of CD4+ T Cells. J Immunol. 2017. PMC5340590.
- Lee SG, Parks JS(TPR), Kang HW. Quercetin, a functional compound of onion peel, remodels white adipocytes to brownlike adipocytes. J Nutr Biochem. 2017;42: 62-71.
- Lee Y, Furdui C(CBB), Beamer LJ. Data on the phosphorylation state of the catalytic serine of enzymes in the alpha-Dphosphohexomutase superfamily. Data Brief. 2017;10: 398-405. PMC5192239.
- 147. Lee YF, Miller LD(TPR), Chan XB, Black MA, Pang B, Ong CW, Salto-Tellez M, Liu ET, Desai KV. Erratum to: JMJD6 is a driver of cellular proliferation and motility and a marker of poor prognosis in breast cancer. Breast Cancer Res. 2017;19(1): 42. PMC5369187.
- 148. Leng X, Espeland MA, Manson JE, Stefanick ML, Gower EW, Hayden KM, Limacher MC, Vaughan L, Robinson J, Wallace R, Shumaker SA(CPC), et al. Cognitive Function and Changes in Cognitive Function as Predictors of Incident Cardiovascular Disease: The Women's Health Initiative Memory Study. J Gerontol A Biol Sci Med Sci. 2017.
- Lewis JE, Costantini F, Mims J, Chen X, Furdui C(CBB),
 Boothman DA, Kemp ML. Genome-scale modeling of NADPH-

- driven beta-lapachone sensitization in head and neck squamous cell carcinoma. Antioxid Redox Signal. 2017.
- Li CH, Yen CH, Chen YF, Lee KJ, Fang CC, Zhang X, Lai CC, Huang SF, Lin HK(CBB), Arthur Chen YM. Characterization of the GNMT-HectH9-PREX2 tripartite relationship in the pathogenesis of hepatocellular carcinoma. Int J Cancer. 2017;140(10): 2284-2297.
- 151. Li F, Zhao Y, Mao C, Kong Y, Ming X(CRP). RGD-Modified Albumin Nanoconjugates for Targeted Delivery of a Porphyrin Photosensitizer. Mol Pharm. 2017;14(8): 2793-2804.
- 152. Li J, Gu Z, Pan Y, Wang S, Chen H, Zhang H, Chen W, Chen YQ(CBB). Dietary supplementation of alpha-linolenic acid induced conversion of n-3 LCPUFAs and reduced prostate cancer growth in a mouse model. Lipids Health Dis. 2017;16(1): 136. PMC5505143.
- 153. Li L, Zheng H, Huang Y, Huang C, Zhang S, Tian J, Li P, Sood AK, Zhang W(TPR), Chen K. DNA methylation signatures and coagulation factors in the peripheral blood leucocytes of epithelial ovarian cancer. Carcinogenesis. 2017.
- 154. Li QQ, Hsu I, Sanford T, Railkar R, Balaji N, Sourbier C, Vocke C, Balaji KC(CRP), Agarwal PK. Protein kinase D inhibitor CRT0066101 suppresses bladder cancer growth in vitro and xenografts via blockade of the cell cycle at G2/M. Cell Mol Life Sci. 2017.
- Li W, Lucioni T, Li R, Bonin K, Cho SS, Guthold M(CBB).
 Stretching single fibrin fibers hampers their lysis. Acta Biomater. 2017.
- 156. Liang X, Margolis KL, Hendryx M, Reeves K, Wassertheil-Smoller S, Weitlauf J, Danhauer SC(CPC), Chlebowski RT, Caan B, Qi L, Lane D, et al. Effect of depression before breast cancer diagnosis on mortality among postmenopausal women. Cancer. 2017. PMC5544561.
- Liang Y, Dearnaley WJ, Varano AC, Winton CE, Gilmore BL, Alden NA, Sheng Z, Kelly DF(CBB). Structural analysis of BRCA1 reveals modification hotspot. Sci Adv. 2017;3(9): e1701386. PMC5606707.
- Liu K, Beck D, Thoms JAI, Liu L, Zhao W, Pimanda JE, Zhou X(TPR). Annotating function to differentially expressed LincRNAs in myelodysplastic syndrome using a network-based method. Bioinformatics. 2017;33(17): 2622-2630.
- 159. Liu M, Barton ES, Jennings RN, Oldenburg DG, Whirry JM, White DW, Grayson JM(TPR). Unsupervised learning techniques reveal heterogeneity in memory CD8+ T cell differentiation following acute, chronic and latent viral infections. Virology. 2017;509: 266-279.
- 160. Liu M, Chung S, Shelness GS, Parks JS(TPR). Hepatic ABCA1 deficiency is associated with delayed apolipoprotein B secretory trafficking and augmented VLDL triglyceride secretion. Biochim Biophys Acta. 2017;1862(10 Pt A): 1035-1043.
- Liu Y, Reynolds LM, Ding J, Hou L, Lohman K, Young T, Cui W, Huang Z, Grenier C, Parks JS(TPR), Stunnenberg HG,. Blood monocyte transcriptome and epigenome analyses reveal loci associated with human atherosclerosis. Nat Commun. 2017;8(1): 393. PMC5577184.
- Long D, Wu H, Tsang AW(TPR), Poole LB(CBB), Yoza BK, Wang X, Vachharajani V, Furdui CM(CBB), McCall CE. The Oxidative

- State of Cysteine Thiol 144 Regulates the SIRT6 Glucose Homeostat. Sci Rep. 2017;7(1): 11005. PMC5591240.
- 163. Lu P, Li H, Li N, Singh RN(CBB), Bishop CE, Chen X, Lu B. MEX3C interacts with adaptor-related protein complex 2 and involves in miR-451a exosomal sorting. PLoS One. 2017;12(10): e0185992. PMC5628917.
- Lu Y, Shi XF, Salsbury FR, Jr. (CBB), Derreumaux P. Small static electric field strength promotes aggregation-prone structures in amyloid-beta(29-42). J Chem Phys. 2017;146(14): 145101.
- Lucas AR, Levine BJ, Avis NE(CPC). Posttreatment trajectories of physical activity in breast cancer survivors. Cancer. 2017. PMC5498227.
- Luo J, Liu L, Venkateswaran S, Song Q, Zhou X(TPR). RPI-Bind: a structure-based method for accurate identification of RNAprotein binding sites. Sci Rep. 2017;7(1): 614. PMC5429624.
- Lycan T, Hansen K, Miller D(CPC). Impact of Curriculum Content on Resident Attitudes Towards Cancer Care. J Cancer Educ. 2017;32(2): 280-282.
- Ma S, Murphy TW, Lu C(TPR). Microfluidics for genome-wide studies involving next generation sequencing. Biomicrofluidics. 2017;11(2): 021501. PMC5346105.
- 169. Maggiore RJ, Dale W, Hurria A, Klepin HD(CRP), Chapman A, Dotan E, Mohile SG, Naeim A, Gajra A, Buss MK. Hematology-Oncology Fellows' Training in Geriatrics and Geriatric Oncology: Findings From an American Society of Clinical Oncology-Sponsored National Survey. J Oncol Pract. 2017: Jop2017022.
- 170. Manson JE, Aragaki AK, Rossouw JE, Anderson GL, Prentice RL, LaCroix AZ, Chlebowski RT, Howard BV, Thomson CA, Shumaker SA(CPC), Lewis CE, et al. Menopausal Hormone Therapy and Long-term All-Cause and Cause-Specific Mortality: The Women's Health Initiative Randomized Trials. Jama. 2017;318(10): 927-938.
- 171. Mantha S, Goldman DA, Devlin SM, Lee JW, Zannino D, Collins M, Douer D, Iland HJ, Powell BL(CRP), Stein EM, Appelbaum FR, et al. Determinants of fatal bleeding during induction therapy for acute promyelocytic leukemia in the ATRA era. Blood. 2017. PMC5374291.
- 172. Mauney C, Rogers L, Harris R, Daniel L(CBB), Devarie-Baez N, Wu H, Furdui C(CBB), Poole LB(CBB), Perrino F(CBB), Hollis T(CBB). The SAMHD1 dNTP triphosphohydrolase is controlled by a redox switch. Antioxid Redox Signal. 2017.
- 173. McKay JT, Haro MA, Daly CA, Yammani RD, Pang B, Swords WE, Haas KM(TPR). PD-L2 Regulates B-1 Cell Antibody Production against Phosphorylcholine through an IL-5-Dependent Mechanism. J Immunol. 2017. PMC5587397.
- 174. McKay WH, McTyre ER, Okoukoni C, Watabe K(TPR), Ruiz J(CRP), Munley MT(CRP), Qasem S(CRP), Lo HW(TPR), Xing F, Tatter SB(CRP), Chan MD(CRP), et al. Repeat stereotactic radiosurgery as salvage therapy for locally recurrent brain metastases previously treated with radiosurgery. J Neurosurg. 2017: 1-9.
- 175. McTyre E, Helis CA, Farris M, Wilkins L, Sloan D, Tatter SB(CRP), Bourland JD(CRP), Xing F, Munley MT(CRP), Watabe K(TPR), Chan MD(CRP), et al. Emerging Indications for Fractionated Gamma Knife Radiosurgery. Neurosurgery. 2017;80(2): 210-216. PMC5017892.

- 176. McTyre E, Lucas JT, Helis C, Farris M, Soike M, Mott R, Laxton AW, Tatter SB(CRP), Lesser GJ(CRP), Lo HW(TPR), Chan MD(CRP), et al. Outcomes for Anaplastic Glioma Treated With Radiation Therapy With or Without Concurrent Temozolomide. Am J Clin Oncol. 2017.
- 177. McTyre ER, Johnson AG, Ruiz J(CRP), Isom S, Lucas JT, Jr., Hinson WH, Watabe K(TPR), Laxton AW, Tatter SB(CRP), Chan MD(CRP). Predictors of neurologic and nonneurologic death in patients with brain metastasis initially treated with upfront stereotactic radiosurgery without whole-brain radiation therapy. Neuro Oncol. 2017. PMC5464318.
- 178. Meinersmann RJ, Ladely SR, Plumblee JR, Cook KL(CBB), Thacker E. Prevalence of mcr-1 in the Cecal Contents of Food Animals in the United States. Antimicrob Agents Chemother. 2017;61(2). PMC5278715.
- 179. Melendez GC, Sukpraphrute B, D'Agostino RB, Jr.(CPC), Jordan JH, Klepin HD(CRP), Ellis L, Lamar Z(CRP), Weaver KE(CPC), Lesser G(CRP), Burke GL, Hundley WG(CPC), et al. Frequency of Left Ventricular End-Diastolic Volume-Mediated Declines in Ejection Fraction in Patients Receiving Potentially Cardiotoxic Cancer Treatment. Am J Cardiol. 2017. PMC5406277.
- Melvin RL, Gmeiner WH(CBB), Salsbury FR(CBB). All-atom MD indicates ion-dependent behavior of therapeutic DNA polymer. Phys Chem Chem Phys. 2017;19(33): 22363-2237. PMC5600158.
- 181. Melvin RL, Gmeiner WH(CBB), Salsbury FR, Jr.(CBB). All-Atom MD Predicts Magnesium-Induced Hairpin in Chemically Perturbed RNA Analog of F10 Therapeutic. J Phys Chem B. 2017;121(33): 7803-7812.
- Melvin RL, Xiao J, Godwin RC, Berenhaut KS, Salsbury FR(CBB).
 Visualizing correlated motion with HDBSCAN clustering. Protein Sci. 2017.
- Mercadal B, Arena CB, Davalos RV(CRP), Ivorra A. Avoiding nerve stimulation in irreversible electroporation: a numerical modeling study. Phys Med Biol. 2017.
- 184. Merrill AY, Brown DR, Klepin HD(CRP), Levine EA(CRP), Howard-Mcnatt M(CRP). Outcomes after Mastectomy and Lumpectomy in Octogenarians and Nonagenarians with Early-Stage Breast Cancer. Am Surg. 2017;83(8): 887-894.
- 185. Miklovic T, Latouche EL, DeWitt MR, Davalos RV(CRP), Sano MB. A Comprehensive Characterization of Parameters Affecting High-Frequency Irreversible Electroporation Lesions. Ann Biomed Eng. 2017.
- 186. Miller DP, Jr.(CPC), Weaver KE(CPC), Case LD(CRP), Babcock D, Lawler D, Denizard-Thompson N, Pignone MP, Spangler JG(CPC). Usability of a Novel Mobile Health iPad App by Vulnerable Populations. JMIR Mhealth Uhealth. 2017;5(4): e43. PMC5405290.
- Mogal H, Vermilion SA, Dodson R, Hsu FC, Howerton R, Shen P(CRP), Clark CJ(CRP). Modified Frailty Index Predicts Morbidity and Mortality After Pancreaticoduodenectomy. Ann Surg Oncol. 2017.
- 188. Mondschein RJ, Kanitkar A, Williams CB, Verbridge SS(TPR), Long TE. Polymer structure-property requirements for stereolithographic 3D printing of soft tissue engineering scaffolds. Biomaterials. 2017;140: 170-188.

- Moore JB(CPC). The Times They Are a-Changin'. J Public Health Manag Pract. 2017;23(2): 95.
- 190. Moore JB(CPC), Beets MW, Brazendale K, Blair SN, Pate RR, Andersen LB, Anderssen SA, Grontved A, Hallal PC, Kordas K, Kriemler S, et al. Associations of Vigorous-intensity Physical Activity with Biomarkers in Youth. Med Sci Sports Exerc. 2017. PMC5472198.
- 191. Morgan Hughey S, Kaczynski AT, Child S, Moore JB(CPC), Porter D, Hibbert J. Green and lean: Is neighborhood park and playground availability associated with youth obesity? Variations by gender, socioeconomic status, and race/ethnicity. Prev Med. 2017;95 Suppl: S101-s108.
- 192. Mozhui K, Snively BM, Rapp SR(CRP), Wallace RB, Williams RW, Johnson KC. Genetic Analysis of Mitochondrial Ribosomal Proteins and Cognitive Aging in Postmenopausal Women. Front Genet. 2017;8: 127. PMC5613226.
- 193. Murphy SV, Skardal A, Song L, Sutton K, Haug R, Mack DL, Jackson J, Soker S(TPR), Atala A(CRP). Solubilized Amnion Membrane Hyaluronic Acid Hydrogel Accelerates Full-Thickness Wound Healing. Stem Cells Transl Med. 2017.
- 194. Nazli SA, Loeser RF, Chubinskaya S, Willey JS(CPC), Yammani RR. High fat-diet and saturated fatty acid palmitate inhibits IGF-1 function in chondrocytes. Osteoarthritis Cartilage. 2017. PMC5565687.
- 195. Nelson KJ, Perkins A, Van Swearingen AE, Hartman S, Brereton AE, Parsonage D, Salsbury FR, Jr. (CBB), Karplus PA, Poole LB(CBB). Experimentally Dissecting the Origins of Peroxiredoxin Catalysis. Antioxid Redox Signal. 2017.
- 196. Nguyen NM, de Oliveira Andrade F, Jin L, Zhang X, Macon M, Cruz MI, Benitez C, Wehrenberg B, Yin C, Xuan J(TPR), Hilakivi-Clarke. Maternal intake of high n-6 polyunsaturated fatty acid diet during pregnancy causes transgenerational increase in mammary cancer risk in mice. Breast Cancer Res. 2017;19(1): 77. PMC5494892.
- 197. Nishii K, Brodin E, Renshaw T, Weesner R, Moran E, Soker S(TPR), Sparks JL. Shear Stress Upregulates Regeneration-Related Immediate Early Genes in Liver Progenitors in 3D ECM-like Microenvironments. J Cell Physiol. 2017.
- 198. O'Connor SC, Mogal H, Russell G, Ethun C, Fields RC, Jin L, Hatzaras I, Vitiello G, Idrees K, Isom CA, Shen P(CRP), et al. The Effects of Travel Burden on Outcomes After Resection of Extrahepatic Biliary Malignancies: Results from the US Extrahepatic Biliary Consortium. J Gastrointest Surg. 2017.
- 199. JY, Tanami Y, Teixido-Tura G, Chugh AR, Redheuil A, Liu CY, Hundley WG(CPC), Lima J, et al. Aortic Arch Pulse Wave Velocity Assessed by Magnetic Resonance Imaging as a Predictor of Incident Cardiovascular Events: The MESA (Multi-Ethnic Study of Atherosclerosis). Hypertension. 2017. PMC5612667.
- Omar I, Rom O, Aviram M, Cohen-Daniel L, Gebre AK, Parks JS(TPR), Berger M. Slfn2 mutation-induced loss of T cell quiescence leads to elevated de novo sterol synthesis. Immunology. 2017. PMC5629436.
- Page BR, Wang EC, White L, McTyre E, Peiffer A, Alistar A(CRP), Mu F, Loganathan A, Bourland JD(CRP), Tatter SB(CRP), Chan

- MD(CRP), et al. Gamma Knife radiosurgery for brain metastases from gastrointestinal primary. J Med Imaging Radiat Oncol. 2017
- Pandya DN, Bhatt N, Yuan H, Day CS, Ehrmann BM, Wright M, Bierbach U(CBB), Wadas TJ(CBB). Zirconium tetraazamacrocycle complexes display extraordinary stability and provide a new strategy for zirconium-89-based radiopharmaceutical development. Chem Sci. 2017;8(3): 2309-2314. PMC5363373.
- Panigrahi GK, Deep G(CBB). Exosomes-based biomarker discovery for diagnosis and prognosis of prostate cancer. Front Biosci (Landmark Ed). 2017;22: 1682-1696.
- 204. Papaioannou D, Nicolet D, Volinia S, Mrozek K, Yan P, Bundschuh R, Carroll AJ, Kohlschmidt J, Blum W, Powell BL(CRP), Uy GL, et al. Prognostic and biologic significance of long non-coding RNA profiling in younger adults with cytogenetically normal acute myeloid leukemia. Haematologica. 2017. PMC5541873.
- 205. Papaioannou D, Shen C, Nicolet D, McNeil B, Bill M, Karunasiri M, Burke MH, Ozer HG, Yilmaz SA, Powell BL(CRP), Behbehani GK, et al. Prognostic and biological significance of the proangiogenic factor EGFL7 in acute myeloid leukemia. Proc Natl Acad Sci U S A. 2017;114(23): E4641-e464. PMC5468639.
- 206. Park S, Guo Y, Jia X, Choe HK, Grena B, Kang J, Park J, Lu C(TPR), Canales A, Chen R, Yim YS, et al. One-step optogenetics with multifunctional flexible polymer fibers. Nat Neurosci. 2017;20(4): 612-619. PMC5374019.
- Pendergraft SS, Sadri-Ardekani H, Atala A(CRP), Bishop CE.
 Three-dimensional testicular organoid: a novel tool for the study
 of human spermatogenesis and gonadotoxicity in vitrodagger.
 Biol Reprod. 2017;96(3): 720-732.
- 208. 2Pereyra AS, Wang ZM, Messi ML, Zhang T, Wu H, Register TC, Forbes E, Devarie-Baez NO, Files DC, Furdui C(CBB), Delbono O(TPR), et al. BDA-410 Treatment Reduces Body Weight and Fat Content by Enhancing Lipolysis in Sedentary Senescent Mice. J Gerontol A Biol Sci Med Sci. 2017.
- Pignone M, Miller DP, Jr. (CPC). Using Outreach to Improve Colorectal Cancer Screening. Jama. 2017;318(9): 799-800.
- Poorman CE, Postlewait LM, Ethun CG, Tran TB, Prescott JD, Pawlik TM, Wang TS, Glenn J, Levine EA(CRP), Shenoy R, Phay JE, et al. Blood Transfusion and Survival for Resected Adrenocortical Carcinoma: A Study from the United States Adrenocortical Carcinoma Group. Am Surg. 2017;83(7): 761-768.
- Powell BL(CRP), Morgan OTC. Sepsis + ptosis = an unusual diagnosis. BMJ Case Rep. 2017;2017.
- 212. Prabhakaran J, Solingapuram Sai KK, Zanderigo F, Rubin-Falcone H, Jorgensen MJ, Kaplan JR, Tooke KI, Mintz A(CBB), Mann JJ, Kumar JS. In vivo evaluation of [18F]FECIMBI-36, an agonist 5-HT2A/2C receptor PET radioligand in nonhuman primate. Bioorg Med Chem Lett. 2017;27(1): 21-23. PMC5348621.
- 213. Prabhakaran J, Zanderigo F, Sai KKS, Rubin-Falcone H, Jorgensen MJ, Kaplan JR, Mintz A(CBB), Mann JJ, Kumar JSD. Radiosynthesis and in Vivo Evaluation of [11C]A1070722, a High Affinity GSK-3 PET Tracer in Primate Brain. ACS Chem Neurosci. 2017. PMC5559324.

- Prim PM, Kim HS, Shapiro LE, Lee JS, Kaan JH, Jackson JD, Yoo JJ, Atala A(CRP), Lee SJ. In vitro skin expansion: Wound healing assessment. Wound Repair Regen. 2017.
- 215. Progovac AM, Chang YF, Chang CH, Matthews KA, Donohue JM, Scheier MF, Habermann EB, Kuller LH, Weaver KE(CPC), Chapman BP, Duberstein PR,. Are Optimism and Cynical Hostility Associated with Smoking Cessation in Older Women?. Ann Behav Med. 2017. PMC5554747.
- Quandt SA, Walker FO, Talton JW, Chen H, Arcury TA(CPC).
 Olfactory Function in Latino Farmworkers Over 2 Years:
 Longitudinal Exploration of Subclinical Neurological Effects of Pesticide Exposure. J Occup Environ Med. 2017.
- 217. Rahbar E, Ainsworth HC, Howard TD, Hawkins GA(TPR), Ruczinski I, Mathias R, Seeds MC, Sergeant S, Langefeld, Herrington DM, Chilton FH(CPC), et al. Uncovering the DNA methylation landscape in key regulatory regions within the FADS cluster. PLoS One. 2017;12(9): e0180903. PMC5619705.
- 218. Rapp SR(CRP), Luchsinger JA, Baker LD, Blackburn GL, Hazuda HP, Demos-McDermott KE, Jeffery RW, Keller JN, McCaffery JM, Pajewski NM, Evans M, et al. Effect of a Long-Term Intensive Lifestyle Intervention on Cognitive Function: Action for Health in Diabetes Study. J Am Geriatr Soc. 2017. PMC5435531.
- 219. Read KA, Powell MD(CRP), Baker CE, Sreekumar BK, Ringel-Scaia VM, Bachus H, Martin RE, Cooley ID, Allen IC(TPR), Ballesteros-Tat, Oestreich KJ. Integrated STAT3 and Ikaros Zinc Finger Transcription Factor Activities Regulate Bcl-6 Expression in CD4+ Th Cells. J Immunol. 2017;199(7): 2377-2387.
- Renfrow JJ, Strowd RE, Laxton AW, Tatter SB(CRP), Geer CP, Lesser GJ(CRP). Surgical Considerations in the Optimal Management of Patients with Malignant Brain Tumors. Curr Treat Options Oncol. 2017;18(8): 46.
- 221. Resnick SM, Matsumoto AM, Stephens-Shields AJ, Ellenberg SS, Gill TM, Shumaker SA(CPC), Pleasants DD, Barrett-Connor, Bhasin S, Cauley JA, Cella D, et al. Testosterone Treatment and Cognitive Function in Older Men With Low Testosterone and Age-Associated Memory Impairment. Jama. 2017;317(7): 717-727. PMC5433758.
- 222. Rezaeian AH, Li CF, Wu CY, Zhang X, Delacerda J, You MJ, Han F, Cai Z, Jeong YS, Jin G, Lin HK(CBB), et al. A hypoxiaresponsive TRAF6-ATM-H2AX signalling axis promotes HIF1alpha activation, tumorigenesis and metastasis. Nat Cell Biol. 2017;19(1): 38-51. PMC5441459.
- 223. Rigby CM, Roy S, Deep G(CBB), Guillermo-Lagae R, Jain AK, Dhar D, Orlicky DJ, Agarwal C, Agarwal R. Role of p53 in silibinin-mediated inhibition of ultraviolet B radiation-induced DNA damage, inflammation and skin carcinogenesis. Carcinogenesis. 2017;38(1): 40-50. PMC5219048.
- Rossmeisl JH, Hall-Manning K, Robertson JL, King JN, Davalos RV(CRP), Debinski W(TPR), Elankumaran S. Expression and activity of the urokinase plasminogen activator system in canine primary brain tumors. Onco Targets Ther. 2017;10: 2077-2085. PMC5396930.
- 225. Rothschild DE, Zhang Y, Diao N, Lee CK, Chen K, Caswell CC, Slade DJ, Helm RF, LeRoith T, Li L, Allen IC(TPR). Enhanced Mucosal Defense and Reduced Tumor Burden in Mice with the Compromised Negative Regulator IRAK-M. EBioMedicine. 2017;15: 36-47. PMC5233813.

- 226. Roy DB, Hall AR(CBB). Solid-state nanopore analysis of alcohol-soluble molecules. Analyst. 2017;142(10): 1676-1681.
- 227. Ruan D, He J, Li CF, Lee HJ, Liu J, Lin HK(CBB), Chan CH. Skp2 deficiency restricts the progression and stem cell features of castration-resistant prostate cancer by destabilizing Twist. Oncogene. 2017;36(30): 4299-4310. PMC5532065.
- 228. Rugo HS, Klein P, Melin SA, Hurvitz SA, Melisko ME, Moore A, Park G, Mitchel J, Bageman E, D'Agostino RB, (CPC), Ver Hoeve ES, et al. Association Between Use of a Scalp Cooling Device and Alopecia After Chemotherapy for Breast Cancer. Jama. 2017;317(6): 606-614. PMC5639721.
- 229. Sai KK, Sattiraju A, Almaguel FG, Xuan A, Rideout S, Krishnaswamy RS, Zhang J, Herpai DM, Debinski W(TPR), Mintz A(CBB). Peptide-based PET imaging of the tumor restricted IL13RA2 biomarker. Oncotarget. 2017.
- Sai KKS, Sattiraju A, Almaguel FG, Xuan A(TPR), Rideout S, Krishnaswamy RS, Zhang J, Herpai DM, Debinski W(TPR), Mintz A(CBB). Peptide-based PET imaging of the tumor restricted IL13RA2 biomarker. Oncotarget. 2017;8(31): 50997-5100. PMC5584224.
- Sai KKS, Zachar Z, Bingham PM, Mintz A(CBB). Metabolic PET Imaging in Oncology. AJR Am J Roentgenol. 2017: 1-7.
- Sakai T, Miyazaki T, Shin DM, Kim YS, Qi CF, Fariss R, Munasinghe J, Wang H, Kovalchuk AL, Perrino FW(CBB), Fermaintt CS, et al. DNase-active TREX1 frame-shift mutants induce serologic autoimmunity in mice. J Autoimmun. 2017. PMC5558601.
- Sandler RA, Fetterhoff D, Hampson RE, Deadwyler SA(CBB), Marmarelis VZ. Cannabinoids disrupt memory encoding by functionally isolating hippocampal CA1 from CA3. PLoS Comput Biol. 2017;13(7): e1005624. PMC5521875.
- 234. Sanford SD, Beaumont JL, Snyder MA, Reichek J, Salsman JM(CPC). Clinical research participation among adolescent and young adults at an NCI-designated Comprehensive Cancer Center and affiliated pediatric hospital. Support Care Cancer. 2017. PMC5558782.
- Sastry KS, Chouchane AI, Wang E, Kulik G(TPR), Marincola FM, Chouchane L. Cytoprotective effect of neuropeptides on cancer stem cells: vasoactive intestinal peptide-induced antiapoptotic signaling. Cell Death Dis. 2017;8(6): e2844. PMC5520887.
- Sattiraju A, Sai KKS, Xuan A, Pandya DN, Almaguel FG, Wadas TJ(CBB), Herpai DM, Debinski W(TPR), Mintz A(CBB).
 IL13RA2 targeted alpha particle therapy against glioblastomas. Oncotarget. 2017. PMC5522122.
- 237. Sattiraju A, Xiong X, Pandya DN, Wadas TJ(CBB), Xuan A, Sun Y, Jung Y, Solingapuram Sa, Dorsey JF, Li KC, Mintz A(CBB). Alpha particle enhanced Blood Brain/Tumor Barrier permeabilization in glioblastomas using integrin alpha-v beta-3 targeted liposomes. Mol Cancer Ther. 2017. PMC5628117.
- Seki M, Kimura S, Isobe T, Yoshida K, Ueno H, Nakajima-Takagi Y, Wang C, Lin L, Kon A, Suzuki H, Shiozawa Y(TPR), et al. Recurrent SPI1 (PU.1) fusions in high-risk pediatric T cell acute lymphoblastic leukemia. Nat Genet. 2017.

- 239. Shen P(CRP), Blackham AU, Lewis S, Clark CJ(CRP), Howerton R, Mogal HD, Dodson RM, Russell GB, Levine EA(CRP). Phase II Randomized Trial of Negative-Pressure Wound Therapy to Decrease Surgical Site Infection in Patients Undergoing Laparotomy for Gastrointestinal, Pancreatic, and Peritoneal Surface Malignancies. J Am Coll Surg. 2017. PMC5498990.
- 240. Shenker RF, McTyre ER, Ruiz J(CRP), Weaver KE(CPC), Cramer C, Alphonse-Sullivan NK, Tatter SB(CRP), Petty WJ(CRP), Bonomi MR(CRP), Watabe K(TPR), Chan MD(CRP), et al. The Effects of smoking status and smoking history on patients with brain metastases from lung cancer. Cancer Med. 2017;6(5): 944-952. PMC5430088.
- Shi X, Banerjee S, Chen L, Hilakivi-Clarke L, Clarke R, Xuan J(TPR). CyNetSVM: A Cytoscape App for Cancer Biomarker Identification Using Network Constrained Support Vector Machines. PLoS One. 2017;12(1): e0170482. PMC5266326.
- 242. Siddiqui IA, Kirks RC, Latouche EL, DeWitt MR, Swet JH, Baker EH, Vrochides D, Iannitti DA, Davalos RV(CRP), McKillop IH. High-Frequency Irreversible Electroporation: Safety and Efficacy of Next-Generation Irreversible Electroporation Adjacent to Critical Hepatic Structures. Surg Innov. 2017;24(3): 276-283.
- Sidhu DS, Ruth JD, Lambert G, Rossmeisl JH(CRP). An easy to produce and economical three-dimensional brain phantom for stereotactic computed tomographic-guided brain biopsy training in the dog. Vet Surg. 2017;46(5): 621-630.
- 244. Sigley J, Jarzen J, Scarpinato K, Guthold M(CBB), Pu T, Nelli D, Low J, Bonin K. Diffusion and Binding of Mismatch Repair Protein, MSH2, in Breast Cancer Cells at Different Stages of Neoplastic Transformation. PLoS One. 2017;12(1): e0170414. PMC5268495.
- 245. Simoes IN, Vale P, Soker S(TPR), Atala A(CRP), Keller D, Noiva R, Carvalho S, Peleteiro C, Cabral JM, Eberli D, da Silva CL, et al. Acellular Urethra Bioscaffold: Decellularization of Whole Urethras for Tissue Engineering Applications. Sci Rep. 2017;7: 41934. PMC5292742.
- Skardal A, Murphy SV, Devarasetty M, Mead I, Kang HW, Seol YJ, Shrike Zhang Y, Shin SR, Zhao L, Hall AR(CBB), Atala A(CRP), et al. Multi-tissue interactions in an integrated threetissue organ-on-a-chip platform. Sci Rep. 2017;7(1): 8837. PMC5562747.
- 247. Skorecki KL, Lee JH, Langefeld CD, Rosset S, Tzur S, Wasser WG, Shemer R, Hawkins GA(**TPR**), Divers J, Parekh RS, Li M, et al. A null variant in the apolipoprotein L3 gene is associated with non-diabetic nephropathy. Nephrol Dial Transplant. 2017.
- Sohl SJ(CPC), Dietrich MS, Wallston KA, Ridner SH. A randomized controlled trial of expressive writing in breast cancer survivors with lymphedema. Psychol Health. 2017: 1-17. PMC:5571730.
- Solingapuram Sai KK, Das BC, Sattiraju A, Almaguel FG, Craft S, Mintz A(CBB). Radiolabeling and initial biological evaluation of [18F]KBM-1 for imaging RAR-alpha receptors in neuroblastoma. Bioorg Med Chem Lett. 2017;27(6): 1425-1427.
- Solingapuram Sai KK, Donald Gage H, Almaguel F, Neth B, Hughes TM, Tremblay S, Castellano CA, Cunnane SC, Jorgensen MJ, Craft S, Mintz A(CBB). Automated synthesis of 1-[11C] acetoacetate on a TRASIS AIO module. Appl Radiat Isot. 2017;129: 57-61. PMC5612895.

- Solingapuram Sai KK, Prabhakaran J, Sattiraju A, Mann JJ, Mintz A(CBB), Kumar JSD. Radiosynthesis and evaluation of IGF1R PET ligand [11C]GSK1838705A. Bioorg Med Chem Lett. 2017;27(13): 2895-2897
- Sonawane P, Choi YA, Pandya H, Herpai DM, Fokt I, Priebe W, Debinski W(TPR). Novel Molecular Multilevel Targeted Antitumor Agents. Cancer Transl Med. 2017;3(3): 69-79. PMC5558462.
- Song X, Huang Y, Neuhouser ML, Tinker LF, Vitolins MZ(CPC), Prentice RL, Lampe JW. Dietary long-chain fatty acids and carbohydrate biomarker evaluation in a controlled feeding study in participants from the Women's Health Initiative cohort. Am J Clin Nutr. 2017. PMC5445682.
- Sorscher S, Desnoyers R(CRP), Ouyang K, Ramkissoon S. Li-Fraumeni versus Pseudo-Li-Fraumeni Syndrome: Key Insights for Interpreting Next-Generation Sequencing Reports in Patients with Suspected Cancer Predisposition Syndromes. Oncologist. 2017. PMC5599202.
- 255. Souchek JJ, Davis AL, Hill TK, Holmes MB, Qi B, Singh PK, Kridel SJ(CBB), Mohs AM. Combination treatment with orlistatcontaining nanoparticles and taxanes is synergistic and enhances microtubule stability in taxane-resistant prostate cancer cells. Mol Cancer Ther. 2017. PMC5598554.
- Spolverato G, Bagante F, Ethun CG, Poultsides G, Tran T, Idrees K, Isom CA, Fields RC, Krasnick B, Shen P(CRP), Cho C, et al. Defining the Chance of Statistical Cure Among Patients with Extrahepatic Biliary Tract Cancer. World J Surg. 2017;41(1): 224-231
- Sprague Martinez L, Freeman ER, Winkfield KM(CPC).
 Perceptions of Cancer Care and Clinical Trials in the Black
 Community: Implications for Care Coordination Between
 Oncology and Primary Care Teams. Oncologist. 2017.
 PMC5599206.
- 258. 2Stadler KL, Ruth JD, Pancotto TE, Werre SR, Rossmeisl JH(CRP). Computed Tomography and Magnetic Resonance Imaging Are Equivalent in Mensuration and Similarly Inaccurate in Grade and Type Predictability of Canine Intracranial Gliomas. Front Vet Sci. 2017;4: 157. PMC5622299.
- 259. Starkweather A, Kelly DL, Thacker L, Wright ML, Jackson-Cook CK, Lyon DE. Relationships among psychoneurological symptoms and levels of C-reactive protein over 2 years in women with early-stage breast cancer. Support Care Cancer. 2017;25(1): 167-176. PMC5261966.
- Stub T, Quandt SA, Arcury TA(CPC), Sandberg JC(CPC), Kristoffersen AE. Complementary and conventional providers in cancer care: experience of communication with patients and steps to improve communication with other providers. BMC Complement Altern Med. 2017;17(1): 301. PMC5465600.
- 261. Sultan S, Partin MR, Shah P, LeLaurin J, Freytes IM, Nightingale CL(CPC), Fesperman SF, Curbow BA, Beyth RJ. Barriers and facilitators associated with colonoscopy completion in individuals with multiple chronic conditions: a qualitative study. Patient Prefer Adherence. 2017;11: 985-994. PMC5449171.
- Sun C, Hsieh YP, Ma S, Geng S, Cao Z, Li L, Lu C(TPR). Immunomagnetic separation of tumor initiating cells by screening two surface markers. Sci Rep. 2017;7: 40632. PMC5225414.

- 263. Sun L, Hu L, Cogdell D, Lu L, Gao C, Tian W, Zhang Z, Kang Y, Fleming JB, Zhang W(TPR). MIR506 induces autophagy-related cell death in pancreatic cancer cells by targeting the STAT3 pathway. Autophagy. 2017;13(4): 703-714. PMC5388243.
- 264. Sun Y, Ji P, Chen T, Zhou X(TPR), Yang D, Guo Y, Liu Y, Hu L, Xia D, Liu Y, Zhang W(TPR), et al. MIIP haploinsufficiency induces chromosomal instability and promotes tumour progression in colorectal cancer. J Pathol. 2017;241(1): 67-79. PMC5315452.
- 265. Sun Y, Xiong X, Pandya D, Jung Y, Mintz A(CBB), Hayasaka S, Wadas TJ(CBB), Li KCP. Enhancing tissue permeability with MRI guided preclinical focused ultrasound system in rabbit muscle: From normal tissue to VX2 tumor. J Control Release. 2017;256: 1-8
- Sutfin EL(CPC), Soule EK, McKelvey K, Jenson D. Implications and challenges for implementation of the FDA's final deeming rule for waterpipe tobacco. Tob Control. 2017.
- 267. Tabb KL, Gao C, Hicks PJ, Hawkins GA(TPR), Rotter JI, Chen YI, Guo X, Bowden DW, Lorenzo C, Freedman BI, Palmer ND, et al. Adiponectin isoform patterns in ethnic-specific ADIPOQ mutation carriers: The IRAS family study. Obesity (Silver Spring). 2017. PMC5529227.
- Tezcan O, Caliskan A, Demirtas S, Yavuz C, Kuyumcu M, Nergiz Y, Guzel A, Karahan O, Ari S, Soker S(TPR), Yalinkilic I, et al. Effects of Hyperbaric Oxygen Treatment on Renal System. Iran J Kidney Dis. 2017;11(1): 18-22.
- Theus MH, Brickler T, Meza AL, Coutermarsh-Ott S, Hazy A, Gris D, Allen IC(TPR). Loss of NLRX1 Exacerbates Neural Tissue Damage and NF-kappaB Signaling following Brain Injury. J Immunol. 2017.
- Thompson CL, Powell BL(CRP), Williams SH, Hanya G, Glander KE, Vinyard CJ. Thyroid hormone fluctuations indicate a thermoregulatory function in both a tropical (Alouatta palliata) and seasonally cold-habitat (Macaca fuscata) primate. Am J Primatol. 2017.
- 271. Tran TB, Norton JA, Ethun CG, Pawlik TM, Buettner S, Schmidt C, Beal EW, Hawkins WG, Fields RC, Shen P(CRP), Weber SM, et al. Gallbladder Cancer Presenting with Jaundice: Uniformly Fatal or Still Potentially Curable?. J Gastrointest Surg. 2017.
- 272. Malignant Astrocytes: Strategies Mitigating Tumor Invasion. Neurosci Res. 2017.
- 273. Uy GL, Mandrekar SJ, Laumann K, Marcucci G, Zhao W, Levis MJ, Klepin HD(CRP), Baer MR, Powell BL(CRP), Westervelt P, DeAngelo DJ, et al. A phase 2 study incorporating sorafenib into the chemotherapy for older adults with FLT3-mutated acute myeloid leukemia: CALGB 11001. Blood Adv. 2017;1(5): 331-340. PMC5637402.
- 274. Vega SL, Liu E, Arvind V, Bushman J, Sung HJ, Becker ML, Lelievre S, Kohn J, Vidi PA(CBB), Moghe PV. High-content image informatics of the structural nuclear protein NuMA parses trajectories for stem/progenitor cell lineages and oncogenic transformation. Exp Cell Res. 2017;351(1): 11-23. PMC5303152.
- Vermillion SA, Hsu FC, Dorrell RD, Shen P(CRP), Clark CJ(CRP).
 Modified frailty index predicts postoperative outcomes in older gastrointestinal cancer patients. J Surg Oncol. 2017.

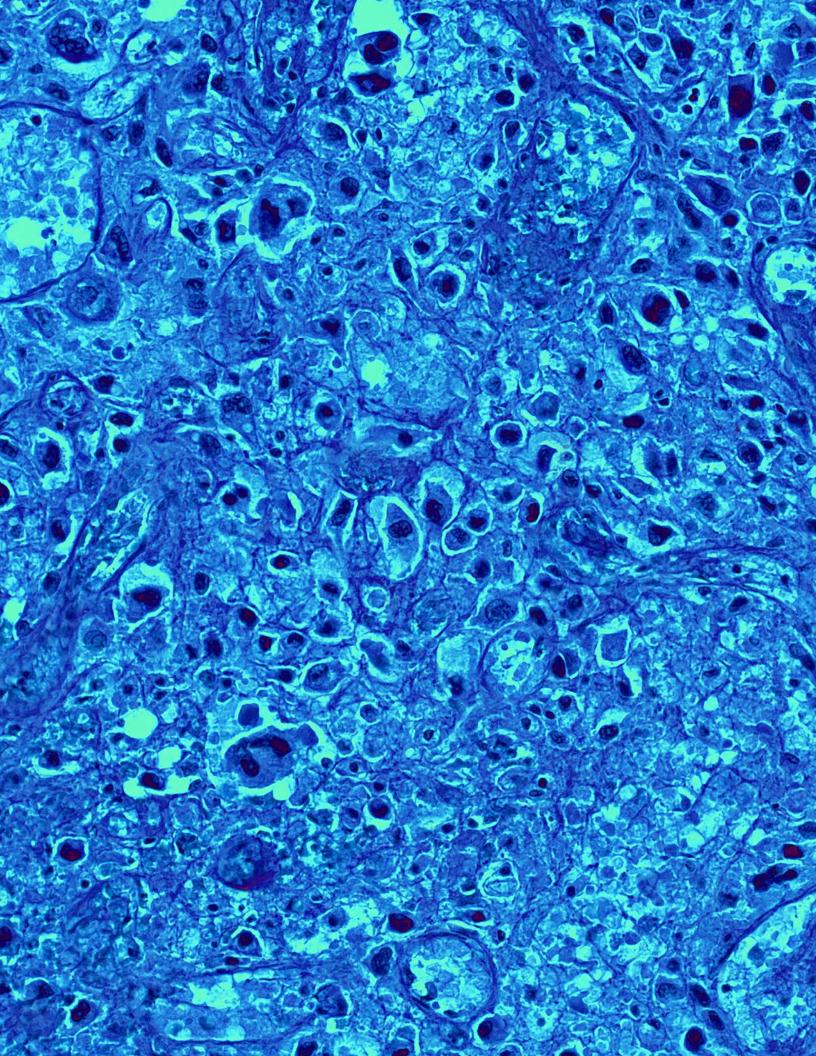
- 276. Vidi PA(CBB), Anderson KA, Chen H, Anderson R, Salvador-Moreno N, Mora DC, Poutasse C, Laurienti PJ, Daniel SS, Arcury TA(CPC). Personal samplers of bioavailable pesticides integrated with a hair follicle assay of DNA damage to assess environmental exposures and their associated risks in children. Mutat Res. 2017;822: 27-33. PMC5607735.
- 277. Vieson MD, Gojmerac AM, Khan D, Dai R, van Duzer JH, Mazitschek R, Caudell DL(CRP), Liao X, Luo XM, Reilly CM. Treatment with a selective histone deacetylase 6 inhibitor decreases lupus nephritis in NZB/W mice. Histol Histopathol. 2017: 11885.
- 278. Vinarov A, Atala A(CRP), Yoo J, Slusarenco R, Zhumataev M, Zhito A, Butnaru D. Cell Therapy for Stress Urinary Incontinence: Present-Day Frontiers. J Tissue Eng Regen Med. 2017.
- 279. Voorhees PM, Gasparetto C, Moore DT, Winans D, Orlowski RZ, Hurd DD(CRP). Final Results of a Phase 1 Study of Vorinostat, Pegylated Liposomal Doxorubicin, and Bortezomib in Relapsed or Refractory Multiple Myeloma. Clin Lymphoma Myeloma Leuk. 2017.
- Vyas D, Baptista PM, Brovold M, Moran E, Brovold M, Gaston B, Booth C, Samuel M, Atala A(CRP), Soker S(TPR). Self-assembled liver organoids recapitulate hepato-biliary organogenesis in vitro. Hepatology. 2017.
- 281. Wagner LI(CPC), Duffecy J, Penedo F, Mohr DC, Cella D. Coping strategies tailored to the management of fear of recurrence and adaptation for E-health delivery: The FoRtitude intervention. Cancer. 2017.
- 282. Wagner LI(CPC), Pugh SL, Small W, Jr., Kirshner J, Sidhu K, Bury MJ, DeNittis AS, Alpert TE, Tran B, Bloom BF, Mai J, et al. Screening for depression in cancer patients receiving radiotherapy: Feasibility and identification of effective tools in the NRG Oncology RTOG 0841 trial. Cancer. 2017;123(3): 485-493. PMC5258778.
- 283. Wagoner KG, Song E, King J, Egan KL, Debinski B, Wolfson M(CPC), Spangler J(CPC), Sutfin EL(CPC). Availability and Placement of Electronic Nicotine Delivery Systems at the Point-of-Sale. Nicotine Tob Res. 2017.
- 284. Wagoner KG, Sutfin EL(CPC), Song E, King JL, Egan KL, Reboussin B, Debinski B, Spangler J(CPC), Wolfson M(CPC). Trends in point-of-sale tobacco marketing around college campuses:Opportunities for enhanced tobacco control efforts. J Am Coll Health. 2017: 0.
- Wajih N, Basu S, Jailwala A, Kim HW, Ostrowski D, Perlegas A, Bolden CA, Buechler NL, Alexander-Miller MA(TPR), Caudell DL(CRP), Kim-Shapiro DB, Potential therapeutic action of nitrite in sickle cell disease. Redox Biol. 2017;12: 1026-1039. PMC5430577.
- 286. Walker CJ, Eisfeld AK, Genutis LK, Bainazar M, Kohlschmidt J, Mrozek K, Carroll AJ, Kolitz JE, Powell BL(CRP), Wang ES, Stone RM, et al. No evidence for microsatellite instability in acute myeloid leukemia. Leukemia. 2017. PMC5462842.
- 287. Wang EC, Huang AJ, Huang KE, McTyre ER, Lo HW(TPR), Watabe K(TPR), Metheny-Barlow L(TPR), Laxton AW, Tatter SB(CRP), Chan MD(CRP), Page BR, et al. Leptomeningeal failure in patients with breast cancer receiving stereotactic radiosurgery for brain metastases. J Clin Neurosci. 2017.

- 288. Wang F, Zahid OK, Swain BE, Parsonage D, Hollis T(CBB), Harvey S, Perrino FW(CBB), Kohli RM, Taylor EW, Hall AR(CBB). Solid-State Nanopore Analysis of Diverse DNA Base Modifications Using a Modular Enzymatic Labeling Process. Nano Lett. 2017.
- Wang L, Habib AA, Mintz A(CBB), Li KC, Zhao D(CRP). Phosphatidylserine-Targeted Nanotheranostics for Brain Tumor Imaging and Therapeutic Potential. Mol Imaging. 2017;16: 1536012117. PMC5470144.
- 290. Wang M, Mao C, Wang H, Ling X, Wu Z, Li Z, Ming X(CRP). Molecular Imaging of P-glycoprotein in Chemoresistant Tumors Using a Dual-Modality PET/Fluorescence Probe. Mol Pharm. 2017;14(10): 3391-3398.
- Wang X, Gu J, Hilakivi-Clarke L, Clarke R, Xuan J(TPR). DM-BLD: differential methylation detection using a hierarchical Bayesian model exploiting local dependency. Bioinformatics. 2017;33(2): 161-168. PMC5254079.
- 292. Ward JW, Smith H, Zeidell A, Diemer P, Baker S, Lee H, Payne MM, Anthony JE, Guthold M(CBB), Jurchescu OD. Solution-Processed Organic and Halide Perovskite Transistors on Hydrophobic Surfaces. ACS Appl Mater Interfaces. 2017.
- 293. Wasson EM, Ivey JW, Verbridge SS(TPR), Davalos RV(CRP). The Feasibility of Enhancing Susceptibility of Glioblastoma Cells to IRE Using a Calcium Adjuvant. Ann Biomed Eng. 2017.
- Weaver KE(CPC), Snively BM, Hogan P, Josephs K, Johnson KC, Coday M, Progovac AM, Cirillo DJ, Ockene JK, Tindle HA. Predictors of Continued Smoking and Interest in Cessation Among Older Female Smokers. J Aging Health. 2017: 8982643166.
- 295. 295. McGrievy GM, Moore JB(CPC), Huberty JL, Ward DS, Beets MW. First year physical activity findings from turn up the HEAT (Healthy Eating and Activity Time) in summer day camps. PLoS One. 2017;12(3): e0173791. PMC5369693.
- 296. Welti LM, Beavers DP, Caan BJ, Sangi-Haghpekar H, Vitolins MZ(CPC), Beavers KM. Weight fluctuation and cancer risk in post-menopausal women: The Women's Health Initiative. Cancer Epidemiol Biomarkers Prev. 2017. PMC5413381.
- Wester A, Devocelle M, Tallant EA(TPR), Chappell MC, Gallagher PE(TPR), Paradisi F. Stabilization of Angiotensin-(1-7) by key substitution with a cyclic non-natural amino acid. Amino Acids. 2017.
- 298. Winford TW, Dorton LH, Browne JD, Chan MD(CRP), Tatter SB(CRP), Oliver ER. Stereotactic Radiosurgical Treatment of Glomus Jugulare Tumors. Otol Neurotol. 2017.
- Winkfield KM(CPC), Flowers CR, Mitchell EP. Making the Case for Improving Oncology Workforce Diversity. Am Soc Clin Oncol Educ Book. 2017;37: 18-22.
- 300. Winkfield KM(CPC), Flowers CR, Patel JD, Rodriguez G, Robinson P, Agarwal A, Pierce L, Brawley OW, Mitchell EP, Head-Smith KT, Hayes DF, et al. American Society of Clinical Oncology Strategic Plan for Increasing Racial and Ethnic Diversity in the Oncology Workforce. J Clin Oncol. 2017: Jco2017731.
- 301. Wu D, Yang X, Peng H, Guo D, Zhao W, Zhao C, Zhou X(TPR). OCIAD2 suppressed tumor growth and invasion via AKT pathway in Hepatocelluar carcinoma. Carcinogenesis. 2017;38(9): 910-919.

- Wu SY, Watabe K(TPR). The roles of microglia/macrophages in tumor progression of brain cancer and metastatic disease. Front Biosci (Landmark Ed). 2017;22: 1805-1829.
- Xiao J, Melvin RL, Salsbury FR(CBB). Mechanistic insights into thrombin's switch between "slow" and "fast" forms. Phys Chem Chem Phys. 2017;19(36): 24522-2453.
- 304. Xu Z, Feng X, Dong J, Wang ZM, Lee J, Furdui C(CBB), Jin JP, Delbono O(TPR), Kritchevsky S, Milligan C(CBB), Zhang T, et al. Cardiac troponin T and fast skeletal muscle denervation in ageing. J Cachexia Sarcopenia Muscle. 2017. PMC5659053.
- 305. Yan H, Zhang R, Oniffrey TM, Chen G, Wang Y, Wu Y, Zhang X, Wang Q, Ma L, Li R, Moore JB(CPC). Associations among Screen Time and Unhealthy Behaviors, Academic Performance, and Well-Being in Chinese Adolescents. Int J Environ Res Public Health. 2017;14(6). PMC5486282.
- 306. Yan H, Zhong L, Jiang Y, Yang J, Deng J, Wei S, Opara E, Atala A(CRP), Mao X, Damaser M, Zhang Y. Controlled release of IGF1 enhances urethral sphincter function and histological structure in the treatment of female stress urinary incontinence in a rodent model. BJU Int. 2017.
- 307. Yang M, Levine EA(CRP), Petty WJ(CRP), D'Agostino RB(CPC), Foley KL(CPC), Grant SC(CRP), Porosnicu M(CRP), Powell BL(CRP), DeYoung B(CRP), Blackstock AW(CRP), Zhang W(TPR), et al. Circulating mutational portrait of cancer: manifestation of aggressive clonal events in both early and late stages. J Hematol Oncol. 2017;10(1): 100. PMC5418716.
- 308. Yang Q, Wang S, Ji Y, Chen H, Zhang H, Chen W, Gu Z, Chen YQ(CBB). Dietary intake of n-3 PUFAs modifies the absorption, distribution and bioavailability of fatty acids in the mouse gastrointestinal tract. Lipids Health Dis. 2017;16(1): 10. PMC5240384.
- 309. Yi H, Forsythe S, He Y, Liu Q, Geng X, Wei S, Li G, Atala A(CRP), Skardal A, Zhang Y. Tissue-Specific Extracellular Matrix Promotes Myogenic Differentiation of Human Muscle Progenitor Cells on Gelatin and Heparin Conjugated Alginate Hydrogels. Acta Biomater. 2017.
- 310. Yusko EC, Bruhn BR, Eggenberger OM, Houghtaling J, Rollings RC, Walsh NC, Nandivada S, Pindrus M, Hall AR(CBB), Sept D, Li J, et al. Real-time shape approximation and fingerprinting of single proteins using a nanopore. Nat Nanotechnol. 2017;12(4): 360-367.
- Zamanian-Daryoush M, Lindner DJ, DiDonato JA, Wagner M, Buffa J, Rayman P, Parks JS(TPR), Westerterp M, Tall AR, Hazen SL. Myeloid-specific genetic ablation of ATP-binding cassette transporter ABCA1 is protective against cancer. Oncotarget. 2017
- Zamanian-Daryoush M, Lindner DJ, DiDonato JA, Wagner M, Buffa J, Rayman P, Parks JS(TPR), Westerterp M, Tall AR, Hazen SL. Myeloid-specific genetic ablation of ATP-binding cassette transporter ABCA1 is protective against cancer. Oncotarget. 2017;8(42): 71965-7198. PMC5641104.
- 313. Zhang D, Zhang Y, Zhang Y, Yi H, Wang Z, Wu R, He D, Wei G, Wei S, Hu Y, Atala A(CRP), et al. Tissue Specific Extracellular Matrix Enhances Skeletal Muscle Precursor Cell Expansion and Differentiation for Potential Application in Cell Therapy. Tissue Eng Part A. 2017. PMC5568009.

- 314. Zhang J, Wang H, Feng WC(CPC). cuBLASTP: Fine-Grained Parallelization of Protein Sequence Search on CPU+GPU. IEEE/ACM Trans Comput Biol Bioinform. 2017;14(4): 830-843.
- Zhang J, Xia JJ, Li J, Zhou X(TPR). Reconstruction-Based Digital Dental Occlusion of the Partially Edentulous Dentition. IEEE J Biomed Health Inform. 2017;21(1): 201-210. PMC5114178.
- Zhang J, Zhou C, Jiang H, Liang L, Shi W, Zhang Q, Sun P(TPR), Xiang R, Wang Y, Yang S. ZEB1 induces ER-alpha promoter hypermethylation and confers antiestrogen resistance in breast cancer. Cell Death Dis. 2017;8(4): e2732. PMC5477580.
- 317. Zhang K, Fu Q, Yoo J, Chen X, Chandra P, Mo X, Song L, Atala A(CRP), Zhao W. 3D bioprinting of urethra with PCL/PLCL blend and dual autologous cells in fibrin hydrogel: An in vitro evaluation of biomimetic mechanical property and cell growth environment. Acta Biomater. 2017;50: 154-164.
- Zhang T, Brinkley TE, Liu K, Feng X, Marsh AP, Kritchevsky S, Zhou X(TPR), Nicklas BJ. Circulating MiRNAs as biomarkers of gait speed responses to aerobic exercise training in obese older adults. Aging (Albany NY). 2017;9(3): 900-913. PMC5391238.
- 319. Zhang X, Cook KL(CBB), Warri A, Cruz IM, Rosim M, Riskin J, Helferich W, Doerge D, Clarke R, Hilakivi-Clarke. Lifetime Genistein Intake Increases the Response of Mammary Tumors to Tamoxifen in Rats. Clin Cancer Res. 2017;23(3): 814-824.
- Zhang X, Li B, Rezaeian AH, Xu X, Chou PC, Jin G, Han F, Pan BS, Wang CY, Zhang A, Lin HK(CBB), et al. H3 ubiquitination by NEDD4 regulates H3 acetylation and tumorigenesis. Nat Commun. 2017;8: 14799. PMC5357315.
- Zhang X, Lin HK(CBB). NBR2-GLUT1 axis regulates cancer cell sensitivity to biguanides. Cell Cycle. 2017;16(3): 249-250. PMC5345201.

- 322. Zhang YS, Aleman J, Shin SR, Kilic T, Kim D, Mousavi Shaegh SA, Massa S, Riahi R, Chae S, Atala A(CRP), Avci H, et al. Multisensor-integrated organs-on-chips platform for automated and continual in situ monitoring of organoid behaviors. Proc Natl Acad Sci U S A. 2017;114(12): E2293-e230. PMC5373350.
- 323. Zheng LS, Yang JP, Cao Y, Peng LX, Sun R, Xie P, Wang MY, Meng DF, Luo DH, Zhang W(TPR), Chen MY, et al. SPINK6 Promotes Metastasis of Nasopharyngeal Carcinoma via Binding and Activation of Epithelial Growth Factor Receptor. Cancer Res. 2017;77(2): 579-589.
- 324. Zheng Y, Fahrenholtz CD, Hackett CL, Ding S, Day CS, Dhall R, Marrs GS, Gross MD, Singh R(CBB), Bierbach U(CBB). Large-Pore Functionalized Mesoporous Silica Nanoparticles as Drug Delivery Vector for a Highly Cytotoxic Hybrid Platinum-Acridine Anticancer Agent. Chemistry. 2017.
- 325. Zhou C, Jiang H, Zhang Z, Zhang G, Wang H, Zhang Q, Sun P(TPR), Xiang R, Yang S. ZEB1 confers stem cell-like properties in breast cancer by targeting neurogenin-3. Oncotarget. 2017;8(33): 54388-5440. PMC5589589.
- Zhou X(TPR), Constantinidis C. Fixation target representation in prefrontal cortex during the antisaccade task. J Neurophysiol. 2017;117(6): 2152-2162. PMC5454469.
- 327. de Lemos JA, Ayers CR, Levine BD, deFilippi CR, Wang TJ, Hundley WG(CPC), Berry JD, Seliger SL, McGuire DK, Ouyang P, Drazner MH, et al. A Multimodality Strategy for Cardiovascular Risk Assessment: Performance in Two Population-Based Cohorts. Circulation. 2017. PMC5486874.





Cancer Registry
Medical Center Boulevard
Winston-Salem, NC 27157
WakeHealth.edu/Comprehensive-Cancer-Center